Knürr Technical Furniture

The Workstation Experts










The workstation experts	e 2
Product portfolio	
Knürr Dacobas®	4
Knürr CiCon®	4
Workstation for	_
Electronics Engineers	4
Knürr Elicon®	4
Monitor Wall	4
Knürr CoolDesk®	5
Knürr ErgoCon®	5
Ergonomic	
Flat Screen Holder	5
Mobile Equipment Carriers	5
Accessories	5
Industry Expertise	
Security Control Technology	6
Automation and	
Industrial Technology	6
Automotive	6
Medical Technology	7
Measurement, Testing	_
and Lab Technology	7
Banking and Insurance	7
Media Technology/Broadcasting	8
Power Supply	8
Logistics Traffic Control Technology	8
Traine Control Technology	9
Mobile Equipment Carrie	ers
Modular Standard Solutions	10
Customized Solutions	11
Ergonomics	12
Room Planning	13
Project Management	15
Design	16
Production and Logistics	17
More Comprehensive	
Benefits	18
Exemplary Results	19









Knürr Technical Furniture

The Workstation Experts

Our customers set the requirements – we respond with quality, flexibility, speed and perfected service.

Around the entire globe we are recognized as a particularly reliable partner for technical workstation systems, control consoles and operations control centers in traffic control technology, police, fire and ambulance services, industrial applications, the automotive industry, medical technology, electronics, media technology, power supply, logistics and banking/insurance.

Knürr Technical Furniture product philosophy:

- Investment-protected with long lifespan and flexible upgrading
- Reliable due to selected materials
- Ergonomic perfection by incorporating occupational health expertise into the individual planning, design and implementation
- Individual by analyzing process flows and environmental conditions

Workstation systems require uniform spatial concepts – complex technological integration with the highest functionality available!

Mobile equipment carriers from Knürr are one of the factors that create efficiency and autonomy in the laboratory, OP area, office and in the workshop.

Global presence, an innovative and aesthetic design, a mature range of standard products and our recognized high standard of production expertise make us stand out clearly from the crowd.





Knürr Technical Furniture

Product Portfolio

Knürr Dacobas®

Modular workstation systems for:

- Technological and office use
- Monitoring and control centers
- Control and measuring stations
- Security and rescue centers



Knürr CiCon®

Circular consoles for:

- Control rooms
- · Monitoring centers



Workstation for Electronics Engineers

- Training and instruction workstations
- Assembly workstations
- Development workstations
- Service workstations



Knürr Elicon®

Modular workstation systems for:

- Technological and office use
- Monitoring and control centers
- Open control and measuring stations



Modular LCD Monitor Wall

Modular LCD monitor wall for:

- Measurement consoles and control rooms
- Emergency operations centers



Knürr ErgoCon®

Height-adjustable consoles for:

- Operations control centers
- Emergency operations centers



Knürr CoolDesk®

Comfort workstation solution with water-cooling for:

• Banks, insurance companies and process-controlled industrial applications



Ergonomic Flat Screen Holders

For universal use for 17" to 65" monitors



Mobile Workstations

- Automotive Industry
- Medical technology
- Industry and research
- Production and assembly



Accessories

- Cabinets
- Chairs
- Lights
- System accessories
- Power supply
- 19" accessories
- ESD accessories



Safety and Security Technology

Knürr is a specialist in taking care of the requirements of authorities and organizations with security tasks

- Operations control centers at police and fire stations, rescue services, customs, army, control and command centers in disaster management
- Industrial front desk systems and control centers of private security companies



Industry Expertise

Automation and industrial technology

Knürr Technical Furniture has been active in the furniture for process automation business for more than 20 years.

Knürr plans, develops and produces process control furniture for international customers.

Industry Expertise

Automotive

Mobile equipment trolleys and consoles for:

- Production control stations
- Engine and chassis dynamometers
- Test and assembly workstations
- Training and instruction workstations
- Development workstations





Medical technology

New workstation concepts, services and support services are increasingly being determined according to the principle of "flexibility through mobility of tools and instruments in use". This is no where clearer than in diagnostics and therapy in the medical world.


Industry Expertise

Measurement, testing and lab technology

- Test and service workstations
- Assembly and production workstations
- Training and instruction workstations
- Development workstations



Industry Expertise



Banking and insurance

 Broker workstations
 The comfort workstation solution for banking and insurance operations.



Media technology/ broadcasting

We offer diverse console and video solutions for broadcasting, TV, media and conference technology.

- Consoles and monitor walls for conference areas, security centers and facility management
- Editing, reproduction and direction workstations

Industry Expertise

Energy provider

Innovative technologies require professional resource management and a smooth process flow. To control all this we offer consoles for:

 Control and monitoring stations in power supply centers and power plants



Industry Expertise



Logistics

We provide you with high-grade system solutions for logistical and industrial applications robust, flexible, good to look at, ergonomic

- Mobile workstations for production order
- Workstations for mobile data recording, printing work, online processing

Traffic control technology

Aviation

Knürr's planning and engineering specialists are renowned experts when it comes to providing airport and traffic consoles for environments with demanding safety requirements.



Shipping

Tailor-made console solutions for traffic control centers, lock control and cargo management.



Rail

Consoles for operations centers and control rooms for rail traffic.



Road

Technical workstation systems for municipal and cross-regional traffic control consoles.



Some of our satisfied customers from these industries:

AREVA • Airbus Industries • GE Medical • Volkswagen • Police Paris • Qatar Airways • Deutsche Bahn • Siemens AG • Ericsson • BMW • LAX Los Angeles • Aesculap • Eurocopter • Daimler • Volvo • Air France • EADS • Yokogawa • Alcatel • Thales • Rohde & Schwarz • MUC Munich • DLR • BASF • Audi • Bayer • ABB • NASA • Gaz de France • Porsche • Zürich Airport • Daimler • Berlin Airport • Polizei Hamburg • Lufthansa • Deutscher Wetterdienst • DFS Deutsche Flugsicherung • Deutsche Bank You will find further references and photos at: www.technical-furniture.com

Mobility in practice

Modular standard solutions

Whether it be in the workshop area, electronics lab, the office or in medical technology – our comprehensive standard range provides diverse solutions for the safe and secure mobility of valuable equipment.

The modular construction enables multifaceted trolley configurations, immediately or at any time later on. For demanding anti-static environments Knürr provides various trolley systems – ranging from robust transport trolleys through to the fully equipped measurements and diagnostics trolley.



Ergonomic details also simplify daily tasks in a wide range of environments.

An extensive range of accessories supplements Knürr's mobile equipment carriers as requested by the customer: Flatscreen holders, ESD-castors, isolating transformers and leakage detectors, cable routing elements and all kinds of accessories for the medical sector.





Mobility in practice

Customized solutions

Based on our standard modules the options for unique originals are practically unlimited.

Challenge us with your requests! Ask us for your original and stand out on the market with your equipment trolley with customized design – harmonized with your company's image and design (CI/CD).

Our competent **design and technology** team is only too happy to optimally and specifically satisfy customer-specific requirements – and in the respective batch sizes.

"Utilize our long-standing years of **experience**, with which we ergonomically, technically and optically blend our mature and flexibly adjustable product platforms and components into your **individual solution**."







Workstations - holistic planning

Ergonomics

Ergonomics is the science of designing the job, equipment, and workplace to fit the worker.

The work that is done at a workstation is allimportant here:

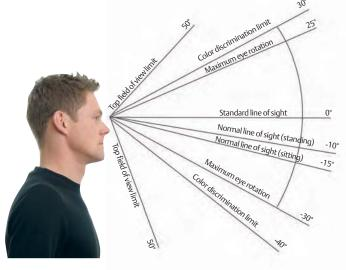
- Monitoring work at a control station
- Telephone and reading work
- Everyday screen work
- Written work
- Testing, etc.

The following factors must, however, be harmonized with one another with the work at the monitor workstation in order to increase efficiency and minimize the amount of sick days:

- 1. Desk setup
- 2. Space requirement and room layout
- 3. Lighting
- 4. Acoustics
- 5. Room climate
- 6. Aesthetics and well-being at the workstation

These factors are handled differently by legislators, standardization institutes and insurance carriers. While the legislators (occupational health and safety laws, health and safety at work act, EU directives, monitor workstation legislation, etc.) determine the rules and regulations, the standardization institutes project the "current state of technology".

Insurance carriers, such as the respective employer's liability insurance associations, for example, provide "validated ergonomic findings". §4 of the Labor Protection Act provides standardization institutes and



DIN, ISO and EN standards and employer's liability insurance association regulations with the required legal character.

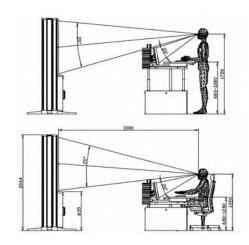
Whether it be new developments or customized products, Knürr complies in its design and development work with these generally applicable ergonomic rules.

Workstations - holistic planning

Room planning

1. Desk setup

- Anthropometry
- Worktops and work levels
- Leg space, legroom depth, legroom height
- Viewing distance to monitors
- Monitor tilt angle
- Monitor viewing angle, etc.



2. Space requirement and room layout

2.1 Basic concept

- Recording the current situation
- User consultation
- Conceptual planning
- Layout planning

2.3 Execution planning

- Detailed design for control rooms, consoles, operational equipment and installations
- Thermal management

2.2 Basic design

- Layout design
- Light design
- Ergonomic design
- Acoustics
- Colors and color combinations

2.4 Construction & production

- Construction of the designed equipment/installations
- Installation work
- Internal configurations



Workstations - holistic planning

Room planning

3. Lighting

- Knürr provides an optimum combination of evenly distributed indirect room lighting, plus individual workstation lamps.
- Avoid direct glare and reflected glare.



4. Acoustics

- The noise level for office and control rooms recommended by experts is 35-40 dB (A) and 55 dB (A) should not be exceeded
- Knürr specifically prevents sound-carrying with the correct use of materials and preventive room planning. This includes wrapping disturbing sound sources or increasing sound-absorbing surfaces by applying the appropriate materials to floors, ceilings, walls, window fronts, cabinet panels and partition panels, etc.

5. Room climate

On request our climate engineers and workstation experts run tests to ensure that the requirements and standards for room temperature, air humidity and airflow speed are all complied with.

6. Aesthetics and well-being at the workstation

Numerous individual and subjective factors have an effect here – and these should be determined together with the employee.



For detailed and individual advice, simply use our Knürr ErgoScan® Service Pakkage and call us at +49(0) 8723 28 111.

From the very beginning:

Project Management

Take advantage of our expert know-how, which we have been gathering for decades in numerous customer projects in various industries.

The **project manager** is your direct contact partner. They are the interface between you and the project, and they are responsible for the project planning in accordance with your individual requirements profile. Depending on the complexity of the task at hand, they put together a **professional team** of specialists from the most diverse disciplines.

Numerous factors are considered – from the creation of a list of functional specifications, budgeting and scheduling, through to special design specifications and technical integration, right on through to compliance with standards and quidelines and detailed project documentation.

During the **product design** phase, industrial designers and technicians work closely together to harmonize form and function. You check the result and can add your suggestions at any time with the aid of 3D CAD models.

The **prototyping** is also performed by experts that integrate your wishes, requests and suggestions into a first specific product.

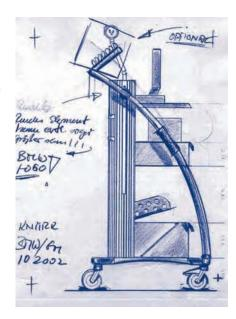


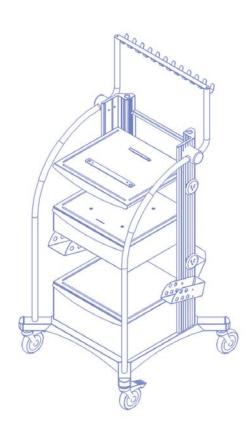
Design and Function

Design

Using the most modern CAD applications, we design your products, which set new standards in terms of technology and aesthetics. On the basis of the project-planned details, 3D views, design studies and volume models emerge, which represent the most realistic state of development progress and enable modifications in line with your wishes at absolutely any time.

Your company-own corporate design is also integrated with our proposals for materials and colors. Ultimately we ensure a smooth technical and technological integration while complying with UL, CSA, VDE or TÜV/GS standards. Only when these stages have been fully completed, can the first prototype be produced.







Exemplary results

Production and logistics

After the customer has approved the production release our elaborate **logistics concepts** go into operation. Customized planning is integrated into our **supply chain management** and seamlessly implemented.

We produce application-specific equipment trolleys in ultra-modern **industrial production processes**.

In the production phase, our employees – supported by our integrated **quality assurance procedures** – guarantee the best product available with their long-standing years of experience in production, packaging and shipping.

This also includes in-depth **packaging expertise**, equipped for global shipping and the most difficult environmental conditions.







Integrated solutions

More comprehensive benefits

Knürr products are put through multi-level quality assurance procedures in accordance with international standards. In addition, all necessary mechanical and electronic tests are carried out in both internal and independent laboratories.

GS certificates and compliance with the European Machine Directive provide you with the security that Knürr products are not only absolutely safe and long-life – they also comply with all standards and directives.

- Various tests on request: Earthquake test, advance tests, vibration test, stress test, environmental audit, VDE/GS, EMC test, etc.
- Industrial production ensures a guaranteed future and investment protection
- Detailed project documentation
- Compilation of assembly instructions



• At the same time we also provide you with the benefit of a flexible and highly specialized organisation unit











ISO 9001

Selection of reference customers

More comprehensive benefits













Emerson Network Power is the global technology leader in numerous areas, and a recognized expert in helping to secure business-critical processes, and therefore contributes to "business-critical continuity." A whole range of the most varied applications, including the tried and tested Knürr rack system solutions and the accompanying thermal management, ensures the required network stability with maximum technological adaptability at the same time.

Knürr system solutions in the world of information and network technology are part of an adaptive architecture from Emerson Network Power, which flexibly adapts to changes concerning security, high-density and all associated capacities. Companies are provided sustainable and longterm benefits from the high IT availability, operative flexibility and impressive reduction in investment and operating costs.

The Knürr Technical Furniture business unit develops, produces and distributes technical workstation systems for control consoles, operation control centers and electronics labs, as well as mobile equipment carriers for the automotive and medical technology industries.

Knürr AG is recognized around the world as one of the leading developers, manufacturers and distributors of rack and enclosure platforms in the indoor and outdoor area, including all relevant active/passive components in 19" construction and the technologies associated with it. Knürr is part of Emerson Network Power.

Knürr is certified in accordance with EN ISO 9001 and EN ISO 14001, and its quality management continuously guarantees the highest standards in all areas of the company.

Knürr AG Global Headquarters

Mariakirchener Straße 38 94424 Arnstorf • Germany Tel. +49 (0) 87 23 / 27 - 0 Fax +49 (0) 87 23 / 27 - 154 info@knuerr.com

Knürr Technical Furniture GmbH **Business Unit**

Hauptstraße 35 Fax +49 (0) 87 23 / 28 - 138

Local contacts, please visit: www.technical-furniture.com

©2009 Knürr AG. All rights reserved throughout the world. Specifications subject to change without notice. All names referred to are trademarks or registered trademarks of their respective owners. ® Knürr and the Knürr logo are registered trademarks

Emerson Network Power

The global leader in enabling business-critical continuity

DC Power Systems

Outside Plant

AC Power Systems Embedded Power Power Switching & Controls Site Monitoring Integrated Cabinet Solutions Precision Cooling

Surge & Signal Protection


EmersonNetworkPower.com

Rack & Enclosure Systems

Knürr logo, Emerson Network Power and the Emerson Network Power logo are trademarks and service marks of Emerson Electric Co. ©2008 Emerson Electric Co.

Services

------Knürr Dacobas® Control Room Solution Ergonomic, modular, future-proof









Knürr Dacobas®

Applications

Capabilities 2

Knürr Dacobas® Control Consoles

Strong points	5
Control Desks	6
Side Panels	10
Corners	11
19" Pedestal	12
19" Frame	13
Cabling system	14
Functional Rails	15
Perforated Rear Panel	16

Knürr Dacobas® Consoles

Circular Console	17
Operator Console	19
Height-Adjustable	
Control Console	20

Knürr Dacobas® Desk and workbench systems

Strong points	23
Desk	24
ESD Workstations	25
Desk	26
Combi, add-on desks	30
Mobile PC Workstation	37
Corners	38
Covers, base set	41
Computer Mounting Bracket	41
PC Pedestal	41
Storage Levels	42
Drawer Unit	43
19" Superstructure	45
Mini Distributor	45

Knürr Dacobas® 19" Racks and Accessories


Strong points 47

Knürr Dacobas®-Consoles

Applications and Capabilities

Our ergonomically refined control consoles are used the world over and perform with excellent results in traffic control and airport operations and control centres. The demanding 24-hour operation in such environments is, of course, every bit as demanding on the operators and the technology in use.

The ergonomic workstation is important for the operator, just as the functionality of simple and rapid access is, so that the necessary components for the operation can be exchanged within minutes. This is where Knürr Dacobas® shows its strong points. - A transparent modular structure for creating the efficient interface between the control systems and the people that operate them. A flexible linking of the modules consequently enables the creation of the most diverse workstation environments.



DAC20181



DAC20116

Control and measurement consoles in the process industry are closely linked to the production process, and are therefore often exposed to quite severe conditions. Ergonomics are once again the center of focus in this area, but different technologies are utilized in each production process, and these require a high standard of flexibility with technical integration. This is where Knürr Dacobas® can fully implement the strengths that it has continually further developed over several decades.



KON20050

Knürr Dacobas®

Control Consoles

A special product area of the Knürr Dacobas® range is dedicated to the technical features of control consoles. This standard range allows most requirements to be covered, especially for RfPs – cost-effective, efficient and with short delivery times.

Technical pedestals, lowered monitors, 19" integration, cabling systems, console superstructures and flat screen holders generate an all-inclusive range that covers practically every requirement.

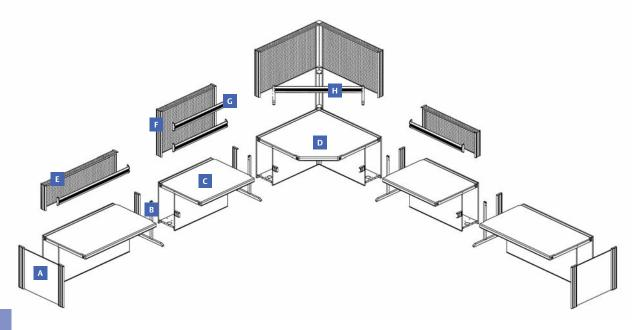
Any gaps that might still exist between the standard offer and your request are taken care of with modifications to the standard and special constructions carried out by our Customer Engineering.

Space management made easy!

Four basic modules enable room layouts for the most diverse applications:

- Knürr Dacobas® Closing Side Panel
- **B** Knürr Dacobas® Link-Up Side Panel
- Knürr Dacobas® Worktop
- Knürr Dacobas® Corner

- Knürr Dacobas® Perforated Rear Panel H450 mm
- Knürr Dacobas® Perforated Rear Panel H830 mm
- Knürr Dacobas® Functional Rail
- H Knürr Dacobas® Functional Rail Corner





1 KON20034



2 KON20035



4 DAC00387



6 KON20040



8 KON20042



3 KON00099



5 KON20038 / KON20039



7 KON20041



9 KON20043

Knürr Dacobas® Control Consoles Strong points

Ergonomics

Full front cover provides modesty screen for the leg area. The ergonomic leg space enables free movement of the chair in the link-up area.

Spacious desk depth of 1000 mm for setting up 21" monitors.

Cable routing

For cabling and installation of equipment, front and rear covers completely removed.

- 3 Simple and dust protected cable entry from above in the cable duct. Brush strip across the entire desk width.
- 4 Additional work and storage surfaces are created with desktop superstructures. A simple plug/screw connection enables vertical link-up for workstation superstructures, e.g. a second working level, lighting fixtures or rear panel.

Cable management

Separate horizontal and vertical cable routing in cable basket trays and cable routing rings. Easy cabling also via corner components.

- The technical pedestal with a depth of 350 mm provides the option of integrating computers, mounting panels and 19" components.
- 7 Cable duct bottom opening of the double base in the technical pedestal or through the brush strip in the 19" pedestal. Optional ventilation in the covers.

19" Pedestal

Small smaract cabinet² with glass door and 19" extrusions for in-stalling 19" components. Adapter for installing a lockable drawer, can also be mounted later on.

Drawer unit

Mobile drawer unit, 1/3x3 OU or 1/3/6 OU, can be positioned anywhere.



Knürr Dacobas® Control Desk Level working surface, one-piece front and rear covers

- Working level with full-cover worktop
- Control desk frame with integrated front and rear panel mounting
- Technical pedestal accessible from front and rear, clear depth - 350 mm
- Cable routing possible from above in the cable duct across the entire desk width
- Dust protection in the cable routing area with brush strip
- The technical pedestal is open on the side with link-up for horizontal cabling
- Full front and rear cover can be removed from the technical pedestal
- Technical bottom cover with cable entry, diameter 80 mm
- Technical bottom cover prepared for 19" frame mounting
- Prepared for socket strip

Load rating

- 1500 N (static surface load)

Standards

- DIN 68761 for worktop
- EN 438 HGS class for high pressure plastic laminate

Material / Finish

- Worktop: three layer particle board, FP/Y E1 version, fire protection class B2
- Worktop coating: high pressure plastic laminate
- Desk frame: sheet steel, zinc passivated
- Front and rear covers: three layer particle board, FP/Y E1 version, directly coated, fire protection class B2
- Technical bottom cover, powder-coated texture

Colour

- Worktop, front and rear covers: light-grey • Technical bottom cover,
- RAL 9011 graphite black

Supply schedule

- 1 Worktop with brush strip 1 Desk frame
- 1 Front cover
- 1 Rear cover
- 1 Mounting instructions Mounting material

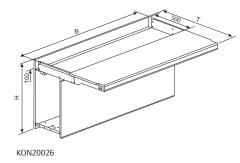
How supplied

Pre-assembled in modules

Note

- Please order socket strips separately
- The "push-lock" of the front and rear covers can be exchanged with a lock on request

W	Н	D	Order no.	UP
630	750	1000	01.315.010.1	1 unit
830	750	1000	01.315.011.1	1 unit
1030	750	1000	01.315.012.1	1 unit
1230	750	1000	01.315.013.1	1 unit
1430	750	1000	01.315.014.1	1 unit
1630	750	1000	01.315.015.1	1 unit
1830	750	1000	01.315.016.1	1 unit
2030	750	1000	01.315.017.1	1 unit



Knürr Dacobas® Control Desk Lowered monitor surface, one-piece front and rear covers

- Working level with worktop and lowered monitor level
- Control desk frame with integrated front and rear panel mounting
- Lowered monitor level with cable entry for mouse and keyboard
- Cable routing possible from above in the cable duct across the entire desk width
- Dust protection in the cable routing area with brush strip
- Technical pedestal accessible from front and rear, clear depth -350 mm
- The technical pedestal is open on the side with link-up for horizontal cabling
- Full front and rear cover can be removed from the technical pedestal
- Technical bottom cover with cable entry, diameter 80 mm
- Technical bottom cover prepared for 19" frame mounting
- Prepared for socket strip

Load rating

- Worktop, 1500 N (static surface load)
- Monitor trough, 750 N (static surface load)

Standards

- DIN 68761 for worktop
- EN 438 HGS class for high pressure plastic laminate Material / Finish

- Worktop: three layer particle board, FP/Y E1 version, fire protection class B2
- Worktop coating: high pressure plastic laminate
- Desk frame: sheet steel, zinc passivated
- Monitor trough, sheet steel, powdercoated texture
- Front and rear covers: three layer particle board, FP/Y E1 version, directly coated, fire protection class B2
- ·Technical bottom cover, powder-coated texture

Colour

- Worktop, front and rear covers: light-grey
- Monitor trough, RAL 7035 light-grey
- Technical bottom cover, RAL 9011 graphite black

Supply schedule

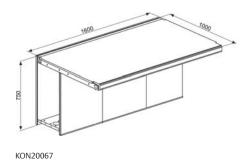
- 1 Worktop
- 1 Monitor trough with brush strip
- 1 Desk frame
- 1 Front cover
- 1 Rear cover
- 1 Mounting instructions
- Mounting material

How supplied

Pre-assembled in modules

- Please order socket strips separately The "push-lock" of the front and rear covers can be exchanged with a lock on request

W H	D	Order no.	UP
630 75	0 1000	01.315.020.1	1 unit
830 75	0 1000	01.315.021.1	1 unit
1030 75	1000	01.315.022.1	1 unit
1230 75	0 1000	01.315.023.1	1 unit
1430 75	1000	01.315.024.1	1 unit
1630 75	0 1000	01.315.025.1	1 unit
1830 75	1000	01.315.026.1	1 unit
2030 75	0 1000	01.315.027.1	1 unit



Knürr Dacobas® Control Desk Level working surface, several-piece front and rear covers

- Working level with full-cover worktop
- Control desk frame with integrated front and rear panel mounting
- Technical pedestal accessible from front and rear, clear depth -350 mm
- Cable routing possible from above in the cable duct across the entire desk width
- Dust protection in the cable routing area with brush strip
- The technical pedestal is open on the side with link-up for horizontal cabling
- Several-piece front and rear cover can be removed from the technical pedestal
- Technical bottom cover with cable entry, diameter 80 mm
- Technical bottom cover prepared for 19" frame mounting
- Prepared for socket strip

Load rating

- 1500 N (static surface load)

Standards

- DIN 68761 for worktop
- EN 438 HGS class for high pressure plastic laminate

Material / Finish

- Worktop: three layer particle board, FP/Y E1 version, fire protection class B2
- Worktop coating: high pressure plastic laminate
- Desk frame: sheet steel, zinc passivated
- Front and rear covers: three layer particle board, FP/Y E1 version, directly coated, fire protection class B2
- Technical bottom cover, powder-coated texture

Colour

- Worktop, front and rear covers: light-grey
- Technical bottom cover, RAL 9011 graphite black

Supply schedule

1 Worktop with brush strip 1 Desk frame

Several-piece front cover Several-piece rear cover

1 Mounting instructions Mounting material

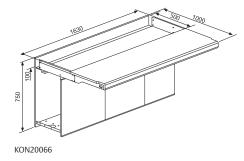
How supplied

Pre-assembled in modules

Note

- Please order socket strips separately
- The "push-lock" of the front and rear covers can be exchanged with a lock on request

W	Н	D	Front cover in sections	Rear cover in sections	Order no.	UP
830	750	1000	2	1	01.315.031.1	1 unit
1030	750	1000	2	2	01.315.032.1	1 unit
1230	750	1000	2	2	01.315.033.1	1 unit
1430	750	1000	3	3	01.315.034.1	1 unit
1630	750	1000	3	3	01.315.035.1	1 unit
1830	750	1000	3	3	01.315.036.1	1 unit
2030	750	1000	3	3	01.315.037.1	1 unit



Knürr Dacobas® Control Desk Lowered monitor surface, several-piece front and rear covers

- Working level with worktop and lowered monitor level
- Control desk frame with integrated front and rear panel mounting
- Lowered monitor level with cable entry for mouse and keyboard
- Cable routing possible from above in the cable duct across the entire desk width
- Dust protection in the cable routing area with brush strip
- Technical pedestal accessible from front and rear, clear depth -350 mm
- The technical pedestal is open on the side with link-up for horizontal cabling
- Several-piece front and rear cover can be removed from the technical pedestal
- Technical bottom cover with cable entry, diameter 80 mm
- Technical bottom cover prepared for 19" frame mounting
- Prepared for socket strip

Load rating

- 1500 N (static surface load)
- 750 N (static surface load) for monitor level

Standards

- DIN 68761 for worktop
- EN 438 HGS class for high pressure plastic laminate

Material / Finish

- Worktop: three layer particle board, FP/Y E1 version, fire protection class B2
- Worktop coating: high pressure plastic laminate
- Desk frame: sheet steel, zinc passivated
- Monitor trough, sheet steel, powdercoated texture
- Front and rear covers: three layer particle board, FP/Y E1 version, directly coated, fire protection class B2
- Technical bottom cover, powder-coated texture

Colour

- Worktop, front and rear covers: light-grey
- Monitor trough, RAL 7035 light-grey
- Technical bottom cover, RAL 9011 graphite black

Supply schedule

1 Worktop

1 Monitor trough with brush strip

1 Desk frame

Several-piece front cover

Several-piece rear cover

1 Mounting instructions Mounting material

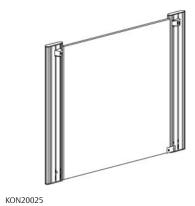
How supplied

Pre-assembled in modules

Note

- Please order socket strips separately
- The "push-lock" of the front and rear covers can be exchanged with a lock on request

W	Н	D	Front cover in sections	Rear cover in sections	Order no.	UP
830	750	1000	2	1	01.315.041.1	1 unit
1030	750	1000	2	2	01.315.042.1	1 unit
1230	750	1000	2	2	01.315.043.1	1 unit
1430	750	1000	3	3	01.315.044.1	1 unit
1630	750	1000	3	3	01.315.045.1	1 unit
1830	750	1000	3	3	01.315.046.1	1 unit
2030	750	1000	3	3	01.315.047.1	1 unit



Knürr Dacobas® Control Desk End Side Panel

- Side panel for closing off control console desks, straight and lowered.

Material / Finish

- Desk leg, extruded aluminium, powder-coated texture
- Side panel, three layer particle board, FP/Y E1 version, directly coated, fire protection
- Retaining plate, sheet steel, powder-coated texture

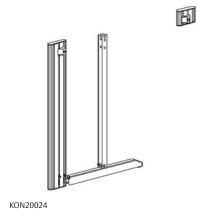
- Desk leg and retaining plate: RAL 5008 grey blue - Side panel: light-grey

Supply schedule

- 2 Desk legs with cover components
- 1 Side panel
- 1 Side panel retaining plate

How supplied Pre-assembled

W	Н	D	Order no.	UP
	750	1000	01.315.000.1	1 unit



Knürr Dacobas® Control Desk Link-Up Side Panel

- Link-up side panel for closing off control console desks, straight and lowered.

- Material / Finish
 Desk leg, extruded aluminium, powder-coated texture
- Foot stabilizer and support extrusion, powder-coated texture

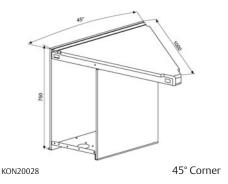
Colour

- Desk leg and foot stabilizer: RAL 5008 grey blue
- Support extrusion, RAL 7035 light-grey

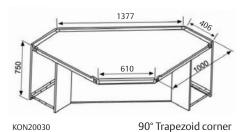
Supply schedule

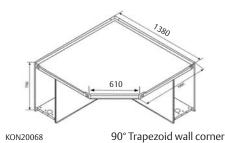
- 1 Desk leg and link-up extrusion
- 1 Foot stabilizer
- 1 Support extrusion Mounting material
- How supplied Pre-assembled

W	Н	D	Order no.	UP
	750	1000	01.315.001.1	1 unit



90° Wall corner KON20029





Knürr Dacobas® Control Consoles Control console corner

- Level corner panel
- Corner frame with integrated front and rear panel mounting
- Technical pedestal accessible from front and rear, clear depth -350 mm
- Extensive cable routing possible from above in the cable duct
- Dust protection in the cable routing area with brush strip
- The pedestal is open on the side with link-up for horizontal cabling
- Full front and rear cover can be removed from the pedestal
- Bottom cover with cable entry, diameter 80 mm
- Technical bottom cover prepared for 19" frame mounting
- Prepared for socket strip

Load rating

- 750 N (static surface load)

Standards

- DIN 68761 for corner panel
- EN 438 HGS class for high pressure plastic laminate

Material / Finish

- Corner panel: three layer particle board, FP/Y E1 version, fire protection class B2
- Corner panel coating: with high pres-sure plastic laminate
- Corner frame: sheet steel, zinc passivated, powder-coated
- Front and rear covers: three layer particle board, FP/Y E1 version, directly coated, fire protection class B2
- Bottom cover, powder-coated texture

Colour

- Worktop, front and rear covers: light-grey
- Corner frame and technical bottom cover: RAL 9011, graphite black

Supply schedule, 45° corner

- 1 Corner panel with brush strip
- 1 Corner frame
- 1 Front cover 1 Rear cover
- Bottom cover
- 1 Mounting instructions
- Mounting material

Supply schedule, 90° wall corner

- 1 Corner panel with brush strip
- 1 Corner frame
- 2 Front covers
- 2 Rear covers
- 1 Support extrusion
- 2 Bottom covers
- 1 Mounting instructions Mounting material

Supply schedule, 90º trapezoid corner

- 1 Corner panel with brush strip
- 1 Corner frame
- 1 Front cover, removable
- 2 Front covers, fixed
- 1 Rear cover, removable
- 2 Rear covers, fixed
- Bottom cover
- 1 Mounting instructions Mounting material

Supply schedule,90° trapezoid wall corner

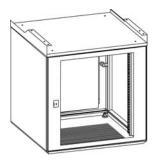
- 1 Corner panel with brush strip
- 1 Corner frame
- 2 Front covers
- 2 Rear covers
- 2 Bottom covers
- 1 Mounting instructions
- Mounting material

How supplied

Pre-assembled in modules

- Please order socket strips separately
- The "push-lock" of the front and rear covers can be exchanged with a lock on request

D	Model	Order no.	UP
1000	45º Corner	01.315.005.1	1 unit
1000	90º Wall corner	01.315.007.1	1 unit
1000	90º Trapezoid corner	01.315.002.1	1 unit
1000	90º Trapezoid wall corner	01.315.003.1	1 unit



KON20031

Knürr Dacobas® 19" Pedestal, Smaract 12 HU, with glass doors and open shelf

- 19" Pedestal, installation height, 12 HU
- With glass doors at the front
- 19" T-slot extrusion for variable mounting of installation components
- Cable routing at the rear with brush strip for cable port in the technical pedestal
- Open shelf, top, prepared for mounting drawer
- For components in accordance with IEC 297-3
- Removable covers

Material

- Extruded aluminium
- Corner connector, die-cast aluminium
- Covers and open shelf, sheet steel, powder-coated texture
- Front doors, sheet steel with single safety glass panel, opening angle, more than 180°
- Rear doors, sheet steel with brush strip

Load rating

- 750 N (static surface load)

Model IP 20

Space solution

- 82% of the basic surface can be used as space for installation and cable routing

Finish

- Basic rack, polished
- Covers, open shelf, front and rear doors, RAL 7035 light-grey

Supply schedule

- 1 Basic rack
- 2 Side panels, closed, both sides, hinged
- 1 Open shelf, above
- 1 Glass front door
- 1 Rear door with cable port as brush strip, lockable
- 2 19" Aluminium vertical extrusions, at the front, with T-slot
- 1 Earthing set
- 4 Levelling feet
- Mounting material

How supplied

Fully assembled

Tests

- Safety in accordance with EN 50298 and EN 60950
- Protective conductor/earth in accordance with DIN VDE 0701-1
- IP test in accordance with DIN EN 60529

W	Н	D	HU	Model	Order no.	UP
600	612	600	12	19" T-slot extrusion	01.315.004.1	1 unit



KON20046

Knürr Dacobas® Drawer For open shelf

- Drawer for open shelf above 19" Smaract pedestal
- Easy pull-out drawer
- Simple and quick mounting
- For storing equipment

Load rating

- 150 N (static surface load)

Material / Finish

- Drawer and front trims, sheet steel, powder-coated texture
- Telescopic slides, sendzimir zinc-coated

Colour

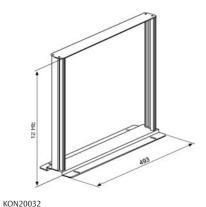
Main unit and front trim: RAL 7035 light-grey

Supply schedule

19" Drawer with lock, including key 1 Pair of telescopic slides Mounting material

How supplied Flat-packed kit

W	н	D	Model C	Order no.	UP
578		550	O	1.315.061.1	1 unit



Knürr Dacobas® 19" Frame Knürr Dacobas® control desks

- 19" Rack for mounting 19" components and
- mounting panels

 Mounting on the technical pedestal of the control desks and corners
- Equipment can be set at any level on the 19" extrusion with spring nuts

Material / Finish

- 19" Adapter panel and rack cover, sheet steel, powder-coated texture, RAL 9011 graphite black
 - 19" Extrusions, extruded aluminium,
- polished

Supply schedule

- 1 Adapter panel
- 1 Rack cover
- 2 19" Extrusions 4 Threaded inserts
- **How supplied** Flat-packed kit

W	Н	D	HU	Model Order no.	UP
493			12	01.315.060.9	1 unit
493			8	01.315.059.9	1 unit



KON20038



KON20039

Knürr Dacobas® Cabling System Level, lowered and control console corners

- Cabling system suitable for technical pedestal with level and lowered control desks and control console corners
- Separate cable routing for data and network
- Horizontal and vertical cable management
- Cable routing rings in open version, no threading

Material / Finish

- Cable basket tray, steel, hot dip zinc-plated in accordance with DIN EN ISO 1461 - Adapter, sheet steel, powder-coated
- texture, RAL 9011 graphite grey
- Cable routing rings, plastic, grey

Supply schedule Control desks

- 2 Basket trays, suitable for desk widths
- 2 Adapters for basket tray mounting 4 Cable routing rings

45º Corner

2 Basket trays

Mounting material

2 Adapters for basket tray mounting

5 Cable routing rings Mounting material

90º Wall corner

- 2 Basket trays, long
- 2 Basket trays, short
- 2 Adapters for basket tray mounting
- 2 Hanging brackets for basket tray
- 5 Cable routing rings Mounting material

90º Trapezoid corner

- 2 Basket trays, long
- 4 Basket trays, short
- 2 Adapters for basket tray mounting
- 4 Hanging brackets for basket tray
- 5 Cable routing rings
- Mounting material

90º Trapezoid wall corner 2 Basket trays, long

- 2 Basket trays, short
- 2 Adapters for basket tray mounting
- 2 Hanging brackets for basket tray
- 5 Cable routing rings Mounting material

How supplied

Flat-packed kit

Width/Model	Order no.	UP
630	01.315.080.9	1 unit
830	01.315.081.9	1 unit
1030	01.315.082.9	1 unit
1230	01.315.083.9	1 unit
1430	01.315.084.9	1 unit
1630	01.315.085.9	1 unit
1830	01.315.086.9	1 unit
2030	01.315.087.9	1 unit
45° Corner	01.315.093.9	1 unit
90° Wall corner	01.315.092.9	1 unit
90º Trapezoid corner	01.315.091.9	1 unit
90º Trapezoid wall corner	01.315.090.9	1 unit



DAC20118

Knürr Dacobas® Functional Rail

- For hanging on organisational accessories and flat screen holders
- Suitable for Knürr Dacobas® product line

Material / Finish

 Extruded aluminium extrusion, antistatic powder-coated, smooth, RAL 9006, white aluminium

Supply schedule

1 Functional rail
Product-specific mounting material


How supplied Flat-packed kit

Note

Type 2 is required for mounting flat screen holders!

Type 1 = Single functional rail Type 2 = Double functional rail

W	Н	D	Туре	Model Order no.	UP
630			2	01.315.170	.9 1 unit
830			2	01.315.171	.9 1 unit
1030			2	01.315.172	.9 1 unit
1230			2	01.315.173	.9 1 unit
1430			2	01.315.174	.9 1 unit
1630			2	01.315.175	.9 1 unit
1830			2	01.315.176	.9 1 unit
2030			2	01.315.177	.9 1 unit
570			1	01.316.200	.9 1 unit
630			1	01.315.070	.9 1 unit
800			1	01.316.203	.9 1 unit
830			1	01.315.071	.9 1 unit
1030			1	01.315.072	.9 1 unit
1140			1	01.316.201	.9 1 unit
1200			1	01.316.204	.9 1 unit
1230			1	01.315.073	.9 1 unit
1430			1	01.315.074	.9 1 unit
1600			1	01.316.205	.9 1 unit
1630			1	01.315.075	.9 1 unit
1710			1	01.316.202	.9 1 unit
1830			1	01.315.076	.9 1 unit
2030			1	01.315.077	.9 1 unit



DAC20028

Knürr Dacobas® Functional Rail For control console corners

- Suitable for Knürr Dacobas® product line control console corners

Material / Finish

 Extruded aluminium extrusion, antistatic powder-coated, smooth, RAL 9006, white aluminium

Supply schedule

2 Functional rails 1 Tube frame set Mounting material

How supplied
Flat-packed kit

Note

Two identical functional rails are required for mounting flat screen adapters

W	Н	D	Model Order no.	UP
			45° Corner 01.315.098.9	1 unit
			90° Wall corner 01.315.097.9	1 unit
			90° Trapezoid corner 01.315.096.9	1 unit
			90° Trapezoid wall corner 01.315.095.9	1 unit



DAC20182

Knürr Dacobas® Rear Panel Level, lowered and control console corners

- Perforated rear panel suitable for control desks and control console corners
- Privacy screen for monitors and monitor cables
- Retaining extrusions are set up and connected on existing control console

- Material / Finish Perforated rear panel, sheet steel, powder-coated texture
- Retaining extrusion, extruded aluminium, powder-coated texture

Colour

- Perforated rear panel, RAL 7035 light-grey
- Retaining extrusion, RAL5008 grey blue

Supply schedule Control desks

- 1 Perforated rear panel
- 2 Retaining extrusions incl. mounting material

45º Corner

1 Perforated rear panel Mounting material

90º Wall corner

- 2 Perforated rear panels
- 1 Retaining extrusion incl. mounting material

90º Trapezoid corner

- 3 Perforated rear panels
- 2 Retaining extrusions incl. mounting material

90º Trapezoid wall corner

- 2 Perforated rear panels
- 1 Retaining extrusion incl. mounting material

How supplied

Pre-assembled modules

W	Н	D	Model	Order no.	UP
630	450			01.315.730.1	1 unit
830	450			01.315.731.1	1 unit
1030	450			01.315.732.1	1 unit
1230	450			01.315.733.1	1 unit
1430	450			01.315.734.1	1 unit
1630	450			01.315.735.1	1 unit
1830	450			01.315.736.1	1 unit
2030	450			01.315.737.1	1 unit
45º Corner	450			01.315.738.1	1 unit
90º Wall corner	450			01.315.739.1	1 unit
90º Trapezoid corner	450			01.315.740.1	1 unit
90º Trapezoid wall corner	450			01.315.741.1	1 unit
630	830			01.315.930.1	1 unit
830	830			01.315.931.1	1 unit
1030	830			01.315.932.1	1 unit
1230	830			01.315.933.1	1 unit
1430	830			01.315.934.1	1 unit
1630	830			01.315.935.1	1 unit
1830	830			01.315.936.1	1 unit
2030	830			01.315.937.1	1 unit
45º Corner	830			01.315.938.1	1 unit
90º Wall corner	830			01.315.939.1	1 unit
90º Trapezoid corner	830			01.315.940.1	1 unit
90º Trapezoid wall corner	830			01.315.941.1	1 unit


Knürr Dacobas®

Circular Console

TFT Monitors, i.e. flat screens, are rapidly displacing the "tube technology" used to date. The space saving in the depth with desk and workbench sysems is, of course, only guaranteed with a flat screen holder system, which makes the large support feet of the TFT unnecessary.

With systems with several flat screens, flat screen adaptions are a "must" at any rate.

Planning right from the outset with TFT adaption is the ideal solution, but flat screen adapters can also be integrated at any time later on, and this even with third party manufacturers.



DAC20180

Knürr Dacobas® circular console Strong points



1 KON20049



2 KON20050



4 KON20054



3 KON20053



4 KON20055



5 CIC20060

Modular concept

The trapezoid shape of the individual consoles creates a circular setup when linked-up, and consequently produces an optimal horizontal view and access area.

With straight and trapezoid shaped workstation components, individual workstation environments and combinations can be realised. Linked-up technical desks extend the worktop surface.

Flat screen adapters

The flat screen adapters comply with the VESA standard 75 and 100 (drill hole spacing, 75 mm and 100 mm).

The arrangement of flat screens on two levels is enabled with Knürrspecific functional rails.

Equipping

The pedestal can be opened from both the rear and the front and is equipped with a pull-out shelf. Both 19" equipment and mounting panels for non-standard equipment can be mounted on 19" ex-trusions.

Monitor integration

Quick and easy installation of TFT monitors; all trade-standard sizes, on one or two levels. Flexible flat screen mounting with multifunctional rails.

Please also see our current Knürr CiCon® brochure!



Knürr Dacobas®

Operator Consoles



KON00254

CRT monitors cannot be replaced by flat screens in some special applications. Knürr Dacobas® operator consoles that optimise screen reflexes, access, viewing angles and distances as well as heat dissipation are provided for such special applications.

A simple exchange of the heavy monitors is of decisive significance in this respect.

Further solutions on request




KON00076

Knürr Dacobas®

Height Adjustable Control Console

The new Knürr Security Command Workstation is designed as a versatile control console with the comfort and convenience of a sit-stand workstation. The variable, electric height adjustment of 680 mm to 1120 mm working height is even possible with angled combinations. With operations control consoles, it is crucially important that the operator be able to work standing up in stressful operation situations. The stressful siutaion is consequently less demanding for the operator and the error rate is lower.





We are happy to offer project planning and offers with detailled CAD room planning on request.

KON20048

Knürr ErgoCon® – Strong points

- The most modern lifting mechanism possible ensures the worktop moves up and down quietly and stepless
- Intelligent and hidden cable management
- Ergonomic monitor connection guarantees optimum viewing angles
- Ergonomic and robust desktop edge




New standards in electro-motor height changes:

- Running very quietly and smoothly, the work height can be set individually and stepless between 680 and 1250 mm
- With its stepless height adjustment and practically noiseless lifting mechanism, Knürr has now opened a new chapter in electro-motor height adjustment
- Individually programmable height positions and speeds for various users
- Intermediate stop and slow mode when nearing end position
- Anti-collision function minimizes downtimes and repair times
- Overload protection with individual current limiting
- In service cases: Fault identification with special codes, remote diagnostics setup, automatic detection of drives, swapping out the lifting columns during running operation, free access from outside via the removable side panels of the base units











ERG00019

■ TFT adaption

- Ergonomic monitor connection with to the circular functional rail guarantees optimum monitor viewing distances
- Freely positionable functional rail and monitor columns on the worktop and individual TFT mounting with grid perforation
- Height-adjustable functional rail for optimum monitor viewing angles
- Optimum monitor tilt angle with an electric height-adjustable monitor column

Ergonomic and robust desktop edge

- Warm synthetic materials ensure a pleasant surface temperature to positively influence the user's sensation and perception on touching and seeing the surface
- Knürr guarantees long lifecycles by using resistant and robust materials
- The solid-colored material precludes paint damage



ERG20058

Spacious technical pedestal

- For accepting mounting panels, chassis rails, computers and other equipment with full legroom with a width of 1600 mm or 2000 mm
- Cables can be routed through the cable basket tray to the side panels



ERG00006

Intelligent and hidden cable management

- Spacious, two-way cable chain in the base units with separator for separate cable routing
- Cable comb under the monitors suitable for straight, concave and convex cable routing
- Cable management along the functional rail: with link chain, Velcro or fastening coils
- Cable exits on the desk surface for equipment cabling options



ERG00033

Knürr Dacobas®-Desk Systems Strong points



1 DAC00251



2 DAC00262



3 DAC00266



4 DAC00259



5 DAC00387



5 DAC20184

Office organisation and technical integration are enabled with a wide range of individual, configurable desk pede-

- Desks are afforded a high load rating with a strong (50 mm) steel frame and a postformed desktop (70 mm).
- The patented quick connect system guarantees simple and strong link-up of desk, cabinet and corner elements.
- An easily assembled cable duct provides covered vertical routing of data and power supply cables.
- Tapped thread in the top end of the extrusion allows adapters to be mounted for practical accessories.
- Additional work and storage surfaces are created with desktop superstructures. A simple plug/screw connection enables vertical link-up for workstation superstructures, e.g. a second working level or lighting fixtures.
- Cable Routing Set (CRS) Quick and easy cabling with the cable routing set in the vertical cable duct under the worktop.
- All workstations are also available in ESD version as required.



DAC20186

Knürr Dacobas® Desk Systems Technical data

Material / Finish

- Desk frame, sheet steel, zinc passivated
- Three layer particle board, FP/Y E1 version, fire protection class B 2
- Worktop covered with high pressure plastic laminate
- Desk legs, extruded aluminium, powder-coated texture
- Cover panels, three layer particle board, FP/Y E1 version, directly coated, fire protection class B2
- Drawer trims and drawer handles, plastic (PS)

Colour

Final digit of order number .1:

- Worktop: light-grey (similar RAL 7035)
- Legs: RAL 5008, grey blue
- Cover panels, drawer trims and drawer handles: light-grey

Load rating

Tested static surface load, 1500 N

Standards

- DIN 68761 for worktops
- EN 438 HGS class for high pressure plastic laminate

Note

Please order socket strip separately

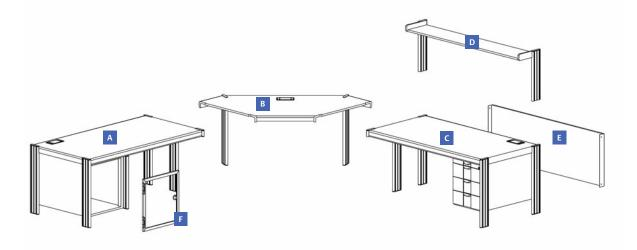
How supplied

- Knürr Dacobas® desks and combi desks are fully assembled
- Knürr Dacobas® add-on desks are supplied separately in modules

Space management made easy!

Four basic modules enable room layouts for the most diverse applications:

- Knürr Dacobas® Combi Desk 19" Pedestal
- Knürr Dacobas® Trapezoid Corner
- Knürr Dacobas® Combi Desk with Office Pedestal
- Knürr Dacobas® Superstructure
- Knürr Dacobas® Rear Panel
- Knürr Dacobas® Plexiglas Doors





DAC20185

1	Knürr ESD workstation	10 ⁶ - 10 ⁸ Ohm
	Safety range for pe 50 kOhm - infinite	rsonnel
Safety range: MOS o	omponents	
Danger area	Safety	Danger area
for personnel	area	for MOS components
	for personnel and	
	MOS components	
10 ³ Ohm	10⁵ Ohm	10 ⁹ Ohm

ESD Workstations

- When computers go crazy, alarm systems no longer function or cash registers simply refuse to work, the gremlin at work is quite often easy enough to identify: Static Electricity.
- The constant development of highly integrated circuits results in increasingly more efficient (but also increasingly smaller!) equipment.

 Therefore it is all the more important to determine the growing sensitivity of electrostatic sensitive devices (ESD). Even voltages of just 100 200 volt are enough to damage microprocessors or MOSFETs.
- High voltages are often triggered by modern plastics, artificial fibres in clothing and carpets, and by low humidity in centrally-heated rooms.
 Depending on the shoe material, speed and humidity, a person walking across a carpet can be loaded with between 2000 and 20,000 volts.
- There is no doubt about it! The safety of electronic components (not to mention the well-being of the operating personnel) can no longer be guaranteed under these conditions.
- With the ESD workstations from Knürr, the perfect operational workstation equipment is now available.
 - Site insulation in accordance with VDE 0100, § 24 and DIN 57 680 part 2.
 - Protection of electronic components against static electricity (EN 61340)

The Basics

Generation of electrostatic charges cannot always be prevented. Therefore the discharge must be specifically "influenced". Influenced means: All discharge processes must be run controlled and calculable. The calculable discharge process is described by the following exponential function:

$$U(t) = U_{\circ} e^{-t/RC}$$

U_o = Initial voltage of the capacitor

R = Leakage resistance

C = Capacity

By activating the equation towards R, an equation is generated with which an ideal leakage resistance can be ascertained.

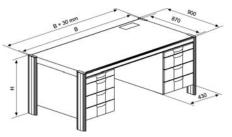
$$R_{e} = \frac{t_{zul}}{C \cdot ln \left(U_{o}/U_{zul}\right)}$$

The optimal discharge curve is consequently achieved. Assuming that the voltage (U_o) must be reduced within 0.1 sec (t_{zul}) to 50 V (U_{zul}) so that the electrostatic endangered components are not under high voltage for too long, the leakage resistance therefore acts as the regulator for a controlled discharge.



Of course, for the safety of the endangered components it is also helpful if charges can be

prevented before they are generated by equalising the different potentials. Conductive work and unit surfaces, plastic parts made of conductive materials, the connection of all parts with one another and with the ESD body are all required for this purpose.



DAC00307

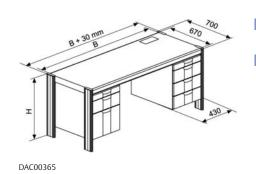
Basic desk

Basic desk with 4 legs

- Model

 - Without pedestal With lockable office pedestal, left or right Drawer height, 3x3 OU or 1x3 OU, 1x6 OU with suspension frame
 - With 1 utility extension

Knürr Dacobas® D								
With / without office	pedestal, depth 870 n							
	W		D	CRS	ESD	Pedestal	Order no.	UP
		720	870	•		without	01.300.104.1	1 unit
	1140		870	•		without	01.300.100.1	1 unit
	1710	720	870	•		without	01.300.101.1	1 unit
	570	750	870	•		without	01.300.105.1	1 unit
	1140	750	870	•		without	01.300.102.1	1 unit
	1710	750	870	•		without	01.300.103.1	1 unit
U	570	720	870			without	01.300.004.1	1 unit
DAC20007	1140	720	870			without	01.300.000.1	1 unit
	1710	720	870			without	01.300.001.1	1 unit
	570	750	870			without	01.300.005.1	1 unit
	1140	750	870			without	01.300.002.1	1 unit
	1710	750	870			without	01.300.003.1	1 unit
	1140	720	870	•		3x3 OU, left	01.317.083.1	1 unit
	1710	720	870	•		3x3 OU, left	01.317.055.1	1 unit
0.800	1140	750	870	•		3x3 OU, left	01.317.583.1	1 unit
	1710	750	870	•		3x3 OU, left	01.317.555.1	1 unit
	1140	750	870			3x3 OU, left	01.317.533.1	1 unit
	1710		870			3x3 OU, left	01.317.505.1	1 unit
	1140		870		•	3x3 OU, left	01.363.533.1	1 unit
DAC20008	1710		870		•	3x3 OU, left	01.363.505.1	1 unit
	1710	750	070			3,3 00,1010	01.505.505.1	T diffe
	1140	720	870			3x3 OU, right	01.317.082.1	1 unit
	1710		870	•		3x3 OU, right	01.317.056.1	1 unit
0.800	1140		870	•		3x3 OU, right	01.317.582.1	1 unit
	1710		870	•		3x3 OU, right	01.317.556.1	1 unit
	1140		870	·		3x3 OU, right	01.317.532.1	1 unit
-								
, W	1710 1140		870			3x3 OU, right	01.317.506.1	1 unit
DAC20009			870		•	3x3 OU, right	01.363.532.1	1 unit
<i>B</i> /C20003	1710	/50	870		•	3x3 OU, right	01.363.506.1	1 unit
	4440	720	070			2.5011 -6	01 217 001 1	1. "
	1140		870	•		3+6 OU, left	01.317.081.1	1 unit
250	1710		870	•		3+6 OU, left	01.317.058.1	1 unit
	1140		870	•		3+6 OU, left	01.317.581.1	1 unit
	1710		870	•		3+6 OU, left	01.317.558.1	1 unit
	1140		870			3+6 OU, left	01.317.531.1	1 unit
	1710		870			3+6 OU, left	01.317.508.1	1 unit
	1140		870		•	3+6 OU, left	01.363.531.1	1 unit
DAC20010	1710	750	870		•	3+6 OU, left	01.363.508.1	1 unit
	1140	720	870	•		3+6 OU, right	01.317.080.1	1 unit
	1710	720	870	•		3+6 OU, right	01.317.059.1	1 unit
0.500	1140	750	870	•		3+6 OU, right	01.317.580.1	1 unit
	1710	750	870	•		3+6 OU, right	01.317.559.1	1 unit
	1140	750	870			3+6 OU, right	01.317.530.1	1 unit
	1710		870			3+6 OU, right	01.317.509.1	1 unit
	1140		870		•	3+6 OU, right	01.363.530.1	1 unit
DAC20011	1710		870		•	3+6 OU, right	01.363.509.1	1 unit



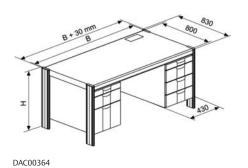
Basic desk Basic desk with 4 legs

Model

- Without pedestal
- With lockable office pedestal, left or right Drawer height, 3x3 OU or 1x3 OU, 1x6 OUwith suspension frame
- With 1 utility extension

Knürr Dacobas® Desk With / without office pedestal, depth	670 m	ım					
	W	Н	D	CRS	Pedestal	Order no.	UP
S .	570	720	670	•	without	01.300.107.1	1 unit
8: 9 th 3	1140	720	670	•	without	01.300.106.1	1 unit
	1710	720	670	•	without	01.300.111.1	1 unit
	570	720	670		without	01.300.007.1	1 unit
* 	1140	720	670		without	01.300.006.1	1 unit
├ / ! 	1710	720	670		without	01.300.011.1	1 unit
DAC20032							
	1140	720	670	•	3x3 OU, left	01.317.087.1	1 unit
1127							
DAC20042							
D/C20042							
	1140	720	670	•	3x3 OU, right	01.317.086.1	1 unit
0.80							
DAC20044							
DAC20044							
	1140	720	670	•	3+6 OU, left	01.317.085.1	1 unit
ver and a							
DAC20046							
	1140	720	670	•	3+6 OU, right	01.317.084.1	1 unit
2,000					-, ,		
<u> </u>							
Щ							

DAC20048



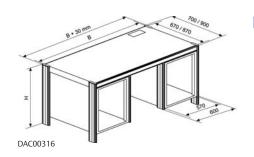
Basic desk Basic desk with 4 legs

Model

- Without pedestal With lockable office pedestal, left or right
- Drawer height, 3x3 OU or 1x3 OU, 1x6 OU with suspension frame
- With 1 utility extension

	W	Н	D	CRS	Pedestal	Order no.	U
^ ^		720	800	•	without	01.311.183.1	1
1.20	1200	720	800	•	without	01.311.182.1	1
	1600	720	800	•	without	01.311.181.1	1
	800	720	800		without	01.311.083.1	
	1200	720	800		without	01.311.082.1	
	1600	720	800		without	01.311.081.1	
	1200	720	800	•	3x3 OU, left	01.319.130.1	
100	1600	720	800	•	3x3 OU, left	01.319.115.1	
	1200		800	•	3x3 OU, right	01.319.131.1	
	1600	720	800	•	3x3 OU, right	01.319.116.1	
·							
		720	800	•	3+6 OU, left	01.319.132.1	
	1600	720	800	•	3+6 OU, left	01.319.117.1	
	1200	720	800	•	3+6 OU, right	01.319.133.1	
40 FD 40-00			800	•			
	1600	720	800	•	3+6 OU, right	01.319.118.1	

DAC20049



Basic desk

- Basic desk with 4 legs 19" Pedestal, 12 HU in accordance with ICE 297
 - Side panels removable
 - Rear panel removable, with vent slots
 - 1 HU = 44.45 mm

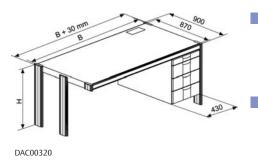
Knürr Dacobas® Desk	41- 670-1	070				
With / without 19" office pedestal, do				Dedected	0	LID
	W H	D	CRS	Pedestal	Order no.	UP
200	570 750	670	•	without	01.300.109.1	1 unit
9,120	1140 750	670	•	without	01.300.108.1	1 unit
	1710 750 570 750	670 670	•	without	01.300.110.1	1 unit
				without	01.300.009.1	1 unit
	1140 750 1710 750	670 670		without without	01.300.008.1 01.300.010.1	1 unit
DAC20032	1710 750	670		WILIIOUL	01.300.010.1	1 unit
	570 750	670	•	centre	01.304.108.1	1 unit
1200	1140 750	670	•	left	01.304.106.1	1 unit
	1710 750	670	•	left	01.304.110.1	1 unit
92						
DAC20012						
2.400	570 750	870	•	centre	01.304.105.1	1 unit
12 th	1140 750	870	•	left	01.304.103.1	1 unit
	1710 750	870	•	left	01.304.101.1	1 unit
DAC20033						
	1140 750	670	•	right	01.304.107.1	1 unit
100	1710 750	670	•	right	01.304.111.1	1 unit
DAC20034						
	1140 750	870	•	right	01.304.104.1	1 unit
1.80	1710 750	870	•	right	01.304.102.1	1 unit
D.CO.						
DAC20013				1.6 1.		
	1710 750	670	•	left+right	01.304.109.1	1 unit
1,300						
DAC20014						
DAC20014	1710 750	070		lafe in take	01 204 100 1	4. "
	1710 750	870	•	left+right	01.304.100.1	1 unit
0.1800						
DAC20066						



- Combi desk with 4 legs and link-up extrusion
- Offset leg to ensure unobstructed leg space

DAC20015

Knürr Dacobas® Combi Desk Without office pedestal, depth 87								
	W	Н	D	CRS	ESD	Pedestal/Link-up	Order no.	UP
	570	720	870	•		without, left	01.300.318.1	1 unit
0.2	1140	720	870	•		without, left	01.300.320.1	1 unit
T	1710	720	870	•		without, left	01.300.322.1	1 unit
	570	750	870	•		without, left	01.300.343.1	1 unit
	1140	750	870	•		without, left	01.300.345.1	1 unit
3.41	1710	750	870	•		without, left	01.300.347.1	1 unit
DAC20015								
	570	720	870	•		without, right	01.300.319.1	1 unit
10 M	1140	720	870	•		without, right	01.300.321.1	1 unit
	1710	720	870	•		without, right	01.300.323.1	1 unit
	570	750	870	•		without, right	01.300.344.1	1 unit
	1140	750	870	•		without, right	01.300.346.1	1 unit
	1710	750	870	•		without, right	01.300.348.1	1 unit
DAC20148								
	570	720	870			without, left	01.300.306.1	1 unit
2.800	1140	720	870			without, left	01.300.308.1	1 unit
	1710	720	870			without, left	01.300.310.1	1 unit
	570	750	870			without, left	01.300.331.1	1 unit
	1140	750	870			without, left	01.300.333.1	1 unit
	1710	750	870			without, left	01.300.335.1	1 unit
DAC20015	570	750	870		•	without, left	01.360.331.1	1 unit
	1140	750	870		•	without, left	01.360.333.1	1 unit
	1710	750	870		•	without, left	01.360.335.1	1 unit
	570	720	870			without, right	01.300.307.1	1 unit
	1140	720	870			without, right	01.300.309.1	1 unit
	1710	720	870			without, right	01.300.311.1	1 unit
		750	870			without, right	01.300.332.1	1 unit
	1140		870			without, right	01.300.334.1	1 unit
	1710		870			without, right	01.300.336.1	1 unit
	570		870		•	without, right	01.360.332.1	1 unit
DAC20148		750	870		•	without, right	01.360.334.1	1 unit
	1710		870		•	without, right	01.360.336.1	1 unit
	1710	150	070			without, right	01.500.550.1	1 unit

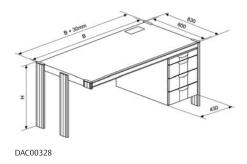


- Combi desk with 4 legs and link-up extrusion
- Offset leg to ensure unobstructed leg space
- With lockable office pedestal

Model

- With office pedestal Drawer height, 3x3 OU or 1x3 OU, 1x6 OU with suspension frame
- With 1 utility extension

Knürr Dacobas® Combi Desk* With office pedestal, depth 870 mm								
	W	н	D	CRS	ESD	Pedestal / Link-up	Order no.	UP
	1140	720	870	•		3x3 OU, left	01.317.341.1	1 unit
17 Marie Mar	1710	720	870	•		3x3 OU, left	01.317.345.1	1 unit
	1140	750	870	•		3x3 OU, left	01.317.841.1	1 unit
	1710	750	870	•		3x3 OU, left	01.317.845.1	1 unit
	1140	750	870			3x3 OU, left	01.317.825.1	1 unit
	1710	750	870			3x3 OU, left	01.317.829.1	1 unit
DAC20051	1140	750	870		•	3x3 OU, left	01.363.825.1	1 unit
D/C20031	1710	750	870		•	3x3 OU, left	01.363.829.1	1 unit
	1140	720	870	•		3x3 OU, right	01.317.340.1	1 unit
199	1710	720	870	•		3x3 OU, right	01.317.344.1	1 unit
	1140	750	870	•		3x3 OU, right	01.317.840.1	1 unit
	1710	750	870	•		3x3 OU, right	01.317.844.1	1 unit
	1140	750	870			3x3 OU, right	01.317.824.1	1 unit
	1710	750	870			3x3 OU, right	01.317.828.1	1 unit
DAC20053	1140	750	870		•	3x3 OU, right	01.363.824.1	1 unit
	1710	750	870		•	3x3 OU, right	01.363.828.1	1 unit
**	1140	720	870	•		3+6 OU, left	01.317.343.1	1 unit
	1710	720	870	•		3+6 OU, left	01.317.347.1	1 unit
	1140	750	870	•		3+6 OU, left	01.317.843.1	1 unit
	1710	750	870	•		3+6 OU, left	01.317.847.1	1 unit
	1140	750	870			3+6 OU, left	01.317.827.1	1 unit
	1710	750	870			3+6 OU, left	01.317.831.1	1 unit
DAC20055	1140	750	870		•	3+6 OU, left	01.363.827.1	1 unit
	1710	750	870		•	3+6 OU, left	01.363.831.1	1 unit
	1140	720	870	•		3+6 OU, right	01.317.342.1	1 unit
1,30	1710	720	870	•		3+6 OU, right	01.317.346.1	1 unit
	1140	750	870	•		3+6 OU, right	01.317.842.1	1 unit
	1710	750	870	•		3+6 OU, right	01.317.846.1	1 unit
	1140	750	870			3+6 OU, right	01.317.826.1	1 unit
,	1710	750	870			3+6 OU, right	01.317.830.1	1 unit
DAC20057	1140	750	870		•	3+6 OU, right	01.363.826.1	1 unit
DICEOUS!	1710	750	870		•	3+6 OU, right	01.363.830.1	1 unit

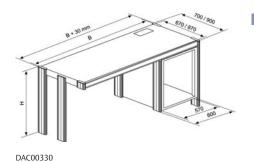


- Combi desk with 4 legs and linkup extrusion
- Offset leg to ensure unobstructed leg space
- With or without lockable office pedestal

Model

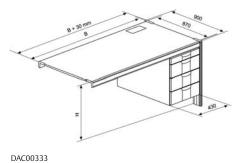
- Without office pedestal With office pedestal Drawer height, 3x3 OU
- 1x3 OU, 1x6 OU with suspension frame - With 1 utility extension

Knürr Dacobas® Combi Desk*							
With / without office pedestal, depth							
	W	Н	D	CRS	Pedestal / For linking	Order no.	UP
>-< .	800	720	800	•	without, left	01.311.191.1	1 unit
0.3000	1200		800	•	without, left	01.311.189.1	1 unit
	1600	720	800	•	without, left	01.311.187.1	1 unit
	800	720	800		without, left	01.311.091.1	1 unit
	1200		800		without, left	01.311.089.1	1 unit
<i>-</i> ₩	1600	720	800		without, left	01.311.087.1	1 unit
DAC20015							
~	800		800	•	without, right	01.311.192.1	1 unit
0.300	1200		800	•	without, right	01.311.190.1	1 unit
	1600	720	800	•	without, right	01.311.188.1	1 unit
	800	720	800		without, right	01.311.092.1	1 unit
z	1200	720	800		without, right	01.311.090.1	1 unit
	1600	720	800		without, right	01.311.088.1	1 unit
DAC20016							
	1200		800	•	3x3 OU, left	01.319.150.1	1 unit
13	1600	720	800	•	3x3 OU, left	01.319.145.1	1 unit
DAC20017							
2000	1200	720	800	•	3x3 OU, right	01.319.151.1	1 unit
000	1600	720	800	•	3x3 OU, right	01.319.146.1	1 unit
, III							
DAC20018							
2000 a	1200	720	800	•	3+6 OU, left	01.319.152.1	1 unit
	1600	720	800	•	3+6 OU, left	01.319.147.1	1 unit
DAC20019							
	1200		800	•	3+6 OU, right	01.319.153.1	1 unit
The state of the s	1600	720	800	•	3+6 OU, right	01.319.148.1	1 unit
100							
DAC20020							



- Combi desk with 4 legs and link-up extrusion
- Offset leg to ensure unobstructed leg space
- With 19" pedestal, 12 HU in accordance with ICE 297
- Side panels removable
- Rear panel removable, with vent slots 1 HU = 44.45 mm

Knürr Dacobas® Combi Desk* With 19" office pedestal, depth 870 p	nm						
	W F	1	D	CRS	Pedestal / For linking	Order no.	UP
* 4	1140 7	750	870	•	left	01.304.315.1	1 unit
V. 10.	1710 7	750	870	•	left	01.304.317.1	1 unit
200							
DAC20021							
~~.	1140 7	750	870	•	right	01.304.314.1	1 unit
	1710 7	750	870	•	right	01.304.316.1	1 unit
DAC20140							



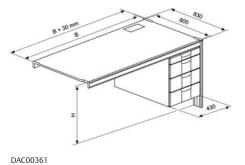
Add-on desk

- Add-on desk with 2 legs
- With or without lockable office pedestal

Model

- Without office pedestal
- With office pedestal Drawer height, 3x3 OU
- 1x3 OU, 1x6 OU with suspension frame
- With 1 utility extension

Knürr Dacobas® Add-On Desk*								
With / without office pedestal, depth	870 m	ım						
	W	Н	D	CRS	ESD	Pedestal / For add-on	Order no.	UP
	570	720	870	•		without, left or right	01.300.367.1	1 unit
8, 50 mm	1140	720	870	•		without, left or right	01.300.368.1	1 unit
	1710	720	870	•		without, left or right	01.300.370.1	1 unit
	570	720	870			without, left or right	01.300.353.1	1 unit
	1140	720	870			without, left or right	01.300.354.1	1 unit
x x	1710	720	870			without, left or right	01.300.355.1	1 unit
DAC20141	570	750	870			without, left or right	01.300.359.1	1 unit
	1140	750	870			without, left or right	01.300.360.1	1 unit
	1710	750	870			without, left or right	01.300.361.1	1 unit
	570	750	870		•	without, left or right	01.360.359.1	1 unit
	1140	750	870		•	without, left or right	01.360.360.1	1 unit
	1710	750	870		•	without, left or right	01.360.361.1	1 unit
	1140	720	870	•		3x3 OU, left	01.317.375.1	1 unit
6, 30 %	1710	720	870	•		3x3 OU, left	01.317.379.1	1 unit
	1140	750	870	•		3x3 OU, left	01.317.875.1	1 unit
	1710	750	870	•		3x3 OU, left	01.317.879.1	1 unit
*	1140	750	870			3x3 OU, left	01.317.859.1	1 unit
	1710	750	870			3x3 OU, left	01.317.863.1	1 unit
DAC20142								
	1140	720	870	•		3x3 OU, right	01.317.374.1	1 unit
9. 900	1710	720	870	•		3x3 OU, right	01.317.378.1	1 unit
	1140	750	870			3x3 OU, right	01.317.874.1	1 unit
	1710	750	870	•		3x3 OU, right	01.317.878.1	1 unit
	1140	750	870			3x3 OU, right	01.317.858.1	1 unit
	1710	750	870			3x3 OU, right	01.317.862.1	1 unit
DAC20143						. 3		
	1140	720	870	•		3+6 OU, left	01.317.377.1	1 unit
11 10	1710		870	•		3+6 OU, left	01.317.381.1	1 unit
	1140		870	•		3+6 OU, left	01.317.877.1	1 unit
		750	870	•		3+6 OU, left	01.317.881.1	1 unit
	1140		870			3+6 OU, left	01.317.861.1	1 unit
	1710		870			3+6 OU, left	01.317.865.1	1 unit
DAC20144								
	1140	720	870			3+6 OU, right	01.317.376.1	1 unit
0.900		720	870	•		3+6 OU, right	01.317.380.1	1 unit
	1140		870	•		3+6 OU, right	01.317.876.1	1 unit
	1710		870	•		3+6 OU, right	01.317.880.1	1 unit
		750	870			3+6 OU, right	01.317.860.1	1 unit
		750	870			3+6 OU, right	01.317.864.1	1 unit
DAC20145	1710		870		•	3+6 OU, right	01.363.864.1	1 unit
	1710	150	070			3.000, fight	01.303.004.1	i ullit



Add-on desk

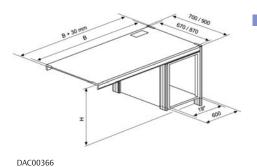
- Add-on desk, with 2 legs
- With or without lockable office pedestal

- Model
 Without office pedestal

 - With office pedestal Drawer height, 3x3 OU
 - 1x3 OU, 1x6OU with suspension frame
 - With 1 utility extension

	w	Н	D	CRS E	SD	Pedestal / For add-on	Order no.
* *	800	720	800	•		without, left or right	01.311.198.1
5. 16 mm	1200	720	800	•		without, left or right	01.311.197.1
	1600	720	800	•		without, left or right	01.311.196.1
	800	720	800			without, left or right	01.311.098.1
	1200	720	800			without, left or right	01.311.097.1
	1600	720	800			without, left or right	01.311.096.1
	1200	720	800	•		3x3 OU, left	01.319.175.1
6.800	1600	720	800	•		3x3 OU, left	01.319.170.1
•							
	1200	720	800	•		3x3 OU, right	01.319.176.1
8. 35.00	1600	720	800	•		3x3 OU, right	01.319.171.1
		720	800	•		3+6 OU, left	01.319.177.1
1.20	1600	720	800	•		3+6 OU, left	01.319.172.1
PIEH							
* * .	1200	720	800	•		3+6 OU, right	01.319.178.1
6.80	1600	720	800	•		3+6 OU, right	01.319.173.1

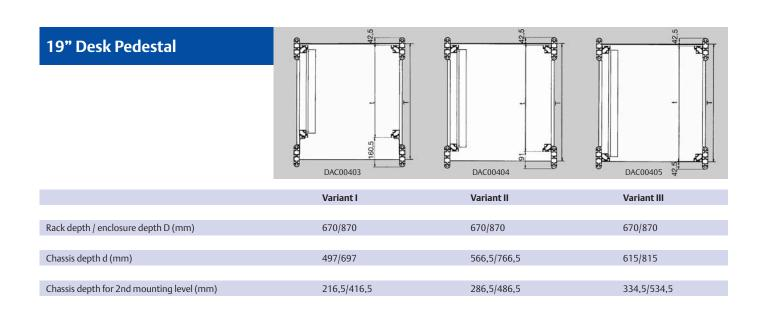
DAC20065



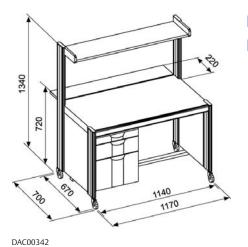
Add-on desk

- Add-on desk with 2 legs
- With or without 19" pedestal, 12 HU in accordance with ICE 297
- Side panels removable
- Rear panel removable, with vent slots

Knürr Dacobas® Add-On Desk* With / without 19" office pedestal, depth 670 / 870 mm Pedestal / For add-on w H D CRS Order no. UP 570 750 670 without, left or right 01.300.372.1 1 unit without, left or right 01.300.373.1 1140 750 670 1 unit without, left or right 1710 750 01.300.375.1 670 1 unit without, left or right 01.300.377.1 570 750 870 1 unit 1140 750 870 without, left or right 01.300.378.1 1 unit 1710 750 without, left or right 01.300.380.1 1 unit 870 DAC20141 left 870 01.304.335.1 1 unit 1140 750 left 1710 750 870 01.304.337.1 1 unit DAC20146 1140 750 870 right 01.304.334.1 1 unit 1710 750 870 right 01.304.336.1 1 unit

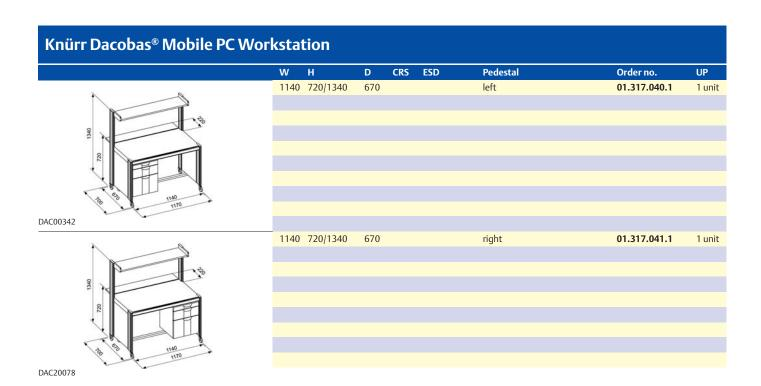


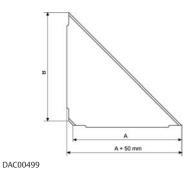
DAC20147



Mobile PC workstation with 4 legs

- With lockable office pedestal, left or right Drawer height 1x3 OU, 1x6 OU with suspension frame
- With utility extension
- Removable desk extension, 200 mm
- Second working level, load rating 300 N, static surface load
- With foot frame
- With 2x fixed and 2x swivel castors

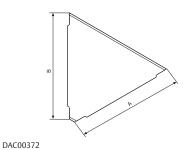




Knürr Dacobas® Triangle Corner, 90º With corner frame and mounting material

- 90° Triangle corner with corner frame and mounting material

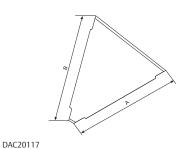
A	В	Order no.	UP
870	870	01.300.050.1	1 unit
800	870	01.311.231.1	1 unit
870	800	01.311.230.1	1 unit
800	800	01.311.224.1	1 unit
670	870	01.300.043.1	1 unit
870	670	01.300.042.1	1 unit
670	670	01.300.040.1	1 unit



Knürr Dacobas® Triangle Corner, 60° With corner frame and mounting material

- 60° Triangle corner with corner frame and mounting material

А	В	Order no.	UP
870	870	01.300.059.1	1 unit
800	800	01.311.222.1	1 unit
670	670	01.300.058.1	1 unit



Knürr Dacobas® Triangle Corner, 45º With corner frame and mounting material

- 45º Triangle corner with corner frame and mounting material

ESD	Α	В	Order no.	UP
	870	870	01.300.045.1	1 unit
	800	800	01.311.220.1	1 unit
	670	670	01.300.039.1	1 unit
•	870	870	01.360.045.1	1 unit



DAC00374

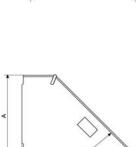
Knürr Dacobas® Wall Corner With corner frame, desk leg and mounting material

- Wall corner with corner frame, desk leg and mounting material

Н	ESD	Α	В	Order no.	UP
720		870	870	01.300.031.1	1 unit
720		800	870	01.311.264.1	1 unit
720		870	800	01.311.263.1	1 unit
720		800	800	01.311.260.1	1 unit
720		670	870	01.300.033.1	1 unit
720		870	670	01.300.032.1	1 unit
720		670	670	01.300.030.1	1 unit
750		870	870	01.300.035.1	1 unit
750		670	870	01.300.037.1	1 unit
750		670	670	01.300.034.1	1 unit
750	•	870	870	01.360.035.1	1 unit

B B+100 mm

DAC00375



DAC00496

Knürr Dacobas® Corner With 3 connections, corner frame and mounting material

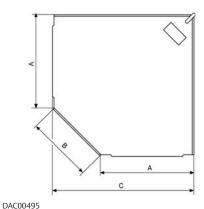
 Corner with 3 connections, corner frame and mounting material

А	В	Order no.	UP
870	870	01.300.023.1	1 unit
870	670	01.300.024.1	1 unit
670	870	01.300.025.1	1 unit
670	670	01.300.022.1	1 unit

Knürr Dacobas® Trapezoid Corner With corner frame, desk leg and mounting material

- Trapezoid corner with corner frame, 2 desk legs and mounting material

H	CRS	ESD	Α	В	C	D	Order no.	UP
720	•		870	610	1317	870	01.300.137.1	1 unit
720	•		800	544	1200	980	01.311.279.1	1 unit
720	•		670	610	1117	729	01.300.139.1	1 unit
750	•		870	610	1317	870	01.300.141.1	1 unit
750	•		670	610	1117	729	01.300.143.1	1 unit
720			870	610	1317	870	01.300.136.1	1 unit
720			800	544	1200	980	01.311.280.1	1 unit
720			670	610	1117	729	01.300.138.1	1 unit
750			870	610	1317	870	01.300.140.1	1 unit
750			670	610	1117	729	01.300.142.1	1 unit
750		•	870	610	1317	870	01.360.140.1	1 unit



Knürr Dacobas® Trapezoid Wall Corner With corner frame, desk leg and mounting material

- Trapezoid wall corner with corner frame, 1 desk leg and mounting material

Н	CRS	Α	В	C	Order no.	UP
720	•	870	610	1317	01.300.123.1	1 unit
720	•	800	544	1200	01.311.269.1	1 unit
720	•	670	610	1117	01.300.125.1	1 unit
750	•	870	610	1317	01.300.127.1	1 unit
750	•	670	610	1117	01.300.129.1	1 unit
720		870	610	1317	01.300.122.1	1 unit
720		800	544	1200	01.311.270.1	1 unit
720		670	610	1117	01.300.124.1	1 unit
750		870	610	1317	01.300.126.1	1 unit
750		670	610	1117	01.300.128.1	1 unit



EAP20020

Knürr Dacobas® Desk Rear Panel

Modesty panel

For Knürr Dacobas® desks with and without 19" pedestals or with and without office pedestals

Standards
DIN 68761 for cover

Material / Finish

 Mounting bracket, sheet steel, powder-coated texture

- Cover: three layer particle board, FP / Y E1 version, fire protection class B2 Colour

Retaining extrusions: RAL 9011 graphite black Wooden parts: light-grey

Supply schedule
2 Mounting brackets
1 Rear panel
Mounting material

How suppliedFlat packed in modules

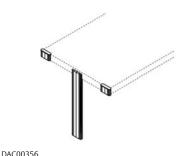
W	Н	D	Order no.	UP
540	580	570	01.301.555.1	1 unit
1110	580	1140	01.301.556.1	1 unit
1680	580	1710	01.301.557.1	1 unit
770	580	800	01.311.555.1	1 unit
1170	580	1200	01.311.556.1	1 unit
1570	580	1600	01.311.557.1	1 unit



Knürr Dacobas® Desk Side Panels with Retaining Extrusions For desk height, 750 mm

W	Н	D	Order no.	UP
	580	670	01.302.419.1	1 unit
	580	870	01.302.417.1	1 unit

EAP20019



For connecting 3-way desk combinations

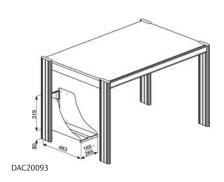
Material / Finish

Desk leg, extruded aluminium, powder-coated texture

Colour RAL 5008, grey blue Supply schedule

- 1 Desk leg, L 695 mm with levelling screw and caps
- 1 Link-up extrusion, L 67 mm with caps
- How supplied Flat-packed kit

W	H	D	Order no.	UP
	720		01.300.078.1	1 unit
	750		01.300.079.1	1 unit



Knürr Dacobas® Computer Support – Side

Knürr Dacobas® Leg Set for Add-on Desks

- Can be mounted on the left, right or both sides on the vertical extrusion (both inside and outside) at any height.
- Width adjustable from 165 mm to 265 mm
- Material / Finish

Sheet steel, conductive powder-coated texture, RAL 7035 ight-grey

Load rating 250 N (static surface load)

	Ne	ote

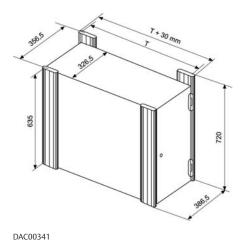
The lowest mounting position should be 80 mm (min. floor clearance)

Supply schedule

1 Computer shelf Mounting material

How supplied Flat-packed kit

w	Н	D	Order no.	UP
165-265	319	463	04.208.078.1	1 unit



Knürr Dacobas® PC Pedestal, sheet steel model

PC Pedestal

- PC pedestal with front and rear door, lockable
- With extension and master switch
- With cable entry
- For mounting on Knürr Dacobas® add-on desks*

	Di	m	en	Sİ	OI	n

- Useful space with extension:
 Width = 300 mm, height = 542 mm
 Without extension: Width = 300 mm, height = 590 mm

D	Pedestal	Order no.	UP
870	left	01.302.218.1	1 unit
800	left	01.311.308.1	1 unit
870	right	01.302.219.1	1 unit
800	right	01.311.309.1	1 unit



DAC20183

Knürr Dacobas® PC Pedestal in wood version

- Bonded main unit
- With passive ventilation *
- Full glass doors and lock at the front
- Stationary with leveling feet
- With cable routing set at the rear top for cabling in the vertical cable duct

Material / finish

- Main unit: Three layer particle board FP/Y E 1 version, directly coated, fire protection class B2
- Front doors: Full glass doors, EMC, 6 mm, clear

Colour combination

Final digit of order number .1:

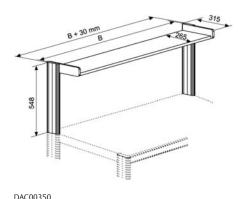
- Main unit: Light gray
- Door: Full glass door, EMC, 6 mm, clear glass

Supply schedule 1 PC pedestal Mounting material

How supplied

Preassembled

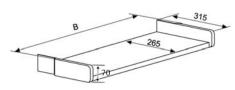
W	w	Н	h	D	d	Model	Order no.	UP
350	310	680	630	826	780	Lock for H 750, left	00.320.540.1	1 unit
350	310	680	630	826	780	Lock for H 750, right	00.320.541.1	1 unit
350	310	650	600	826	780	Lock for H 720, left	00.320.542.1	1 unit
350	310	650	600	826	780	Lock for H 720, right	00.320.543.1	1 unit



Knürr Dacobas® Second Working Level Load rating up to 800 N with surface load

- Storage shelf with mounting brackets
- Plastic covers for mounting bracket
- Extrusions for mounting on desk

W	H	D	d	Order no.	UP
1710	548	315	265	01.304.370.1	1 unit
1600	548	315	265	01.311.361.1	1 unit
1200	548	315	265	01.311.362.1	1 unit
1140	548	315	265	01.304.371.1	1 unit
800	548	315	265	01.311.363.1	1 unit
570	548	315	265	01.304.372.1	1 unit



DAC00351

Knürr Dacobas® Storage Shelf Load rating up to 800 N with surface load

- Storage shelf with mounting brackets
- Plastic covers for mounting bracket

W	D	d	Order no.	UP
1710	315	265	01.304.380.1	1 unit
1600	315	265	01.311.371.1	1 unit
1200	315	265	01.311.372.1	1 unit
1140	315	265	01.304.381.1	1 unit
800	315	265	01.311.373.1	1 unit
570	315	265	01.304.382.1	1 unit

Standard model Mobile Drawer Unit Technical data

- Bonded main unit
- All telescopic slides enclosed
- Drawer catch
- Central locking system with exchangeable cylinder
- 1 key as stabilizer

Guides

- 1 OU material tray Single extension
- 3 OU telescopic slides Part pull-out
- 6 OU telescopic slides Full pull-out

Drawer unit model:

- 3x3 OU
- 1x3 OU, 1x6 OU
- 1 utility tray
- At 6 OU with suspension frame

Material / finish

Main unit and top cover:
 Three-layer particle board, FP/Y E1 version, directly coated, fire protection class B2

- Drawer tray: Sheet steel in black
- Castor diameter, 37 mm

Type 1

 Drawer trims and drawer handle: Plastic (PS)

Tvp 2

- Drawer trims in wood version, conductive, ESD drawer handle: Plastic (PS)

Typ 3

- Drawer trims in wood version, drawer handle: Metal

Dimensions

- Height, 561 mm
- Depth, 600 or 800 mm
- Width, 435 mm

Colour combination

Final digit of order number .1:

- Main unit, top cover, drawer trims and handle: Light gray

Final digit of order number .2:

- Main unit, top cover and drawer trims: Light gray
- Handles: RAL 5003 sapphire blue Final digit of order number .5:
- Main unit, drawer trims and handles: RAL 7021 dark gray
- Top cover: Beech finish

Load rating

- 400 N per twin swivel castor

Standards

- Main unit and top cover: DIN 68765
- EN 438 for high pressure laminate

On request:

Various drawer unit locking, with master key

Supply schedule

1 mobile drawer unit, 10 OU

How supplied

Assembled



CIC20028

CIC20029

Mobile Drawer Unit in ESD model Technical data

- Main unit and top cover, conductive threelayer particle board FP/Y E1 version Directly coated, fire protection class B2
- Drawer trims in wood version, three-layer particle board FP/Y E1 version Directly coated, fire protection class B2
- Drawer handle, conductive, black (PS)
- Requirements in acc. with EN 61340 and EN 438

Colou

- Main unit and front trims, light gray
- Handles: RAL 9011 black
- Trials/tests in acc. with IEC 61340-5-1, EN 438 T1 + T2

W	Н	D	CRS	OU	ESD	Туре	Order no.	UP
435	561	600		1-3-3-3	Standard	1	00.320.500.x	1 unit
435	561	600		1-3-6	Standard	1	00.320.501.x	1 unit
435	561	800		1-3-3-3	Standard	1	00.320.502.x	1 unit
435	561	800		1-3-6	Standard	1	00.320.503.x	1 unit
435	561	600		1-3-3-3	ESD	2	01.366.500.1	1 unit
435	561	600		1-3-6	ESD	2	01.366.501.1	1 unit
435	561	800		1-3-3-3	ESD	2	01.366.502.1	1 unit
435	561	800		1-3-6	ESD	2	01.366.503.1	1 unit
435	561	600		1-3-3-3	Standard	3	00.320.505.x	1 unit
435	561	600		1-3-6	Standard	3	00.320.506.x	1 unit
435	561	800		1-3-3-3	Standard	3	00.320.507.x	1 unit
435	561	800		1-3-6	Standard	3	00.320.508.x	1 unit

Knürr Dacobas® Free-Standing Unit Technical data

- Bonded main unit
- At 6 OU with suspension frame
- Guides:
- 1 OU Utility tray Easy pull-out
- 3 OU Telescopic slides Part pull-out
- 6 OU Telescopic slides Full pull-out
- All telescopic slides enclosed
- Drawer catch
- Central lock system with exchangeable cylinder
- 1 Key as folding key

Finish / Colour

- Worktop, covers, front trim and handle: light-grey
- Legs: powder-coated texture, RAL 5008, grey-blue

Colour combination

Final digit of order number .1

- Light-grey / RAL 5008, grey-blue

How supplied

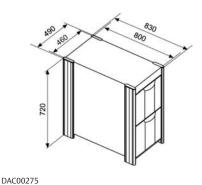
Fully assembled

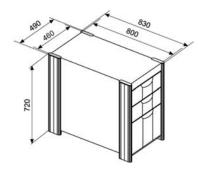
Material

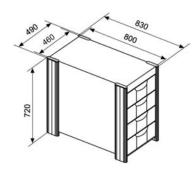
- Sheet steel frame, zinc-passivated
- Extruded aluminium legs
- Worktop and covers, three layer particle board, FP/Y E1 version, fire protection class B2
- Worktop coating High-pressure plastic laminate
- Drawer trims and drawer handle, plastic (PS)
- Drawer main unit, sheet steel, black

Knürr Dacobas® Free-Standing Unit

W	Н	D	OU	Order no.	UP
			2x6	00.320.510.1	1 unit
			2x3+1x6	00.320.511.1	1 unit
			4x3	00.320.512.1	1 unit

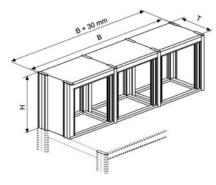






DAC00276

DAC00277



DAC00490

Knürr Dacobas® 19" Superstructure

- 19" Superstructure for mounting chassis', 19" modular chassis' and panels
- Front and rear side of the superstructure with 19" extrusions for fitting chassis' and modules in the 19" system and blanking plates
- Complies with IEC 297; the superstructure provides an additional working level and storage surface
- Link-up extrusions for fixing on desk

Dimensions

Installation depth, 365 mm

Standards

- DIN 68761 for worktops
- EN 438 HGS class for high pressure plastic laminate

Material / Finish

- Top and bottom cover, sheet steel, powder-coated texture
- Top cover: three layer particle board, FP/Y E1 version, fire protection class B2
- Side covers: three layer particle board, FP/Y E1 version, fire protection class B2

- Link-up extrusions: extruded aluminium, powder-coated texture
- · 19" Extrusions: extruded aluminium

Colour

- Top cover and side covers: light-grey
- Top and bottom cover: RAL 9011, graphite black
- Rear panel: RAL 7035 light-grey
- Link-up extrusions: RAL 5008 grey blue

Installation options

3x10 U

3x13 U

3x16 U

Supply schedule

Bottom cover

Metal cover

Rear panels

Top cover


Note

Front panels can be found in the accessories catalogue

W	Н	h	D	Order no.	UP
570	548	10	420	01.304.156.1	1 unit
1140	548	10	420	01.304.157.1	1 unit
1710	548	10	420	01.304.158.1	1 unit
570	680	13	420	01.304.164.1	1 unit
1140	680	13	420	01.304.168.1	1 unit
1710	680	13	420	01.304.178.1	1 unit
570	815	16	420	01.304.166.1	1 unit
1140	815	16	420	01.304.170.1	1 unit
1710	815	16	420	01.304.180.1	1 unit



EAP20076



RAP20034

Mini Distributor for Knürr Dacobas®

- The mini distributor is based on an extruded aluminium extrusion. T-slots and screw channels are used to mount trade standard installation technology. The mini distributor can be equipped at the front with 3 HU front panel sections. With the adapters on the side, the mini distributor can be mounted on the Knürr Dacobas® desk and workbench system.
- Material / Finish

Aluminium extrusion, antistatic powdercoated texture, RAL 7035 Adapter: sheet steel, antistatic powdercoated texture, RAL 7035

Supply schedule

- 1 Mini distributor extrusion
- 2 Knürr Dacobas® extensions
- 2 Mounting adapters Mounting material

Attention!

To ensure protection against electric shock, empty slots must be covered with front panel sections.

The appropriate installation components can be found in the accessories catalogue

W	HP	Order no.	UP
1140	217	04.211.010.1	1 unit
1710	329	04.211.011.1	1 unit

Knürr Dacobas®

19" Cabinets

Technical systems are not installed in large numbers directly in the workstation system for the most diverse reasons, but rather alongside or in a special central technical room.

In order to ensure that furniture system and 19" cabinet system are compatible with each another, Knürr Dacobas® provides a correspondingly designed 19" range. Knürr Dacobas® is additionally rounded off by an accessories range, which covers other special applications.

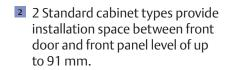


Knürr Dacobas® 19" Cabinets Strong points






Installation option at any height and depth without significant mounting expense using T-slot principle with spring nuts.



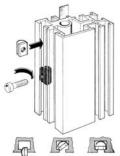
- 3 Simple mounting of the components with integrated tape measure with HU and mm division.
- 4 Mobility at installation point with stable, strong double castors.
- Safe positioning with height adjustable feet with large stand area.
- 6 All components of the Knürr Dacobas® 19" cabinets are earthed in accordance with VDE 0100.
- Accessible from all sides with hookoff side panels, rear doors and front doors (optional).
- Rear door optionally with vent slots for optimal airflow.

4 DAC00466





1 DAC00027



5 DAC00467





6 DAC00468



2 DAC00471

3 DAC00472



7 DAC00469



8 DAC00470

Knürr Dacobas® 19" Cabinets for Components in Accordance with DIN 41 494 Technical data

Material / Finish

- Cabinet extrusuions: extruded aluminium, powder-coated texture
- 19" Extrusions: extruded aluminium
- Top cover, covers and rear door: sheet steel, powder-coated texture
- Top cover and base frame: sheet steel, powder-coated texture, RAL 9011 black
- Plate feet: plastic

External dimensions

- Width 570 (600) mm
- Depth 670 (700) mm, 870 (900) mm
- Height 1298 mm 2187 mm

Colour

Final digit of order number .1:

- Top cover, covers and rear door: RAL 7035, light-grey Cabinet extrusions: RAL 5008 grey blue

Tests

- Earth, VDE 0100
- Upgrade capability in accordance with protection rating IP 50

Configuration

- Stationary with levelling feet
- Mobile on double castors

Note

2 Cabinets can be optionally linkedup via 2 daco posts or directly linked via 1 daco post. With direct linking, the internal side panels are not used Chassis runners and 19" shelves can be installed Socket strips must be ordered separately

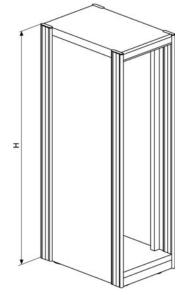
Supply schedule

- 1 Basic rack with 2 side panels, 4 plate feet, 4 cabinet extrusions and 4 19" extrusions with T-slot
- 1 Top cover, closed
- 1 Rear panel with vent slots, lockable

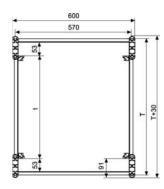
How supplied Fully assembled

Knürr Dacobas® 19" Cabinet Type B Without front door, D 870 / 670 mm

- For components in accordance with DIN 41 494
- With fixed 19" component on the front and rear
- Foot frame with plate feet or twin castors - Lockable rear door with perforations
- Cabinet extrusions
- 4 x 19" Extrusions with tape measure for adjusting installed components
- Side panels removable

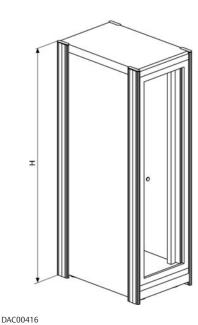


DAC00415



DAC00449

		_						
W	Н	D	HU/U		kg	Model	Order no.	UP
			24	518	63,5	stationary	01.341.724.1	1 unit
	1298	870	24	718	75,5	stationary	01.341.924.1	1 unit
	1431	670	27	518	69,5	stationary	01.341.727.1	1 unit
	1431	870	27	718	81,0	stationary	01.341.927.1	1 unit
	1565	670	30	518	74,5	stationary	01.341.730.1	1 unit
	1565	870	30	718	86,5	stationary	01.341.930.1	1 unit
	1698	670	33	518	79,5	stationary	01.341.733.1	1 unit
	1698	870	33	718	92,0	stationary	01.341.933.1	1 unit
	1831	670	36	518	84,5	stationary	01.341.736.1	1 unit
	1831	870	36	718	97,5	stationary	01.341.936.1	1 unit
	1965	670	39	518	90,5	stationary	01.341.739.1	1 unit
	1965	870	39	718	103,0	stationary	01.341.939.1	1 unit
	2187	670	44	518	103,0	stationary	01.341.744.1	1 unit
	2187	870	44	718	116,0	stationary	01.341.944.1	1 unit
	1298	670	24	518	63,5	mobile	01.340.724.1	1 unit
	1298	870	24	718	75,5	mobile	01.340.924.1	1 unit
	1431	670	27	518	69,5	mobile	01.340.727.1	1 unit
	1431	870	27	718	81,0	mobile	01.340.927.1	1 unit
	1565	670	30	518	74,5	mobile	01.340.730.1	1 unit
	1565	870	30	718	86,5	mobile	01.340.930.1	1 unit
	1698	670	33	518	79,5	mobile	01.340.733.1	1 unit
	1698	870	33	718	92,0	mobile	01.340.933.1	1 unit
	1831	670	36	518	84,5	mobile	01.340.736.1	1 unit
	1831	870	36	718	97,5	mobile	01.340.936.1	1 unit
	1965	670	39	518	90,5	mobile	01.340.739.1	1 unit
	1965	870	39	718	103,0	mobile	01.340.939.1	1 unit
	2187	670	44	518	103,0	mobile	01.340.744.1	1 unit
	2187	870	44	718	116,0	mobile	01.340.944.1	1 unit

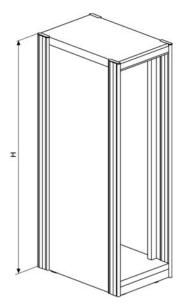


Knürr Dacobas® 19" Cabinet Type B With front door

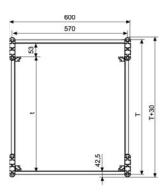
- For installed components in accordance with DIN 41 494
- With fixed 19" installed component on the front and rear
- Mobile on double castors

- Lockable rear door with perforations
- Cabinet extrusions
- 4 x 19" Extrusions with tape measure for adjusting installed components
- Side panels removable

W	Н	D	HU/U	d	kg	Model	Order no.	UP
	1298	870	24	718	79	stationary	01.325.924.1	1 unit
	1431	870	27	718	85	stationary	01.325.927.1	1 unit
	1565	870	30	718	91	stationary	01.325.930.1	1 unit
	1698	870	33	718	97	stationary	01.325.933.1	1 unit
	1831	870	36	718	103	stationary	01.325.936.1	1 unit
	1965	870	39	718	109	stationary	01.325.939.1	1 unit
	1298	870	24	718	79	mobile	01.324.924.1	1 unit
	1431	870	27	718	85	mobile	01.324.927.1	1 unit
	1565	870	30	718	91	mobile	01.324.930.1	1 unit
	1698	870	33	718	97	mobile	01.324.933.1	1 unit
	1831	870	36	718	103	mobile	01.324.936.1	1 unit
	1965	870	39	718	109	mobile	01.324.939.1	1 unit



DAC00415



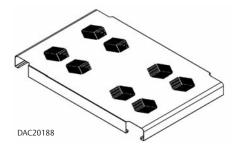
DAC00451

Knürr Dacobas® 19" Cabinet Type C Without front door

- For installed components in accordance with DIN 41 494
- With fixed 19" installed component on the front and rear
- Foot frame with plate feet

- Lockable rear door with perforations
- Cabinet extrusions
- 4 x 19" Extrusions with tape measure for adjusting installed components
- Side panels removable

	W	Н	D	HU/U	d	kg	Model	Order no.	UP
Ī		1298	870	24	766,5	75,5	stationary	01.337.924.1	1 unit
		1431	870	27	766,5	81,0	stationary	01.337.927.1	1 unit
		1565	870	30	766,5	86,5	stationary	01.337.930.1	1 unit
		1698	870	33	766,5	92,0	stationary	01.337.933.1	1 unit
Ī		1831	870	36	766,5	97,5	stationary	01.337.936.1	1 unit
		1965	870	39	766,5	103,0	stationary	01.337.939.1	1 unit
		2187	870	44	766,5	116,0	stationary	01.337.944.1	1 unit



Top Cover With 4 fans and thermostat

- Top cover compatible with Knürr Dacobas® 19" cabinet, depth 870 mm
- Top cover fitted with 4 fans and protective grid
- With thermostat for regulating internal cabinet temperature
- Setting range: + 10°C ...+ 60°C Contact type: 1 change-over contact
- Sensor: thermo bimetal
- Interference suppression: in accordance with DIN 55014

Material / Finish

- Top cover: sheet steel, powder-coated texture
- AC Axial fan
- Protective grid: type C, plastic
- Thermostat: plastic

Approvals

- Thermostat:
- CE Label in accordance with low

- voltage guideline 73/23/EWG
- EMC Guideline 89/336/EWG
- Protection rating, IP 30

- Top cover, RAL 7035 light-grey
- Protective grid, black

Supply schedule

- 1 Top cover
- 4 AC Axial fans
- 4 Protective grids
- 1 Thermostat
- 1 Mains cable

How supplied

Pre-assembled

Note

Replacement fan, 04.001.190.0 Cabling possible on clamping bar

W	Н	D	HU/U d	kg	Model	Order no.	UP
570	67	870				01.322.340.1	1 unit

Replacement Fan For top cover

Technical data

- Max. volume flow 145 m3/h - Electrical connection 220 V / 50 Hz - Noise free blowing 44dB(A) - Holding system Solid bearing - Power consumption 15 W - Nominal speed 2550/min

- Permissible

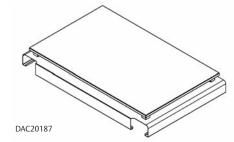
environmental temp. -10... +55°C - Estimated life expectancy 30,000 h/35°C

CSA, UL, VDE - Approvals:

Note

Suitable for top cover with 4 fans and thermostat ON 01.322.340.1

W	Н	D	HU/U d	kg	Model	Order no.	UP
						04.001.190.0	1 unit



Top Cover With vent lid and speed-controlled fan unit

- Top cover for Knürr Dacobas® 19" cabinet, depth 780 mm
- Top cover with vent lid and 9 fan cut-outs
- CoolBlast fan unit with:
- Adjustable reference temperature $(20^{\circ} - 55^{\circ})$
- Speed control, 30 to 100%
- Individual fan monitoring
- 6 fans

Material/finish

- Top cover, sheet steel, powder-coated texture, 7035
- Fan unit, sheet steel, zinc-passivated, high-grade steel grid
- Front panel powder-coated, smooth, RAL 7035 light grey

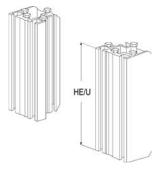
Approvals

- Fan unit
- CE Label in accordance with Low Voltage Directive 2006/95/EC
- EMC Directive 89/336/EEC

Supply schedule

- 1 top cover with vent lid
- 1 CoolBlast fan unit Wired to connection socket
- How supplied Preassembled

W	Н	D	HU/U d	kg	Model	Order no.	UP
570	108,5	870				01.322.341.1	1 unit



DAC00452

Knürr Dacobas® Accessories for 19" Cabinet Second mounting level

- For mounting electric components, front panels and mounting panels

Material

- 19" Mounting level of extruded aluminium

Not

Please note chassis depth "d" in the figure below when installing a second mounting level

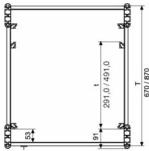
Supply schedule

2 19" Mounting extrusions with T-slot, polished Mounting material

How supplied Flat-packed kit

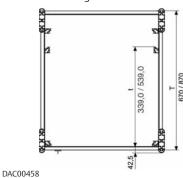
W	Н	D	HU/U d	kg	Model	Order no.	UP
	536,6		12			01.322.400.9	1 unit
	1070	0,0	24			01.322.402.9	1 unit
	1203	3,3	27			01.322.403.9	1 unit
	1336	5,7	30			01.322.404.9	1 unit
	1470,0		33			01.322.405.9	1 unit
	1603	3,4	36			01.322.406.9	1 unit
	1736	5,7	39			01.322.407.9	1 unit

19" Cabinet Type B with 2nd mounting level

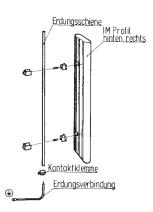


DAC00457

19" Cabinet Type C with 2nd mounting level



19" Profil vorne Erdungsstreifen Frontblende



Knürr Dacobas® Accessories for 19" Cabinet Earth bar with mounting material, for mounting on the daco extrusion

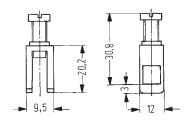
Material
Electrolyt copper

Supply schedule

- 1 Earth bar
- 3 Spring nuts, M5
- 3 Oval head screws, M5
- 3 Retaining clamps for earth bar
- 2 Earth strips for front panels
- 1 Contact clip
- 1 Earth connection

W	Н	D	HU/U d	kg	Model	Order no.	UP
			24			01.322.090.9	1 unit
			27			01.322.091.9	1 unit
			30			01.322.092.9	1 unit
			33			01.322.093.9	1 unit
			36			01.322.094.9	1 unit
			39			01.322.095.9	1 unit

DAC00453



DAC00454

Knürr Dacobas® Contact Clip

- For the secure connection of equipment and installation components with the earthing bar

W	Н	D	HU/U d	kg	Model	Order no.	UP
						04.000.125.7	20 units



DAC00473

Knürr Dacobas® Pull-Out Support Frame 19" Cabinet

- Can be used for all 19" cabinet types

Material / Colour

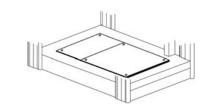
- Sheet steel, zinc passivated
- Frame trim: sheet steel, powder-coated texture, RAL 9011, graphite black

Only delivered buit-in in the ordered cabinet

Supply Schedule 1 Pull-out support fram 1 Frame trim
--

How supplied Flat-packed kit

W	Н	D	HU/U d	kg	Model	Order no.	UP
						01.322.100.9	



DAC00459

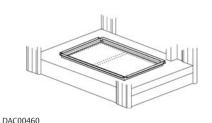
Bottom Cover For dust-proof version, IP 50

- For installation in 19" cabinets
- Protection rating IP 50
- Finish / Colour
 - Bottom cover: sheet steel, powder-coated texture, RAL 9011, graphite black

Supply schedule 1 Bottom cover Mounting material

> How supplied Flat-packed kit

W	Н	D	HU/U d	kg	Model	Order no.	UP
		670				01.322.032.9	1 unit
		870				01.322.033.9	1 unit



Bottom Cover Air Filter

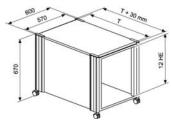
- For installation in 19" cabinets
- Filters intake air
- Finish / Colour
 - Air filter frame: sheet steel, powder-coated texture, RAL 9011, graphite black
- Supply schedule
 - 1 Bottom cover air filter 1 Filter mat Mounting material
- How supplied Flat-packed kit

w	н	D	HU/U d	kg	Model	Order no.	UP
		670				01.322.115.9	1 unit
		870				01.322.116.9	1 unit

Replacement Filter Mats

Material Viledon P15 / 150 Supply schedule 1 Set = 5 units

W	Н	D	HU/U d	kg	Model	Order no.	UP
		670				01.322.125.9	5 units
		870				01.322.126.9	5 units



DAC00419

19" Mobile Cabinet

- For 19" components
- Rear and side panels removable
- Rear panel with vent slots
- ESD version for discharging electrostatic charges

Material / Finish

- Frame and covers: sheet steel
- Castor coating: black

Colour combination

Final digit of order number .1:

- Worktop, rear panel and covers, RAL 7035 light-grey
- Top and bottom cover: RAL 9011, black
- Extrusions: RAL 5008, grey blue

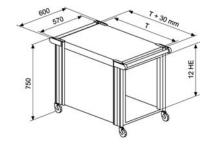
Load rating 1600 N static

Tests
IEC 61 340-5-1

Supply schedule
1 Mobile cabinet

How supplied Assembled

W	Н	D	ESD	Model	Order no.	UP
		670			01.306.009.1	1 unit
		870			01.306.010.1	1 unit
		870	•		01.366.010.1	1 unit



DAC00418

19" Laboratory Trolley

- For 19" components
- Rear and side panels removable
- Rear panel with vent slots
- ESD version for discharging electrostatic charges

Material / Finish

- Frame and covers: sheet steel
- Castor coating: black
- Handle: extruded aluminium, smooth

Colour combination

Final digit of order number .1:

- Worktop, rear panel and covers: RAL 7035 light-grey
- Top and bottom cover: RAL 9011, black
- Extrusions: RAL 5008, grey blue

Tests IEC 340-5-1

Supply schedule
1 Laboratory trolley

W	Н	D	ESD	Model Order no.	UP
		670		01.306.013.1	1 unit
		870		01.306.014.1	1 unit
		870	•	01.366.014.1	1 unit



DAC00483

Plexiglass Door 12 HU

- Lockable, for 19" pedestal

Finish

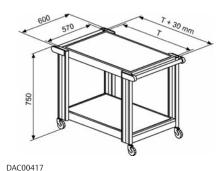
- Frame, black, anodised
- Plexiglass, umbra 802

Supply schedule

1 Door

2 Stopper extrusions Mounting material

Model	Order no.	UP
	01.322.050.9	1 unit



Knürr Dacobas® Laboratory Trolley

- With 2 lockable castors and 2 swivel castors, castor diameter 75 mm
- Without rear and side panels
- With foam rubber mat as cover

Material

- Legs: extruded aluminium, powdercoated texture
- Worktop: sheet steel,
- powder-coated texture
- Handles: extruded aluminium, smooth

Finish / Colour

Final digit of order number .1:

- Worktop: light-grey
- Legs and handles: RAL 7035 light-grey

Standards

- DIN 68761 for worktop
- EN 438 class HGS for coating material
- DIN 16926 HGS class for high pressure plastic laminate

ESD Test

IEC 61 340-5-1

Supply schedule

- 4 Legs with castors
- 2 Surfaces with ESD coating
- 2 Tube handles

How supplied Assembled

W	Н	D	ESD	Model Order i	no. U	JP
570	750	670		01.306	.020.1 1	l unit
570	750	870		01.306	.021.1 1	l unit
570	750	870	•	01.366	.021.1 1	l unit



KON20056

Knürr Dacobas® Printer Cabinet

Printer cabinet for process printer with printer and printer paper pull-out. A glass cover that can be opened for removing paper is fitted above the printer. Another printer can be set up on the printer cover.

These and other solutions are available on request!



DAC00407

Knürr Dacobas® Cable Duct

For tidy and orderly separate cable routing on the Knürr Dacobas® extrusion

Material
Extruded aluminium

Finish
RAL 5008 grey blue

Supply schedule
1 Cable duct
Mounting material

V	/ Н	D	TH	Model	Order no.	UP
	644		720		01.302.461.1	1 unit
	674		750		01.302.460.1	1 unit
	476			for 2nd working level	01.302.462.1	1 unit



DAC00008

Knürr Dacobas® Socket Strip Mounting Bracket

 For mounting on the Knürr Dacobas[®] extrusion and 19" cabinet assembly

Material
Sheet steel
Finish,
galvanised zinc, white

Supply schedule
2 Retaining brackets
Mounting bracket

W	H	D	TH	Model	Order no.	UP
					01.350.425.9	2 units



DAC00413

Cap set for Knürr Dacobas® extrusion

Finish
RAL 5008 grey blue

Supply schedule 4 Caps, long 4 Caps, medium

W	Н	D	TH	Model	Order no.	UP
					01.350.432.1	4 units



DAC00259

Eyebolts for Knürr Dacobas® extrusion Load capacity per hook, 600 N (M12 x 35)

- Finish
 - Cap
 - RAL 5008 grey blue
 - Hook, galvanised, zinc-white

Supply schedule 4 Eyebolts

4 Clamping pieces

4 Caps, middle

w	Н	H D) TH	Model	Order no.	UP
					01 350 427 1	4 units



MEC20025

Velcro Strip with Plastic Eyelet

- For mounting non-standard components
- For bundling cables

Material
Polyamide

Colour Black


Supply schedule
20 Velcro strips

How supplied Flat-packed kit

W	H	D	L	Model Order	r no. UP	
16			300	01.24	40.550.9 20 unit	S



MEC20154



MEC88005

Cable Cantilever Girder

- For simple mounting in rack/on the shelf; quick connecting to and disconnecting from shelf or rack with a spring clip
- Guarantees defined and kink-free cable management
- Minimum space requirement behind the pushed-in shelves, 40 mm

Material
Sheet steel, 1.5 mm, zinc-passivated

Supply schedule
1 cable cantilever girder
Mounting material

How supplied Flat-packed kit

W	H	D	HU/U d	WxL	Туре	Order no.	UP
					2-piece	05.040.096.0	1 unit



MOB00241

Cable Routing Set

- For cable routing on, for example, the T-slots of the Knürr extrusions

Supply schedule
1 spiral cable
Mounting material

How supplied Flat-packed kit

D	L	Model	Order no.	UP
40	500	grey	01.350.543.9	1 unit
20	500	grey	01.350.542.9	1 unit
40	500	black	01.350.545.9	1 unit

Note:

You will find more accessories in our current accessories catalog





FIM00025

Cable Routing Ring

- For tidy and orderly cable management
- Open version, no threading
- Mounting on the T-slots of the vertical extrusions
- Installation position freely selectable

Material/finish

PA 6, GF 10, gray, UL 94-V1	

Supply schedule 5 cable routing rings Mounting material

How supplied Flat-packed kit

W	Н	D	HU/U d	L	Model	Order no.	UP
					54 x 118 mm	01.312.207.9	5 units



MEC20158

Cable Routing Set

- For tidy and orderly cable management
- Dimensions:

External - 61 mm x 42.5 mm Internal - 52 mm x 23 mm

Material/finish
PA 6, GF 30, gray

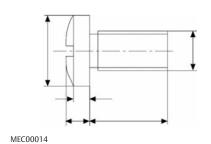
Supply schedule
10 cable routers

How supplied Flat-packed kit

Note

Please also order the appropriate mounting material.

W	Н	D	HU/U d	L	Model	Order no.	UP
					Screw-on	05.040.113.9	10 units
					Plug-in	05.040.112.9	10 units

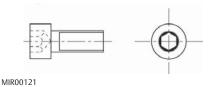


Oval head screw With Phillips head

- IEC DIN EN ISO 7045

Supply schedule 1 set of 50 units

W	Н	D	HU/U d	L	Model	Order no.	UP
				8	M 4 no washer	05.041.607.8	1 set
				8	M 5 no washer	05.041.611.8	1 set
				12	M 4 no washer	05.041.609.8	1 set
				12	M 5 with washer	05.041.613.8	1 set
				16	M 5 with washer	05.041.614.8	1 set
				16	M 6 with washer	05.041.616.8	1 set



Cylinder screw M6 x 10 self-securing

Use with spring nuts for chassis runner mounting

Supply schedule 1 set of 100 units

Model	Order no.	UP
	01.350.402.9	100 units

Phillips head screw With washer			
	Model	Order no.	UP
	Thread M6 x 12	01.350.401.9	100 pair



MEC20129



MEC20130


Front panel mounting kit, T-slot, M5 wide

- For mounting 19" front panels and 19" components

Supply schedule
Type 1:
50 spring nuts, M5 wide
50 oval head screws, Z-form, M5 x 10
Type 2:
50 spring nuts, M5 wide
50 countersunk screws, M5 x 12
50 rosettes

How supplied Flat-packed kit

W	Н	D	HU/U d	L	Model	Order no.	UP
					Type 1: Z-form screw	05.041.335.9	1 set
					Type 2: Screw+rosette	05.041.340.9	1 set



MEC00060

Spring nut

- For clipping into T-slots at any position

Type 1: M5 wide

T-nut size: 10 x 13 mm **Type 2:** M5 narrow

T-nut size: 8 x 13 mm

T-nut size: 10 x 13 mm

Supply schedule 50 spring nuts

How supplied Flat-packed kit

W	Н	D	HU/U d	L	Model	Order no.	UP
					Typ 1: M5 breit	01.350.431.9	1 set
					Typ 2: M5 schmal	05.041.503.9	1 set
					Typ 3: M6	01.350.405.9	1 set



MEC20140

Oval head screw

- IEC DIN 967

Supply schedule 50 oval head screws, Z-form How supplied Flat-packed kit

w	Н	D	HU/U d	L	Model	Order no.	UP
					M5 x 10	05.041.330.9	1 set
					M5 x 16	05.041.331.9	1 set
					M6 x 10	05.041.332.9	1 set
					M6 x 16	05.041.333.9	1 set



MEC20141

Countersunk screw + rosette

- IEC DIN EN ISO 7047

Supply schedule 50 countersunk screws 50 rosettes How supplied Flat-packed kit

W	Н	D	HU/U d	L	Model	Order no.	UP
					M5 x 12	05.041.203.9	1 set
					M5 x 16	05.041.290.9	1 set



MEC20189

19" Chassis Runner for Knürr Dacobas®

- For Knürr Dacobas® 19" products
- As solid base for 19" chassis
- Required for heavy-duty and deep chassis
- Material
 Extruded aluminum extrusion

Extraded didiffillatiff extra

Finish Polished

Supply schedule

Type 1:

1 chassis runner

Type 2:

2 chassis runners with mounting material Suitable for mounting on Knürr Dacobas® 19" extrusion

Note

1.350.902.9 countersunk screw set

116 x 16 mm (50)

For fixing on the chassis runners on the Knürr Dacobas® 19" extrusion

d L	Model	Туре	Order no.	UP
448,5 408,5	for 19" cabinet	1	01.350.406.9	1 unit
518,0 478,0	for 19" cabinet	1	01.350.410.9	1 unit
566,5 526,5	for 19" cabinet	1	01.350.409.9	1 unit
648,5 608,5	for 19" cabinet	1	01.350.407.9	1 unit
718,0 678,0	for 19" cabinet	1	01.350.412.9	1 unit
766,5 726,5	for 19" cabinet	1	01.350.411.9	1 unit
497,0 457,0	for 19" pedestal and mobile 19" units	1	01.350.465.9	1 unit
566,5 526,5	for 19" pedestal and mobile 19" units	1	01.350.409.9	1 unit
615,0 575,0	for 19" pedestal and mobile 19" units	1	01.350.414.9	1 unit
697,0 657,0	for 19" pedestal and mobile 19" units	1	01.350.464.9	1 unit
766,5 726,5	for 19" pedestal and mobile 19" units	1	01.350.411.9	1 unit
815,0 775,0	for 19" pedestal and mobile 19" units	1	01.350.413.9	1 unit
365,0 325,0	for 19" workstation components	1	01.350.408.9	1 unit
221,0 176,5	for 19" cabinet with 2nd mounting level	1	01.350.456.9	1 unit
291,0 246,5	for 19" cabinet with 2nd mounting level	1	01.350.457.9	1 unit
339,0 294,5	for 19" cabinet with 2nd mounting level	1	01.350.458.9	1 unit
421,0 376,5	for 19" cabinet with 2nd mounting level	1	01.350.459.9	1 unit
491,0 446,5	for 19" cabinet with 2nd mounting level	1	01.350.460.9	1 unit
539,0 494,5	for 19" cabinet with 2nd mounting level	1	01.350.461.9	1 unit

d L	-	Model	Туре	Order no.	UP
448,5 4	108,5	for 19" cabinet	2	01.350.906.9	1 unit
518,0 4	178,0	for 19" cabinet	2	01.350.910.9	1 unit
566,5 5	526,5	for 19" cabinet	2	01.350.909.9	1 unit
648,5 6	508,5	for 19" cabinet	2	01.350.907.9	1 unit
718,0 6	578,0	for 19" cabinet	2	01.350.912.9	1 unit
766,5 7	726,5	for 19" cabinet	2	01.350.911.9	1 unit
497,0 4	157,0	for 19" pedestal and mobile 19" units	2	01.350.965.9	1 unit
566,5 5	526,5	for 19" pedestal and mobile 19" units	2	01.350.909.9	1 unit
615,0 5	575,0	for 19" pedestal and mobile 19" units	2	01.350.914.9	1 unit
697,0 6	557,0	for 19" pedestal and mobile 19" units	2	01.350.964.9	1 unit
766,5 7	726,5	for 19" pedestal and mobile 19" units	2	01.350.911.9	1 unit
815,0 7	775,0	for 19" pedestal and mobile 19" units	2	01.350.913.9	1 unit
365,0 3	325,0	for 19" workstation components	2	01.350.908.9	1 unit
221,0 1	176,5	for 19" cabinet with 2nd mounting level	2	01.350.956.9	1 unit
291,0 2	246,5	for 19" cabinet with 2nd mounting level	2	01.350.957.9	1 unit
339,0 2	294,5	for 19" cabinet with 2nd mounting level	2	01.350.958.9	1 unit
421,0 3	376,5	for 19" cabinet with 2nd mounting level	2	01.350.959.9	1 unit
491,0 4	146,5	for 19" cabinet with 2nd mounting level	2	01.350.960.9	1 unit
539,0 4	194,5	for 19" cabinet with 2nd mounting level	2	01.350.961.9	1 unit

Emerson Network Power is the global technology leader in numerous areas, and a recognized expert in helping to secure business-critical processes, and therefore contributes to "business-critical continuity." A whole range of the most varied applications, including the tried and tested Knürr rack system solutions and the accompanying thermal management, ensures the required network stability with maximum technological adaptability at the same time.

Knürr system solutions in the world of information and network technology are part of an adaptive architecture from Emerson Network Power, which flexibly adapts to changes concerning security, high-density and all associated capacities. Companies are provided sustainable and long-term benefits from the high IT availability, operative flexibility and impressive reduction in investment and operating costs.

The Knürr Technical Furniture business unit develops, produces and distributes technical workstation systems for control consoles, operation control centers and electronics labs, as well as mobile equipment carriers for the automotive and medical technology industries.

Knürr AG is recognized around the world as one of the leading developers, manufacturers and distributors of rack and enclosure platforms in the indoor and outdoor area, including all relevant active/passive components in 19" construction and the technologies associated with it. Knürr is part of Emerson Network Power.

Knürr is certified in accordance with EN ISO 9001 and EN ISO 14001, and its quality management continuously guarantees the highest standards in all areas of the company.

Knürr AG Global Headquarters

Mariakirchener Straße 38 94424 Arnstorf • Germany Tel. +49 (0) 87 23 / 27 - 0 info@knuerr.com

Knürr Technical Furniture GmbH **Business Unit**

Hauptstraße 35 Fax +49 (0) 87 23 / 28 - 138

Local contacts, please visit: www.technical-furniture.com

While every precaution has been taken to ensure accuracy and completeness in this literature, Knürr AG assumes no responsibility, and disclaims all liability for damage resulting from use of this information or for any errors or omissions.

©2010 Knürr AG. All rights reserved throughout the world Specifications subject to change without notice.

All names referred to are trademarks or registered trademarks of their respective owners.

®Knürr and the Knürr logo are registered trademarks

Emerson Network Power

The global leader in enabling business-critical continuity

AC Power Systems

DC Power Systems

Embedded Power Connectivity Integrated Cabinet Solutions Outside Plant

Power Switching & Controls Precision Cooling Services

EmersonNetworkPower.com

Site Monitoring

Surge & Signal Protection

Rack & Enclosure Systems

Knürr logo, Emerson Network Power and the Emerson Network Power logo are trademarks and service marks of Emerson Electric Co. ©2010 Emerson Electric Co.

------Knürr Elicon® Ergonomic, modular, future-proof Cost-optimized installation options









Knürr Elicon®

Knürr Elicon® Strong points 4 Knürr Elicon® Modules Side Panel 5 Worktops 6 Superstructure level 7 Computer support 9 Suspension cabinet 11 Add-on level 11 Corners 13 Knürr Elicon® Accessories Keyboard Drawer 17 Cable Routing 18 PC Pedestal 18 19" Pedestal, Smaract 19 19" Drawer Unit 20 Mobile Drawer Unit 21 Underfit Lamp 22 Foot Stabilizer 23 Electronic Workstation 19" Superstructure for Knürr Elicon® 24 Mini Distributor for Knürr Elicon® 25 19" Structural Rack for Knürr Elicon®, 3 and 6 HU 26
Knürr Elicon® Modules Side Panel 5 Worktops 6 Superstructure level 7 Computer support 9 Suspension cabinet 11 Add-on level 11 Corners 13 Knürr Elicon® Accessories Keyboard Drawer 17 Cable Routing 18 PC Pedestal 18 19" Pedestal, Smaract 19 19" Drawer Unit 20 Mobile Drawer Unit 21 Underfit Lamp 22 Foot Stabilizer 23 Electronic Workstation 19" Superstructure for Knürr Elicon® 24 Mini Distributor for Knürr Elicon® 25 19" Structural Rack for Knürr Elicon®, 3 and 6 HU 26
Knürr Elicon® Modules Side Panel 5 Worktops 6 Superstructure level 7 Computer support 9 Suspension cabinet 11 Add-on level 11 Corners 13 Knürr Elicon® Accessories Keyboard Drawer 17 Cable Routing 18 PC Pedestal 18 19" Pedestal, Smaract 19 19" Drawer Unit 20 Mobile Drawer Unit 21 Underfit Lamp 22 Foot Stabilizer 23 Electronic Workstation 19" Superstructure for Knürr Elicon® 24 Mini Distributor for Knürr Elicon® 25 19" Structural Rack for Knürr Elicon®, 3 and 6 HU 26
Side Panel 5 Worktops 6 Superstructure level 7 Computer support 9 Suspension cabinet 11 Add-on level 11 Corners 13 Knürr Elicon® Accessories Keyboard Drawer 17 Cable Routing 18 PC Pedestal 18 19" Pedestal, Smaract 19 19" Drawer Unit 20 Mobile Drawer Unit 21 Underfit Lamp 22 Foot Stabilizer 23 Electronic Workstation 19" Superstructure for Knürr Elicon® 24 Mini Distributor for Knürr Elicon® 25 19" Structural Rack for Knürr Elicon®, 3 and 6 HU 26
Worktops 6 Superstructure level 7 Computer support 9 Suspension cabinet 11 Add-on level 11 Corners 13 Knürr Elicon® Accessories Keyboard Drawer 17 Computer Support 17 Cable Routing 18 PC Pedestal 18 19" Pedestal 18 19" Pedestal, Smaract 19 19" Drawer Unit 20 Mobile Drawer Unit 21 Underfit Lamp 22 Foot Stabilizer 23 Electronic Workstation 19" Superstructure for Knürr Elicon® 24 Mini Distributor for Knürr Elicon® 25 19" Structural Rack for Knürr Elicon®, 3 and 6 HU 26
Superstructure level 7 Computer support 9 Suspension cabinet 11 Add-on level 11 Corners 13 Knürr Elicon® Accessories Keyboard Drawer 17 Computer Support 17 Cable Routing 18 PC Pedestal 18 19" Pedestal, Smaract 19 19" Drawer Unit 20 Mobile Drawer Unit 21 Underfit Lamp 22 Foot Stabilizer 23 Electronic Workstation 19" Superstructure for Knürr Elicon® 24 Mini Distributor for Knürr Elicon® 25 19" Structural Rack for Knürr Elicon®, 3 and 6 HU 26
Computer support 9 Suspension cabinet 11 Add-on level 11 Corners 13 Knürr Elicon® Accessories Keyboard Drawer 17 Computer Support 17 Cable Routing 18 PC Pedestal 18 19" Pedestal, Smaract 19 19" Drawer Unit 20 Mobile Drawer Unit 21 Underfit Lamp 22 Foot Stabilizer 23 Electronic Workstation 19" Superstructure for Knürr Elicon® 24 Mini Distributor for Knürr Elicon® 25 19" Structural Rack for Knürr Elicon®, 3 and 6 HU 26
Suspension cabinet Add-on level 11 Corners 13 Knürr Elicon® Accessories Keyboard Drawer 17 Computer Support 17 Cable Routing 18 PC Pedestal 19" Pedestal, Smaract 19" Drawer Unit 20 Mobile Drawer Unit 21 Underfit Lamp 22 Foot Stabilizer 23 Electronic Workstation 19" Superstructure for Knürr Elicon® 24 Mini Distributor for Knürr Elicon® 25 19" Structural Rack for Knürr Elicon®, 3 and 6 HU 26
Add-on level 11 Corners 13 Knürr Elicon® Accessories Keyboard Drawer 17 Computer Support 17 Cable Routing 18 PC Pedestal 18 19" Pedestal, Smaract 19 19" Drawer Unit 20 Mobile Drawer Unit 21 Underfit Lamp 22 Foot Stabilizer 23 Electronic Workstation 19" Superstructure for Knürr Elicon® 24 Mini Distributor for Knürr Elicon® 25 19" Structural Rack for Knürr Elicon®, 3 and 6 HU 26
Knürr Elicon® Accessories Keyboard Drawer 17 Computer Support 17 Cable Routing 18 PC Pedestal 18 19" Pedestal, Smaract 19 19" Drawer Unit 20 Mobile Drawer Unit 21 Underfit Lamp 22 Foot Stabilizer 23 Electronic Workstation 19" Superstructure for Knürr Elicon® 24 Mini Distributor for Knürr Elicon® 25 19" Structural Rack for Knürr Elicon®, 3 and 6 HU 26
Knürr Elicon® Accessories Keyboard Drawer 17 Computer Support 17 Cable Routing 18 PC Pedestal 18 19" Pedestal, Smaract 19 19" Drawer Unit 20 Mobile Drawer Unit 21 Underfit Lamp 22 Foot Stabilizer 23 Electronic Workstation 19" Superstructure for Knürr Elicon® 24 Mini Distributor for Knürr Elicon® 25 19" Structural Rack for Knürr Elicon®, 3 and 6 HU 26
Keyboard Drawer 17 Computer Support 17 Cable Routing 18 PC Pedestal 18 19" Pedestal, Smaract 19 19" Drawer Unit 20 Mobile Drawer Unit 21 Underfit Lamp 22 Foot Stabilizer 23 Electronic Workstation 19" Superstructure for Knürr Elicon® 24 Mini Distributor for Knürr Elicon® 25 19" Structural Rack for Knürr Elicon®, 3 and 6 HU 26
Computer Support 17 Cable Routing 18 PC Pedestal 18 19" Pedestal, Smaract 19 19" Drawer Unit 20 Mobile Drawer Unit 21 Underfit Lamp 22 Foot Stabilizer 23 Electronic Workstation 19" Superstructure for Knürr Elicon® 24 Mini Distributor for Knürr Elicon® 25 19" Structural Rack for Knürr Elicon®, 3 and 6 HU 26
Cable Routing 18 PC Pedestal 18 19" Pedestal, Smaract 19 19" Drawer Unit 20 Mobile Drawer Unit 21 Underfit Lamp 22 Foot Stabilizer 23 Electronic Workstation 19" Superstructure for Knürr Elicon® 24 Mini Distributor for Knürr Elicon® 25 19" Structural Rack for Knürr Elicon®, 3 and 6 HU 26
PC Pedestal 18 19" Pedestal, Smaract 19 19" Drawer Unit 20 Mobile Drawer Unit 21 Underfit Lamp 22 Foot Stabilizer 23 Electronic Workstation 19" Superstructure for Knürr Elicon® 24 Mini Distributor for Knürr Elicon® 25 19" Structural Rack for Knürr Elicon®, 3 and 6 HU 26
19" Pedestal, Smaract 19 19" Drawer Unit 20 Mobile Drawer Unit 21 Underfit Lamp 22 Foot Stabilizer 23 Electronic Workstation 19" Superstructure for Knürr Elicon® 24 Mini Distributor for Knürr Elicon® 25 19" Structural Rack for Knürr Elicon®, 3 and 6 HU 26
19" Drawer Unit 20 Mobile Drawer Unit 21 Underfit Lamp 22 Foot Stabilizer 23 Electronic Workstation 19" Superstructure for Knürr Elicon® 24 Mini Distributor for Knürr Elicon® 25 19" Structural Rack for Knürr Elicon®, 3 and 6 HU 26
Mobile Drawer Unit 21 Underfit Lamp 22 Foot Stabilizer 23 Electronic Workstation 19" Superstructure for Knürr Elicon® 24 Mini Distributor for Knürr Elicon® 25 19" Structural Rack for Knürr Elicon®, 3 and 6 HU 26
Underfit Lamp 22 Foot Stabilizer 23 Electronic Workstation 19" Superstructure for Knürr Elicon® 24 Mini Distributor for Knürr Elicon® 25 19" Structural Rack for Knürr Elicon®, 3 and 6 HU 26
Foot Stabilizer 23 Electronic Workstation 19" Superstructure for Knürr Elicon® 24 Mini Distributor for Knürr Elicon® 25 19" Structural Rack for Knürr Elicon®, 3 and 6 HU 26
Electronic Workstation 19" Superstructure for Knürr Elicon® 24 Mini Distributor for Knürr Elicon® 25 19" Structural Rack for Knürr Elicon®, 3 and 6 HU 26
19" Superstructure for Knürr Elicon® 24 Mini Distributor for Knürr Elicon® 25 19" Structural Rack for Knürr Elicon®, 3 and 6 HU 26
Knürr Elicon® 24 Mini Distributor for Knürr Elicon® 25 19" Structural Rack for Knürr Elicon®, 3 and 6 HU 26
Knürr Elicon® 24 Mini Distributor for Knürr Elicon® 25 19" Structural Rack for Knürr Elicon®, 3 and 6 HU 26
19" Structural Rack for Knürr Elicon®, 3 and 6 HU 26
Elicon®, 3 and 6 HU 26
_ 1
Edge Strip 27
Measuring Lead Holder 28
Knürr Elicon® Control
Console
Applications 30
Modules 31
Control Station, height-adjustable 35
Knürr Elicon® Office
Strong points 37

Knürr Elicon® Workstation Systems in Practice

Applications and Capabilities

The requirements for **modern workstation designs** are constantly increasing. And regardless of "where" you work, whether it is in a call centre, a security control station, at an electronics or programmer workstation or computer control station, the decisive criteria here is always "how".

The **optimal design** of the working environment - and this is increasingly more evident - enhances the motivation and efficiency of every individual employee. Because corporate success can only be truly realised when functionality and flexibility, quality and safety, timeless design and, needless to say, **erogonomics** result in a successfully implemented synthesis. Our workstation systems have proven to be a crucial contribution in this respect.



CON20091

38

Modules



CON20037



CON20085 Heidenhain, Traunreut

The **Knürr Elicon® workstation range** complies with all current EU guidelines for safety in the workplace for office and monitor workstations. The basic modular concept enables flexible and individual combinations. Knürr Elicon® consequently provides all the advantages of a forward-thinking end-to-end system.



DymlerChrysler, Berlin



1 CON20064



2 CON20042



3 CON20043

Knürr Elicon® Strong points

Modular construction Simple link-up of the modules

Simple link-up of the modules enables individual room planning.

Flexible working heights

Working heights optionally adjustable at 20 mm increments (can also be changed at any time) meet ergonomic requirements.

Cable management

Spacious horizontal and vertical cable ducts are component parts of the basic equipment. Convenient access to the cable duct from above through the desk and system superstructure sliding sections.

4 Cables are routed in the cable ducts using **removable covers** inside and outside on the side panels.

Providing electricity

Cable troughs and crosspieces are equipped with a cap extrusion for easy mounting of socket strips and installation components. Electricity is consequently provided to a large extent as, "individually".

Ergonomics

Keyboards are placed converiently on the fully extendable keyboard extension with ergonomically inclined, strong and stable telescopic slides.



4 CON20046



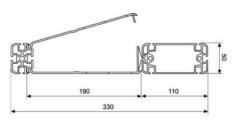
5 CON20044



6 CON20048



CON20046



CON00065

Knürr Elicon® Connector Side Panels/Closing Side Panels

Connector/closing side panels

- Vertical cable routing in the spacious cable duct
- Sheet steel cable duct covers with hinge function for easy cabling
- Mounted superstructures (rear), add-on levels, and other components
- Mounting option for additional foot stabilizer at the rear to increase stability with add-ons
- Preassembled lock strips for simple and secure worktop mounting (680-760 mm, increment 20 mm). Any work height can be set at any time simply by turning a screw.

Connector Side Panels

- Segmented cable duct cover on the outside and inside

Closing Side Panels

- Full-length cable duct cover on the outside
- Segmented cable duct cover on the inside

Variants

Type 1

- Side panel with short stabilizer for worktops with depth 700 mm

- Side panel with long stabilizer for worktops with depths 800/900/1000 mm

Material/finish

- Extruded aluminum with die cast aluminum stabilizer and head piece, antistatic powder-coated texture
- Cable duct cover: Sheet steel, rolled, antistatic powder-coated texture

Color combination

- Final digit of order number .2: Metal parts: RAL 7035 light grey
- Design elements: RAL 5003 sapphire blue Final digit of order number .9:
- Metal parts and design elements: RAL 7021 dark grey

How supplied

Preassembled modules

Knür	Knürr Elicon® Connector Side Panels							
W	Н	D	Model	Order no.	UP			
	760	650	Type 1	04.252.150.x				
	760	800	Type 2	04.252.151.x				
	1656	800	Type 2	04.253.151.x				
	2064	800	Type 2	04.253.152.x				

Knürr	Knürr Elicon® Closing Side Panels							
W	Н	D	Model	Order no.	UP			
	760	650	Type 1	04.252.160.x				
	760	800	Type 2	04.252.161.x				
	1656	800	Type 2	04.253.161.x				
	2064	800	Type 2	04.253.162.x				



CON20049

Knürr Elicon® Side Piece Cover, Full-Length Optional for external side piece

Material/Finish

- Sheet steel, rolled, antistatic powder-coat textured

Colour combination

Final digit of order number .1:

- RAL 7035 light-grey

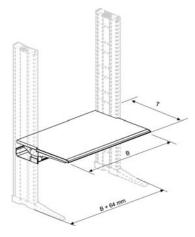
Final digit of order number .9:

- RAL 7021 dark-grey

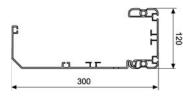
W	Н	D	Model Order no.	UP
	760		04.250.362.x	
	1656	5	04.250.364.x	
	2064	ļ	04.250.365.x	

Supply schedule

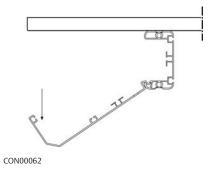
1 Side piece



CON00057



CON00061



Knürr Elicon® Working Level

- Working level designed as sliding section for convenient access to the horizontal cable duct
- The working level can be mounted at any height between two side panels and can also be varied in the height at any time
- Worktop (30 mm) with ergonomically shaped front edge
- Spacious horizontal cable duct, can be accessed via sliding worktop and folding mechanism
- Cable duct with integrated C-rail for mount-ing installation components and mounting slot for general accessories

Material / Finish

- Crosspiece: extruded aluminium, antistatic, powder-coated texture
- Support arms: sheet steel, antistatic powder-coated texture
- Worktop: three layer particle board, FP / Y E1 version, fire protection class B2
- Worktop cover: high pressure plastic laminate
- Cable duct, horizontal: sheet steel, rolled, antistatic, powder-coated texture

Colour combination

Final digit of order number .1:

- Worktop: light-grey Metal parts: RAL 7035 light-grey Final digit of order number .5:
- Worktop: beech finish
- Metal parts: RAL 7021 dark-grey

Load rating

- 1500 N (static surface load)

Standards

- DIN 68761 for worktop
- EN 438 HGS for high pressure plastic laminate
- EN 438 class HGS for coating material

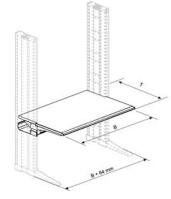
Supply schedule

- 1 Worktop
- 1 Crosspiece
- 2 Desk stabilizers
- 1 Cable duct
- 1 Detailed mounting instructions Mounting material


How supplied

Preassembled modules

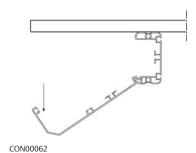
W	H D	Order no.	UP
800	700	04.252.100.x	1 unit
1200	700	04.252.101.x	1 unit
1600	700	04.252.102.x	1 unit
1800	700	04.252.103.x	1 unit
2000	700	04.252.104.x	1 unit
800	800	04.252.105.x	1 unit
1200	800	04.252.106.x	1 unit
1600	800	04.252.107.x	1 unit
1800	800	04.252.108.x	1 unit
2000	800	04.252.109.x	1 unit
800	900	04.252.110.x	1 unit
1200	900	04.252.111.x	1 unit
1600	900	04.252.112.x	1 unit
1800	900	04.252.113.x	1 unit
2000	900	04.252.114.x	1 unit
800	1000	04.252.115.x	1 unit
1200	1000	04.252.116.x	1 unit
1600	1000	04.252.117.x	1 unit
1800	1000	04.252.118.x	1 unit
2000	1000	04.252.119.x	1 unit

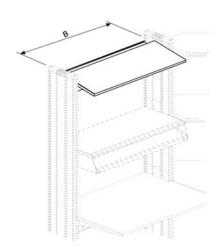


CON00057

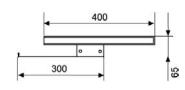


CON00061





CON00063



CON00075

Knürr Elicon® Working Level ESD version

- ESD version for discharging electrostatic charges
- Working level designed as sliding section for convenient access to the horizontal cable duct
- The working level can be mounted at any height between two side panels and can be varied in the height at any time
- Worktop (30 mm) with ergonomically shaped front edge
- Spacious horizontal cable duct, can be accessed via sliding worktop and folding mechanism
- Cable duct with integrated C-rail for mounting installation components and mounting slot for general accessories

Material / Finish

- Crosspiece: Extruded aluminium, antistatic, powder-coated texture
- Support arm: sheet steel, antistatic powder-coated texture
- Worktop: three layer particle board, FP / YE1 version, fire protection class B2
- Worktop cover: high pressure plastic laminate
- Cable duct, horizontal: sheet steel, rolled, antistatic, powder-coated texture

Colours

- Worktop: light-grey
- Metal parts: RAL 7035 light-grey

Load rating

1500 N (static surface load)

Standards

- DIN 68761 for worktop
- EN 438 HGS class for high pressure plastic laminate
- IEC 61340 electrostatics

Supply schedule

- 1 Worktop
- 1 Crosspiece
- 2 Desk stabilizers
- 1 Cable duct
- 1 Detailed mounting instructions Mounting material

How supplied

Pre-assembled modules

w	Н	D	ESD	Model Order no.	UP
800		900	•	04.272.110.1	1 unit
1200		900	•	04.272.111.1	1 unit
1600		900	•	04.272.112.1	1 unit
1800		900	•	04.272.113.1	1 unit
2000		900	•	04.272.114.1	1 unit

Knürr Elicon® Superstructure Level Standard

- For utilizing the area above the worktop as storage and functional surface with additional cabling option
- Worktop height easily adjustable
- Cable duct integrated in the crosspiece
- Tiltable 0–10°
- Worktop: 30 mm

Material / Finish

- Superstructure worktop: three layer particle board, FP/Y E1 version, fire protection class B2, melamine coated (directly coated) edge banding, ABS 3mm fine textured, matt
- Crosspiece: extruded aluminium, antistatic, powder-coated texture
- Cable duct, horizontal: sheet steel, rolled, antistatic powder-coated texture

Colour combination

Final digit of order number .1:

- Superstructure worktop: light-grey
- Metal parts: RAL 7035 light-grey Final digit of order number .5:

- Superstructure worktop: beech finish
- Metal parts: RAL 7021 dark-grey

Load rating

750 N (static surface load)

Standards

- DIN 68761 for superstructure worktop
- DIN 68765 for direct coating

Note

Caution with use in tilted state; use edge strip to prevent sliding

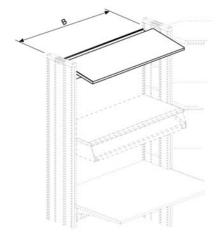
Supply schedule

1 Superstructure worktop 1 Crosspiece Mounting material

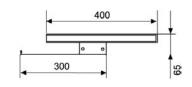
How supplied

Pre-assembled modules

W	н	D	ESD	Model	Order no.	UP
vv	п	υ	EDD	Model	Order no.	UP
800		400		standard	04.258.015.x	1 unit
1200		400		standard	04.258.016.x	1 unit
1600		400		standard	04.258.017.x	1 unit
1800		400		standard	04.258.018.x	1 unit
2000		400		standard	04.258.019.x	1 unit



CON00063



CON00075

Knürr Elicon® Superstructure Level Standard, ESD version

- ESD version for discharging electrostatic charges
- For utilizing the area above the worktop as storage and functional surface with additional cabling option
- Worktop height easily adjustable
- Cable duct integrated in the crosspiece
- Tiltable 0-10°
- Worktop thickness: 30 mm

Material / Finish

- Superstructure worktop: three layer particle board, FP / Y E1 version, fire protection class B2, melamine coated (directly coated) edge banding, ABS 3mm fine textured, matt
- Crosspiece: extruded aluminium, antistatic, powder-coated texture
- Support arms: sheet steel, antistatic powder-coated texture
- · Cable duct, horizontal: sheet steel, rolled, antistatic powder-coated texture

Colour combination

- Superstructure worktop: light-grey
- Metal parts: RAL 7035 light-grey

Standards

- DIN 68761 for superstructure worktop
- DIN 68765 for direct coating
- IEC 61340 electrostatics

Caution with use in tilted state; use edge strip to prevent sliding

Supply schedule

- 1 Superstructure worktop
- 1 Crosspiece
- Mounting material

How supplied

Pre-assembled modules

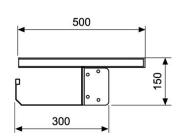
Load rating

750 N (static surface load)

W	Н	D	ESD	Model	Order no.	UP
800		400	•	standard	04.278.015.1	1 unit
1200		400	•	standard	04.278.016.1	1 unit
1600		400	•	standard	04.278.017.1	1 unit
1800		400	•	standard	04.278.018.1	1 unit
2000		400	•	standard	04.278.019.1	1 unit

CON00064

CON00037



Knürr Elicon® Superstructure Level System

- Working level designed as sliding top for convenient access to the horizontal cable duct
- For utilizing the space above the worktop as
- Stable crosspiece with spacious, folding, and consequently easily accessible cable duct
- Easy integration of system components for perfect electricity provision with C-rails and moun-
- Worktop height easily adjustable
- Can be fitted at any time with keyboard shelves
- Worktop thickness: 30 mm

Material / Finish

- Superstructure worktop: three layer particle board, FP / Y E1 version, fire protection class B2, melamine coated (directly coated) edge banding, ABS 3mm fine textured, matt
- Crosspiece: extruded aluminium, antistatic, powder-coated texture
- Support arms: sheet steel, antistatic powder-coated texture
- · Cable duct, horizontal: sheet steel, rolled, antistatic powder-coated texture

Colour combination

Final digit of order number .1:

- Superstructure worktop: light-grey
- Metal parts: RAL 5003 sapphire blue Final digit of order number .5:
- Superstructure worktop: beech finish Metal parts: RAL 7021 dark-grey

Load rating

1500 N (static surface load)

Standards

- DIN 68761 for superstructure worktop
- DIN 68765 for direct coating

Supply schedule

- 1 Superstructure
- 2 Stabilizers
- 1 Crosspiece
- 1 Cable duct Mounting material

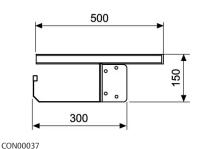
How supplied

Pre-assembled modules

W H	D	ESD	Model	Order no.	UP
800	500			04.258.025.x	1 unit
1200	500			04.258.026.x	1 unit
1600	500			04.258.027.x	1 unit
1800	500			04.258.028.x	1 unit
2000	500			04.258.029.x	1 unit



CON00064



Knürr Elicon® Superstructure Level System, ESD version

- ESD version for discharging electrostatic char-
- ges
 Working level designed as sliding top for convenient access to the horizontal cable duct
- For utilizing the area above the worktop as storage and functional surface with additional cabling option
- Stable crosspiece with spacious, folding, and consequently easily accessible cable duct
- Easy integration of system components for perfect electricity provision with C-rails and mounting slots
- Worktop height easily adjustable
- Can be fitted at any time with keyboard shelves
- Worktop thickness: 30 mm

Material / Finish

- Superstructure worktop: three layer particle board, FP / Y E1 version, fire protection class B2, melamine coated (directly coated) edge banding, ABS 3mm thick fine textured, matt
- Crosspiece: extruded aluminium, antistatic, powder-coated texture
- Support arms: sheet steel, antistatic powder-coated texture
- Cable duct, horizontal: sheet steel, rolled, antistatic, powder-coated texture

Colours

- Superstructure worktop: light-grey
- Metal parts: RAL 7035 light-grey

Load rating

1500 N (static surface load)

Standards

- DIN 68761 for superstructure worktop
- DIN 68765 for direct coating
- IEC 61340 electrostatics

Supply schedule

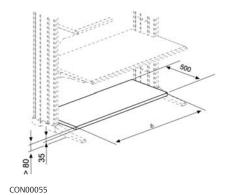
- 1 Superstructure
- 2 Stabilizers
- 1 Crosspiece
- 1 Cable duct

Mounting material

How supplied

Pre-assembled modules

W	Н	D	ESD	Model Order no.	UP
800		500	•	04.278.025.1	1 unit
1200		500	•	04.278.026.1	1 unit
1600		500	•	04.278.027.1	1 unit
1800		500	•	04.278.028.1	1 unit
2000		500	•	04.278.029.1	1 unit



Knürr Elicon® Computer Platform Fixed

- Low space requirement in the height
- Mounting height variable
- Can be upgraded at any time
- Easy mounting
- Can be mounted on the front or rear

Material / Finish

Sheet steel with reinforced extrusions on the underside, antistatic powder-coated texture

Colours

Final digit of order number .1: - RAL 7035 light-grey Final digit of order number .9:

- RAL7021 dark-grey

Load rating

1500 N (static surface load)

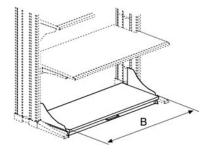
The lowest mounting position is 80 mm (min. floor clearance)

Supply schedule

1 Platform Mounting material

How supplied

W H	D	ESD w	Model	Order no.	UP
800	500	750	starr	04.258.074.x	1 unit
1200	500	1150	starr	04.258.075.x	1 unit
1600	500	1550	starr	04.258.076.x	1 unit
1800	500	1750	starr	04.258.077.x	1 unit
2000	500	1950	starr	04.258.078.x	1 unit



CON00053

10

Knürr Elicon® Computer Platform **Pull-out**

- Can be upgraded at any time Total height above floor: 110 mm
- Handle on front
- Shelf guide and pull-out stop with stable, hidden ball-bearing telescopic guide (extension: 600 mm)
- 4 Heavy-duty twin castors on the underside

Material / Finish

- Platform: three layer particle board, FP / Y E1 version, fire protection class B2, melamine coated (directly coated), edge banding, ABS 3mm, fine textured, matt
- Base unit and side pieces: sheet steel, antistatic powder-coated texture

Colour combination

Final digit of order number .2:

- Platform: light-grey Metal parts: RAL 7035 light-grey
- Design side panels: RAL 5003 sapphire blue Final digit of order number .5:
- Platform: beech finish
- Metal parts and design side panels: RAL 7021 dark-grey

Load rating

2500 N (static surface load)

Standards

- DIN 68761 for platform
- DIN 68765 for direct coating

Note

Important:

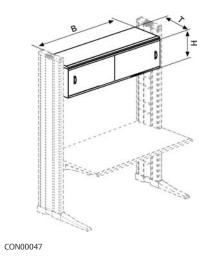
Not suitable for sustained working periods due to reduced leg space and required desk height with seated workstations. Cable management with hinged cablerouters (can be ordered separately)

Supply schedule

1 Complete computer platform Mounting material

How supplied

W	H D	ESD	w	Model	Order no.	UP
800	60	00	730	pull-out	04.258.064.x	1 unit
1200	60	00	1130	pull-out	04.258.065.x	1 unit
1600	60	00	1530	pull-out	04.258.066.x	1 unit
1800	60	00	1730	pull-out	04.258.067.x	1 unit
2000	60	00	1930	pull-out	04.258.068.x	1 unit



Knürr Elicon® Suspension Cabinet

- For mounting at any height between the side panels
- The sliding doors on smooth-running plastic guide can be locked with plunger cylinder lock

Material / Finish

- Main unit and sliding doors: three layer particle board, FP/Y E1 version, fire protection class B2, melamine coated (directly coated) edge banding, ABS 3mm fine textured, matt
- Mounting bracket: sheet steel, antistatic powder-coated texture

Colour combination

Final digit of order number .1:

- Main unit, doors and handles: RAL 7035 light-grey

Final digit of order number .5:

- Main unit and handles:
- RAL 7021 dark-grey
- Doors: beech finish

Load rating

600 N (static surface load)

Standards

- DIN 68761 for main unit and sliding doors
- DIN 68765 for direct coating

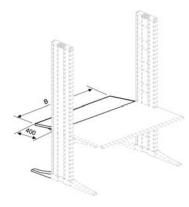
Supply schedule

1 Suspension cabinet complete with mounting bracket Mounting material

How supplied

Pre-assembled modules

FW	Н	D	W	w	h	d	Model	Order no.	UP
800	400	420	752	2x340	350	350		04.260.000.x	1 unit
1200	400	420	1152	2x540	350	350		04.260.001.x	1 unit
1600	400	420	1552	2x740	350	350		04.260.002.x	1 unit



CON00034

Knürr Elicon® Add-On Level

- For later extension of the worktop depth
- Height variable for exact adjustment to operator and hardware

Material / Finish

- Superstructure worktop: three layer particle board, FP / Y E1 version, fire protection class B2
- Worktop coating: high pressure plastic laminate
- Support bracket: sheet steel, holed, antistatic powder-coated texture

Colour combination

Final digit of order number .2:

- Add-on shelf: light-grey
 Support bracket: RAL 5003 sapphire blue
 Metal parts: RAL 7035 light-grey
- Final digit of order number .5:
- Add-on shelf: beech finish
- Metal parts and support bracket: RAL 7021 dark-grey

Load rating

750 N (static surface load)

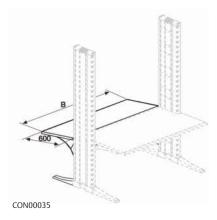
Standards

- DIN 68761 for worktop
- EN 438 HGS class for high pressure plastic laminate

Supply schedule

- 1 Add-on shelf
- 2 Support brackets 2 Foot stabilizers, short Mounting material
- How supplied

W F	l D	Model Order no.	UP
800	400	04.258.080.x	1 unit
1200	400	04.258.081.x	1 unit
1600	400	04.258.082.x	1 unit
1800	400	04.258.083.x	1 unit
2000	400	04.258.084.x	1 unit



Knürr Elicon® Add-On Level Height adjustable and tiltable

- Can be upgraded at any time
- Height variable for exact adjustment to operator and hardware
- Extremely stable construction with integrated cable trough
- Useful depth: 590 mm
- Can be delivered for desk width, 800–2000 mm
- Variable tilt adjustment without tools at increments: 0°/7.5°/15°
- Secure cable management through spacious cable trough and cable ports in the shelf

Material / Finish

- Superstructure worktop: three layer particle board, FP / Y E1 version, fire protection class B2
- Worktop coating: high pressure plastic laminate
- Support bracket: sheet steel, holed, antistatic powder-coated texture
- Crosspiece with integrated cable trough: sheet steel, antistatic powder-coated tex-

Colour combination

Final digit of order number .2:

- Support bracket: RAL 5003 sapphire blue
- Metal parts: RAL 7035 light-grey Final digit of order number .5:
- Superstructure: beech finish
- Metal parts and support bracket: RAL 7021 dark-grey

Load rating

1500 N (static surface load)

Standards

- DIN 68761 for worktop
- EN 438 HGS class for high pressure plastic laminate

Attention!

With tilted use of monitors and other components set up on the add-on level, secure against sliding by using an anti-slide restrainer, for example.

Supply schedule

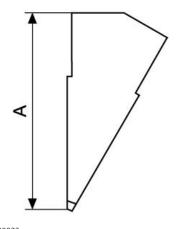
1 Complete add-on level, pre-assembled 2 Foot stabilizers, short Mounting material

How supplied

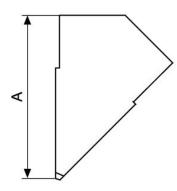
Flat-packed kit

W H	D	Model	Order no.	UP
800	600		04.258.069.x	1 unit
1200	600		04.258.070.x	1 unit
1600	600		04.258.071.x	1 unit
1800	600		04.258.072.x	1 unit
2000	600		04.258.073.x	1 unit

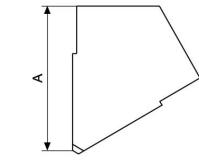
12



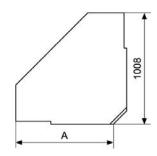
CON00023



CON00024



CON00025



CON00030

Knürr Elicon® System Components, Corners

- The ergonomically shaped front edge ensures
- optimal working conditions Height variable for exact adjustment to operator and hardware
- With support arms for direct connection to the side panels
- Spacious horizontal cable duct, can be accessed via removeable corner panel and folding mechanism
- Cable duct with integrated C-rail for mount-ing installation components and T-slot for mounting general accessories
- With side panels which can also be used as workstation end points

Material / Finish

- Crosspiece: extruded aluminium,
- Support arms: sheet steel, antistatic powder-coated texture
- Worktop: three layer particle board, FP / Y E1 version, fire protection class B2
- Cable duct, horizontal: sheet steel, rolled, antistatic powder-coated texture

- antistatic, powder-coated texture
- Worktop coating: high pressure plastic

Colour combination

Final digit of order number .1:

- Worktop: light-grey

- Metal parts: RAL 7035 light-gre
Final digit of order number .5:

- Worktop: beech finish

- Metal parts: RAL 7021 dark-grey

Load rating

1500 N (static surface load)

Standards

- DIN 68761 for worktop
- EN 438 HGS class for high pressure plastic laminate

Supply schedule

1 Corner panel

- 1 Worktop support complete with crosspiece
- 2 Stabilizers and cable duct Mounting material

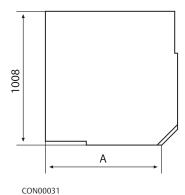
How supplied

Pre-assembled modules

Α	Model	Order no.	UP
700	30º	04.252.510.x	1 unit
800	30º	04.252.500.x	1 unit
900	30º	04.252.501.x	1 unit
1000	30º	04.252.502.x	1 unit
700	45º	04.252.511.x	1 unit
800	45º	04.252.503.x	1 unit
900	45º	04.252.504.x	1 unit
1000	45º	04.252.505.x	1 unit
700	60º	04.252.512.x	1 unit
800	60º	04.252.506.x	1 unit
900	60 ^⁰	04.252.507.x	1 unit
1000	60º	04.252.508.x	1 unit
700	90º, angled	04.252.550.x	1 unit
800	90º, angled	04.252.551.x	1 unit
900	90º, angled	04.252.552.x	1 unit
1000	90º, angled	04.252.553.x	1 unit

Beech finish / RAL 7021

.5 =



Knürr Elicon® Wall Corner Units

- ESD version for discharging electrostatic charges
- The ergonomically formed front edge ensures optimal working conditions
- Height variable for exact adjustment to operator and hardware
- With support arms for direct connection to the side panels
- Spacious horizontal cable duct, can be accessed via removeable corner panel and folding
- Cable duct with integrated C-rail for mount-ing installation components and T-slot for mounting general accessories
- With side panels which can also be used as workstation end points

Material / Finish

- Crosspiece: extruded aluminium, antistatic, powder-coated texture
- Support arms: sheet steel, antistatic powder-coated texture
- Worktop: three layer particle board, FP / Y E1 version, fire protection class B2
- Worktop coating: high pressure plastic
- Cable duct, horizontal: sheet steel, rolled, antistatic powder-coated texture

Colour combination

Final digit of order number .1:

- Worktop: light-grey Metal parts: RAL 7035 light-grey Final digit of order number .5:
- Worktop: beech finish
- Metal parts: RAL 7021 dark-grey

Load rating

1500 N (static surface load)

Standards

- FSD version
- IEC 61340 electrostatics
- DIN 68761 for worktop
- EN 438 HGS class for high pressure plastic laminate

Supply schedule

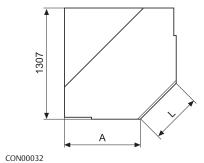
- 1 Corner panel
- 1 Worktop support complete with crosspiece
- 2 Stabilizers and cable duct
- 1 Support foot, can be set for desk heights, 680-760 mm Mounting material

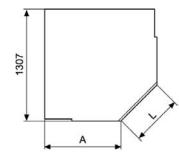
How supplied

Pre-assembled modules

W	Н	D	Α	Model	Order no.	UP
			700	90º, wall	04.252.554.x	1 unit
			800	90º, wall	04.252.555.x	1 unit
			900	90º, wall	04.252.556.x	1 unit
			1000	90º, wall	04.252.557.x	1 unit
			900 •	90º, wall	04.272.556.1	1 unit

14





CON00033

Knürr Elicon® Trapezoid Corner

- ESD version for discharging electrostatic charges
- The ergonomically formed front edge ensures optimal working conditions
- Height variable for exact adjustment to operator and hardware
- With support arms for direct connection to the side panels
- Spacious horizontal cable duct, can be accessed via removeable corner panel and folding
- Cable duct with integrated C-rail for mounting installation components and T-slot for mounting general accessories
- With side panels which can also be used as workstation end points

Material / Finish

- Crosspiece: extruded aluminium, antistatic, powder-coated texture
- Support arms: sheet steel, antistatic powder-coated texture
- Worktop: three layer particle board, FP / Y E1 version, fire protection class B2
- Worktop coating: high pressure plastic
- Cable duct, horizontal: sheet steel, rolled, antistatic powder-coated texture

Colour combination

Final digit of order number .1:

- Worktop: light-grey Metal parts: RAL 7035 light-grey Final digit of order number .5:
- Worktop: beech finish
- Metal parts: RAL 7021 dark-grey

Load rating

1500 N (static surface load)

Standards

- ESD version
- IEC 61340 electrostatics
- DIN 68761 for worktop
- EN 438 HGS class for high pressure plastic laminate

Supply schedule

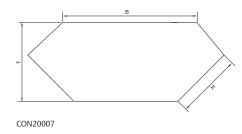
- 1 Corner panel
- 1 Worktop support complete with crosspiece
- 2 Stabilizers and cable duct
- 1 Support foot, can be set for desk heights, 680-760 Mounting material

How supplied

Pre-assembled modules

w	Н	D	Α	ESD	L	Model	Order no.	UP
			700		880	trapezoid corner	04.252.558.x	1 unit
			800		740	trapezoid corner	04.252.559.x	1 unit
			900		600	trapezoid corner	04.252.560.x	1 unit
			1000		460	trapezoid corner	04.252.561.x	1 unit
			900	•	600	trapezoid corner	04.272.560.1	1 unit
			700		880	trapezoid wall corner	04.252.562.x	1 unit
			800		740	trapezoid wall corner	04.252.563.x	1 unit
			900		600	trapezoid wall corner	04.252.564.x	1 unit
			1000		460	trapezoid wall corner	04.252.565.x	1 unit

.5 =





Knürr Elicon® Superstructure Level, Corner

- ESD version for discharging electrostatic charges
- For utilizing the area above the worktop as storage and functional surface with additional cabling option
- Worktop height easily adjustable
- Cable duct integrated in the crosspiece

Material / Finish

- Superstructure worktop: three layer particle board, FP / Y E1 version, fire protection class B2, melamine coated (directly coated) veneer, ABS 3mm, fine textured, matt
- Crosspiece: extruded aluminium, antistatic, powder-coated texture
- Cable duct, horizontal: sheet steel, rolled, antistatic powder-coated texture

Colour combination

Final digit of order number .1:

- Superstructure worktop: light-grey
- Metal parts: RAL 7035 light-grey Final digit of order number .5:
- Superstructure worktop: beech finish
- Metal parts: RAL 7021 dark-grey

Load rating

750 N (static surface load)

Standards

- ESD version
- IEC 61340 electrostatics
- DIN 68761 for superstructure worktop
- DIN 68765 for direct coating

Supply schedule

1 Superstructure worktop 1 Crosspiece

Mounting material

How supplied Pre-assembled modules

W	Н	D	ESD L	Model	Order no.	UP
824	400	495		90° angled and wall	04.258.032.x	1 unit
824	400	495	•	90° angled and wall	04.278.032.1	1 unit
1247	400	495		standard, trapezoid and wall	04.258.033.x	1 unit
1247	400	495	•	standard, trapezoid and wall	04.278.033.1	1 unit

130°



Knürr Elicon® Superstructure Level, Corner

- ESD version for discharging electrostatic charges
- For utilizing the area above the worktop as storage and functional surface with additional cabling option
- Stable crosspiece with spacious, folding, and consequently easily accessible cable duct
- Easy integration of system components for perfect electricity provision with C-rails and mounting slots
- Worktop height easily adjustable
- Can be fitted at any time with keyboard shelves

Material / Finish

- Superstructure worktop: three layer particle board, FP / Y E1 version, fire protection class B2, melamine coated (directly coated) veneer, ABS 3mm thick, fine textured, matt
- Crosspiece: extruded aluminium, antistatic, powder-coated texture
- Support arms: sheet steel, antistatic powder-coated texture
- Cable duct, horizontal: sheet steel, rolled, antistatic powder-coated texture

Colour combination

Final digit of order number .1:

- Superstructure worktop: light-grey
- Metal parts: RAL 5003 light-grey Final digit of order number .5:
- Superstructure worktop: beech finish
- Metal parts: RAL 7021 dark-grey

Load rating 1500 N (stat

1500 N (static surface load)

Standards

- ESD version
- IEC 61340 electrostatics
- DIN 68761 for superstructure worktop
- DIN 68765 for direct coating

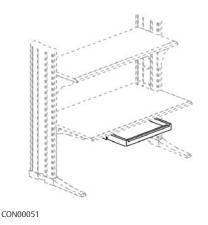
Supply schedule

- 1 Superstructure worktop
- 2 Stabilizers
- 1 Crosspiece
- 1 Cable duct
- Mounting material

How supplied

Preassembled modules

W	Н	D	ESD	Model	Order no.	UP
907	500	595		90º angled and wall	04.258.036.x	1 unit
907	500	595	•	90º angled and wall	04.278.036.1	1 unit
1330	500	595		trapez. and wall	04.258.037.x	1 unit
1330	500	595	•	trapez. and wall	04.278.037.1	1 unit



Knürr Elicon® Keyboard Drawer Width: 675 /610 mm

- The keyboard drawer creates space on your desktop
- Leg space is guaranteed in both the pushed in and the pulled out position
- Can be upgraded at any time

- Material / Finish Guides: sheet steel, powder-coated texture, light-grey
- Keyboard drawer: plastic PS-06

Colour

Coloured, light-grey

Load rating

50 N (static surface load)

Note

The keyboard drawer cannot be used with a desk width of 800 mm!

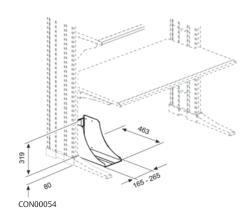
Supply schedule

1 Keyboard extension 1 Drill hole template Stopper strips Mounting material

How supplied

Flat-packed kit

٧	V	Н	D	w	h	Model	Order no.	UP
Ī	675	78	445	580	285	with lock	00.350.450.1	1 Stk
	595	43	300	540	240	without lock	00.350.451.1	1 Stk



Knürr Elicon® Computer Mounting Side

- Can be mounted on the left, right or both sides on the vertical extrusion (both inside and outside) at any height.
- Width adjústable: 165-265 mm

Material / Finish

Sheet steel, antistatic powder-coated texture

Colour combination

Final digit of order number .1:

- RAL 7035 light-grey
- Final digit of order number .2: - RAL 5003 sapphire blue
- Final digit of order number .9:
- RAL 7021 dark-grey

Load rating

250 N (static surface load)

The lowest mounting position is 80 mm (min. floor clearance)

Supply schedule

1 Computer shelf Mounting material

How supplied

W	Н	D	Model Order no. L	JP
			04 208 078 x 1	1 unit

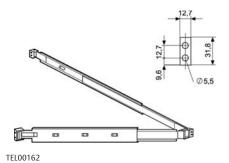


ELI00345



ELI00344

Knürr Elicon® Cable Router



- For quick and easy mounting
- Guarantees a secure cable management with no sagging or kinks
- Material / Finish
 - Sheet steel, zinc passivated
- Supply schedule 1 Hinged cable router Mounting material
- How supplied Flat-packed kit

W	Н	D	Model Order no.	UP
			00.309.108.1	1 unit



CON20090

Knürr Elicon® PC Pedestal

- With passive ventilation from the rear at the
- Full glass door and lock at the front
- Stationary with leveling feet
- With cable routing set (80 mm diameter) at the rear top for cabling in the vertical cable

Material/finish

- Main unit: Three layer particle board, FP/Y E 1 version, directly coated, fire protection class B2
- Front door: Full glass door, EMC, 6 mm, clear glass

Color combination

Final digit of order number .1:

- Main unit: Light gray
- Door: Full glass door, EMC, 6 mm, clear

Final digit of order number .5:

- Main unit: Dark grayDoor: Full glass door, EMC, 6 mm, clear glass

Supply schedule

- 1 PC pedestal Mounting material
- How supplied Preassembled

W	w	Н	h	D	d	Model	Order no.	UP
363	312	700	566	875	825	Lock (left)	00.320.520.x	1 unit
363	312	700	566	875	825	Lock (right)	00.320.521.x	1 unit

Smaract 19" Pedestal for Knürr Elicon®



CON20051

- 19" Pedestal, installation height, 12 HU
- 19" T-slot extrusion for variable mounting of installation components
- Shortened bottom on the rear metal door
- Cover panel with cable port on the rear, top
- For components in accordance with IEC 297-3

Material

- Extruded aluminium
- Corner connector, die-cast aluminium
- Covers, powder-coated texture
- Glass door: sheet steel with single safety glass panel
- Metal door: sheet steel

Model IP 20

Space solution

82% of the basic surface can be used as space for installation and cable routing

Finish

- Basic frame: polished
- Covers, front and rear doors, RAL 7035 light-grey

Tests

- Safety in accordance with EN 50298 and EN 60950
- Protective conductor/earth inaccordance with DIN VDE 0701-1
- IP test in accordance with DIN EN 60529


Supply schedule

- 1 Basic frame
- 2 Closed side panels
- 1 Shortened rear door
- 1 Cover panel with cable routing
- 2 19" Aluminium vertical extrusions, at the front, with T-slot
- 1 Earthing set
- 1 Assembly kit
- 1 Mounting instructions

Note

1 Crosspiece is required for installing the Smaract 19" pedestal for depth 900 mm

How supplied Fully assembled





CON20053

Crosspiece


Material / Finish
Sheet steel, powder-coated texture,
RAL 7035

Note
1 Crosspiece is required for installing
the Smaract 19" pedestal in Elicon

W	Н	D	Model Order no.	UP
800			04.250.650.1	1 unit
1200			04.250.651.1	1 unit
1600			04.250.652.1	1 unit
1800			04.250.653.1	1 unit
2000			04.250.654.1	1 unit

. . . .





FI 120016



CON20033



CON20034

Knürr Elicon® 19" Container 19" Accessories for technical workstation

- With side cable entry
- Fully assembled
- Adjustable support feet (0-25 mm)
- Basic frame, polished

Dimensions

Depth: 900 mm Chassis depth: 640 mm Accessories from Miracel 19" rack, d=640 mm

Colour combination

Final digit of order number .2:

- Sheet steel, powder-coated texture, RAL 7035 light-grey
- Design elements: RAL 5003 sapphire blue

Supply schedule
1 19" Container

How supplied Assembled

Note

The 19" container cannot be supplied with standard mobile plinth

W	Н	HU	Model	Order no.	UP
600	760-780	12	container, right	01.330.015.x	1 unit
600	760-780	12	container, left	01.330.016.x	1 unit
600	760-780	12	container, centre	01.330.017.x	1 unit



ELI00350



ELI00351

Front Door, 12 HU For Elicon 19" container

Glass door

- Sheet steel, 1.0 mm
- Single safety glass panel, 4.0 mm, clear

Sheet steel door

- Sheet steel, 0.75 mm

Colour combination

Final digit of order number .2

- Sheet steel, powder-coated texture, RAL 7035 light-grey
- Design elements, RAL 5003 sapphire blue

Supply schedule

1 Glass or sheet steel door 1 Design trim Mounting material

W	H HU	Model Order no.	UP
589	12	glass door 01.130.661.x	1 unit
589	12	Stahltür 01.130.559.x	1 unit

Standard model Mobile Drawer Unit **Technical data**

- Bonded main unit
- All telescopic slides enclosed
- Drawer catch
- Central locking system with exchangeable cylinder
- 1 key as stabilizer

Guides

- 1 OU material tray Single extension
- 3 OU telescopic slides Part pull-out
- 6 OU telescopic slides Full pull-out

Drawer unit model:

- 3x3 OU or
- 1x3 OU, 1x6 OU
- 1 utility tray
- At 6 OU with suspension frame

Material / finish

- Main unit and top cover: Three-layer particle board, FP/Y E1 version, directly coated, fire protection class B2

- Drawer trims and drawer handle: Plastic (PS)
- Drawer tray: Sheet steel in black
- Castor diameter, 37 mm

Dimensions

- Height, 561 mm
- Depth, 600 or 800 mm
- Width, 435 mm

Colour combination

Final digit of order number .1:

- Main unit, top cover, drawer trims and handle: Light gray Final digit of order number .2:
- Main unit, top cover and drawer trims: Light gray
- Handles: RAL 5003 sapphire blue Final digit of order number .5:
- Main unit, drawer trims and handles: RAL 7021 dark gray
- Top cover: Beech finish

Load rating

- 400 N per twin swivel castor

Standards

- Main unit and top cover: DIN 68765
- EN 438 for high pressure laminate

The mobile drawer unit T 800 is usably at Knürr Elicon® as of a work height of 720 mm.

On request:

Various drawer unit locking, with master key

Supply schedule

1 mobile drawer unit, 10 OU

How supplied

Assembled



CIC20028

Mobile Drawer Unit in ESD model Technical data

- Main unit and top cover, conductive three-layer particle board FP/Y E1 version Directly coated, fire protection class B2
- Drawer trims in wood version, threelayer particle board FP/Y E1 version Directly coated, fire protection class B2
- Drawer handle, conductive, black (PS)
- Requirements in acc. with EN 61340 and EN 438

Colour

- Main unit and front trims, light gray
- Handles: RAL 9011 black

Trials/tests in acc. with IEC 61340-5-1, EN 438 T1 + T2



W	Н	D	CRS	OU	ESD	Order no.	UP
435	561	600		1-3-3-3		00.320.500.x	1 unit
435	561	600		1-3-6		00.320.501.x	1 unit
435	561	800		1-3-3-3		00.320.502.x	1 unit
435	561	800		1-3-6		00.320.503.x	1 unit
435	561	600		1-3-3-3	•	01.366.500.1	1 unit
435	561	600		1-3-6	•	01.366.501.1	1 unit
435	561	800		1-3-3-3	•	01.366.502.1	1 unit
435	561	800		1-3-6	•	01.366.503.1	1 unit



FAP20011

Underfit LampWith integrated socket strip and on/off switch

- For glare-free, balanced lighting of the overall work surface
- Ergonomic mounting for optimum lighting conditions
- Housing with removable cover for changing illuminant
- Mains feed via GST 18 plug system
- Supply voltage: 230 V/50 Hz
- Integrated socket strip with 5 Schuko sockets
- Separated mains switch for socket strip and lights

Load rating

750 N (static surface load)

Material / Finish

 - Lamp housing of extruded aluminium, powder-coated, RAL 7035, light-grey

Supply schedule

- 1 underfit lamp with socket strip
- Mounting material

Note

For mains supply cable please order the following mains cables.

Length 2000 mm: **04.000.040.0** Length 5000 mm: **04.000.041.0**.

W H	D	Model	Order no.	UP
800		Knürr Elicon®	04.209.041.1	1 unit
1200		Knürr Elicon®	04.209.042.1	1 unit
1600		Knürr Elicon®	04.209.043.1	1 unit
1800		Knürr Elicon®	04.209.044.1	1 unit
2000		Knürr Elicon®	04.209.045.1	1 unit



ELM00058

Luminestra Underfit Lamp

- With 13 watt fluorescent tube
- With on/off rocker switch
- With 2 m connection cable and SCHUKO plug
- Complete with mounting material

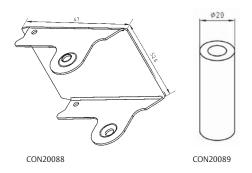
Colour White

Supply schedule

1 Luminestra lamp 2 mounting brackets Mounting material

How supplied Flat-packed kit

W	Н	D	Model	Order no.	UP
65	65	365		01.131.227.9	1 unit



Leveling Foot Adapter

- In place of standard foot stabilizer for more leg space

Material/finish
Adapter for leveling screws,
20 mm round steel,
DIN 1013, coated Fe/Zn 6-12B
Sheet steel foot cover,
powder-coated texture

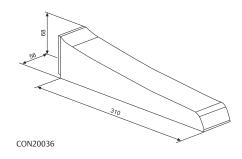
Colou

Final digit of order number .1:
- RAL 7035 light grey
Final digit of order number .9:
- RAL7021 dark grey

Supply schedule
1 adapter with foot cover

Note
Stability/anti-tilt can be impaired!

w	Н	D	Model Order no.	UP
			00.300.012.x	1 unit



Foot Stabilizer, Short

- In place of standard foot stabilizer for more leg space

Note

Stability/anti-tilt can be impaired!

Material/finish
Die cast aluminum stabilizer,
powder-coated texture

Colour

Final digit of order number .1:
- RAL 7035 light grey
Final digit of order number .9:
- RAL 7021 dark grey

W	Н	D	Model	Order no.	UP
				00.300.010.x	1 unit



Base Routing Plate

Material/finish

Sheet steel, powder-coated texture

Colour

Final digit of order number .1:
- RAL 7035 light grey
Final digit of order number .9:

- RAL 7021 dark grey

Supply schedule
1 base routing plate
2 quick connectors

Note

Serves as cable cover

W	H	D	Model	Order no.	UP
				04.252.604.x	1 unit

Knürr Elicon® as Electronics Engineer Workstation



Flexibility

- Individual combination and positioning of the functional modules/components
- Quick start-up operation with preassembled and wired structural units
- 3 Easy exchange of modules/components on the Rapomos superstructure with integrated power supply bus system, and consequently, optimum adjustment
- Variable system link-up with the extensive Elicon desk and superstructure range

1 RAP00197



2 RAP00132



3 RAP00133



4 RAP00167

Note:

You will find installation components in the current workstations for electronic engineers brochure



Einbautiefe 91 mm

1 RAP00133



2 EAP20076

Electronics Mini Distributor Rack Strong points

The Electronics Mini Distributor Rack extends the basic desk with additional installation options of electronic components up to 91 mm installation depth in the horizontal pitch raster.

Design

The Electronics Mini Distributor Rack is based on an innovative extruded aluminium extrusion.
T-slots and screw-in-slots are used for fixing trade standard installation technology.

Flexibility

Flexible use of the most varied electrical components in screw-in-slots provided for this purpose.

Electrical safety

With the antistatic powder-coated aluminium extrusion all discharge processes take place controlled. Electrical safety with front panels earthed with earthing spring strips.

Separation of data and power carrying cables with cable separator.

Reduced installation time

- Pre-wiring of electrical components through to complex complete wiring.
- Innovative plug technology reduces the 4-way bolting to 2 screw connections per horizontal pitch.



EAP20013

Mini Distributor For Knürr Elicon® Electronic Workstation

- Extruded aluminum mini distributor, powdercoated, antistatic texture.
- T-slots and screw-in-slots are used to mount trade standard installation technology.
- Front mounting of standardized 3 HU front panel sections.
- Side adapter for mounting on the Knürr Elicon® workstation system.

Material/finish

Final digit of order number .1

- Extruded aluminum, antistatic, powder-coated texture RAL 7035 light grey
- Adapter: Sheet steel, antistatic powder-coated texture, RAL 7035, light grey
 Final digit of order number .9
- Extruded aluminum, antistatic, powder-coated texture RAL 7021 dark grey

- Adapter: Sheet steel, antistatic powder-coated texture, RAL 7021, dark grey

Attention!

Empty panels must be covered with front panel sections to ensure protection against electric shock.

Supply schedule

1 mini distributor 2 mounting adapters 1 mounting instructions Mounting material

Note

You will find installation components in the Workstations for Electronic Engineers brochure

W	HP	Model	Order no.	UP
800	147		04.211.000.x	1 unit
1200	224		04.211.001.x	1 unit
1600	301		04.211.002.x	1 unit
1800	343		04.211.003.x	1 unit
2000	378		04.211.004.x	1 unit


Rapomos® Geräteträger-Aufbau Starke Argumente



1 EAP20016



1 EAP20039



2 RAP00133



3 RAP00193

1 The Knürr Rapomos® Equipment Carrier extends the basic desk with additional installation options of electronic components that are over the 91 mm installation depth in the 19" and horizontal pitch raster.

Flexibility

The Knürr Rapomos® superstructures can be easily and flexibly equipped with modular electronic components and 19" plug-in units.

- Individual combination and positioning of the functional modules/components in the equipment carrier.
- Fast start-up with preassembled and pre-wired equipment carrier units.
- Easy swap-out of modules in the Knürr Rapomos® Equipment carrier.

Electrical safety

The Knürr Rapomos® Equipment Carrier is a sheet steel construction for improved heat dissipation, shielding and electrical safety.

- Antistatic powder-coating on every level provides optimum protection of electronic components.
- All functional modules are CEcompliant and conform with the European standards concerning safety and EMC.

Mechanical safety

Additional load rating of the fully equipped 19" superstructure of max. 750N over the entire width.



FAP20014

Knürr Rapomos® 19" Stuperstructure Rack, 3 and 6 HU

- For mounting 19" equipment and 19" frames
- Superstructure rack with connection cable, approx. 2.5 m with protective contact plug
- Max. installation depth: 445 mm
- Assembly-set tilt setting of +/- 5°
- Variable height adjustment
- High load rating of the 19" superstructure per 19" plug-in unit
- Additional storage levels with high surface load capacity of 750 N
- Integrated ventilation concept for optimal cooling
- Service-friendly with easy mounting

Load rating

750 N (static surface load)

Material / Finish

Final digit of order number .1:

- Rack: sheet steel, antistatic powder-coated texture, RAL 7035, light-grey
- Perforated rear covers: antistatic powder-coated texture, RAL 7035, light-grey
- Mounting bracket, left and right: antistatic powder-coated texture, RAL 7035, light-grey

Final digit of order number .9

- Housing: sheet steel, antistatic powdercoated texture, RAL 7021, dark-grey
- Perforated rear covers: antistatic powder-coated texture, RAL 7021, dark-grey
- Mounting bracket, left and right: antistatic powder-coated texture, RAL 7021, dark-grey

Supply schedule

1 19" superstructure rack 2 mounting brackets 1 mounting instructions Mounting material

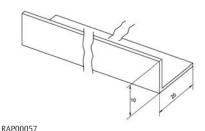
Note

You will find installation components in the current workstations for electronic engineers brochure

W	HU	Model	Order no.	UP
800	3	Knürr Elicon® 1 x 19"	04.212.001.x	1 unit
1200	3	Knürr Elicon® 2 x 19"	04.212.002.x	1 unit
1600	3	Knürr Elicon® 3 x 19"	04.212.003.x	1 unit
1800	3	Knürr Elicon® 3 x 19"	04.212.004.x	1 unit
2000	3	Knürr Elicon® 4 x 19"	04.212.005.x	1 unit
800	6	Knürr Elicon® 1 x 19"	04.212.011.x	1 unit
1200	6	Knürr Elicon® 2 x 19"	04.212.012.x	1 unit
1600	6	Knürr Elicon® 3 x 19"	04.212.013.x	1 unit
1800	6	Knürr Elicon® 3 x 19"	04.212.014.x	1 unit
2000	6	Knürr Eiicon® 4 x 19"	04.212.015.x	1 unit



EAP20018



Knürr Rapomos® Edge Strip

- Prevents equipment set up on the tilted structural rack from sliding
- Suitable for Knürr Dacobas® and Knürr Elicon®

Supply schedule
1 edge strip
Mounting material

w	H D	Model Order no.	UP
730		04.258.150.1	1 unit
1130		04.258.151.1	1 unit
1530		04.258.152.1	1 unit
1730		04.258.153.1	1 unit
1930		04.258.154.1	1 unit



FAP20014

Knürr Rapomos® Superstructure Rack For installing front panel sections

- For mounting equipment in the horizontal pitch structure
- Superstructure rack with connection cable, approx. 2.5 m with protective contact plug
- Max. installation depth: 445 mm
- Assembly-set tilt setting of +/- 5°
- Variable height adjustment
 High structural load rating for deeper plug-in units provided by support plates
- Additional storage levels with high surface load capacity of 750 N
- Integrated ventilation concept for optimal cooling
- Service-friendly with easy mounting

Load rating

750 N (static surface load)

Material / Finish

Final digit of order number .1:

- Rack: sheet steel, antistatic powder-coated texture, RAL 7035, light-grey
- Perforated rear covers: antistatic powder-coated texture, RAL 7035, light-grey

- Mounting bracket, left and right: antistatic powder-coated texture, RAL 7035, light-grey Final digit of order number .9
- Rack: sheet steel, antistatic powder-coated texture, RAL 7021, dark-grey
- Perforated rear covers: antistatic powdercoated texture,
- RAL 7021, dark-grey
- Mounting bracket, left and right: antistatic powder-coated texture, RAL 7021, dark-grey

Supply schedule

1 superstructure rack for front panel sections 2 mounting brackets 1 mounting instructions Mounting material

You will find installation components in the current workstations for electronic engineers brochure

HP	Model	Order no.	UP
133	Knürr Elicon®	04.212.021.x	1 unit
210	Knürr Elicon®	04.212.022.x	1 unit
294	Knürr Elicon®	04.212.023.x	1 unit
329	Knürr Elicon®	04.212.024.x	1 unit
371	Knürr Elicon®	04.212.025.x	1 unit
2 x 133	Knürr Elicon®	04.212.031.x	1 unit
2 x 210	Knürr Elicon®	04.212.032.x	1 unit
2 x 294	Knürr Elicon®	04.212.033.x	1 unit
2 x 329	Knürr Elicon®	04.212.034.x	1 unit
2 x 371	Knürr Eiicon®	04.212.035.x	1 unit
	133 210 294 329 371 2 x 133	133 Knürr Elicon® 210 Knürr Elicon® 294 Knürr Elicon® 329 Knürr Elicon® 371 Knürr Elicon® 2 x 133 Knürr Elicon® 2 x 210 Knürr Elicon® 2 x 294 Knürr Elicon® 2 x 329 Knürr Elicon®	133 Knürr Elicon® 04.212.021.x 210 Knürr Elicon® 04.212.022.x 294 Knürr Elicon® 04.212.023.x 329 Knürr Elicon® 04.212.024.x 371 Knürr Elicon® 04.212.025.x 2 x 133 Knürr Elicon® 04.212.031.x 2 x 210 Knürr Elicon® 04.212.032.x 2 x 294 Knürr Elicon® 04.212.033.x 2 x 329 Knürr Elicon® 04.212.034.x



RAP00097



RAP00168

Measuring Line Holder

- Measuring lead holder for clear and orderly hanging of cables and instrument leads
- Version for fixing on wall or desk
- Suitable for taking approx. 40 measuring/instrument leads

Technical data

- Lead holder length: 122 mm
- Mounting panel: 60x43 mm
- Mounting holes: Ø 6 mm

Supply schedule


1 measuring lead holder

W	H	D	Model Order no.	UP
			06 101 315 1	1 unit



Knürr Elicon[®] Control Console

30 to 33



Knürr Elicon® Control Console

Applications and Capabilities



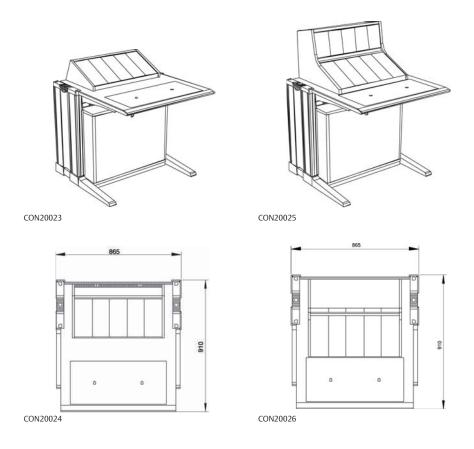
The migration of PC technology to control stations and measurement consoles for controlling and monitoring work results in the ever increasing deployment of Knürr Elicon® products. The most simple integration of technology conceivable, flexibility and future-orientation, regardless of whether CRT or TFT monitors are utilised. Leg space across the entire width and on request design of free-form worktops make Elicon the perfect control station in 24-hour operation environments.



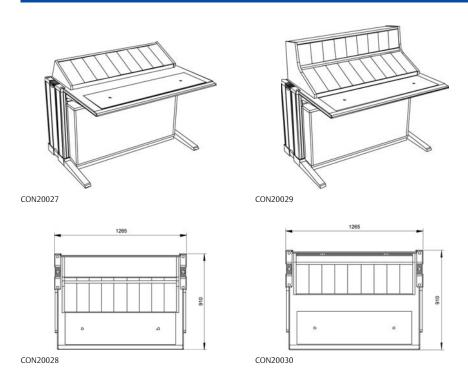
CON20058

Knürr Elicon® Control Console

Knürr Elicon® computer control console workstation, width, 800 mm



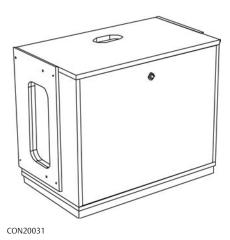
Knürr Elicon® Computer Control Console Workstation Width, 1200 mm



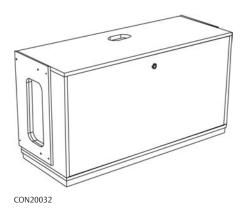
Knürr Elicon® Control Console Technical pedestals

- 19" Pedestal can be mounted between the vertical extrusions: W 680 mm / 1080 mm, suitable for desk widths: 800 mm / 1200 mm
Depth: 450 mm; installation depth: 287 mm
Free space for cable at the rear: 30 mm
With cable port in the side panel, left and right in the vertical cable duct
19" Extrusions offset by 90 mm at the front
Removeable rear panel, with press stud
Removeable front panel, with press stud
Cutout on top
Installation height, 12 HU
Without chassis rails, without shelves

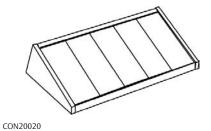
Technical pedestal for desk width, 800 mm



Technical pedestal for desk width, 1200 mm

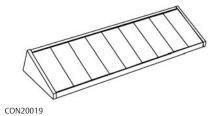


Console Add-On "Control Level", W 800



- Width, approx. 745 mm
- Total width of the modular panels mounting, 600 mm
- Console \bar{c} an be screwed to the worktop
- Width: approx. 745 / 1145 mm
- Front panels mounted with clamping mechanisms
- Front panels height, 300 mm
- Console mounting with control level
- Brush strip on rear
- Without modular panels

Console Add-On "Control Level", W 1200



- Width, approx. 1145 mm
- Total width of the modular panels mounting, 1080 mm

Console Add-On "Control and Display Level", W 800



- Width, approx. 745 mm
- Total width of the modular panels mounting, 600 mm
- Console can be screwed to the worktop
- Width: approx. 745 / 1145 mm
- Front panels mounted with clamping mechanisms
- Front panels height, 300 / 180 mm
- Rear panel removable
- Console structure with control and display level
- Brush strip on rear
- Without modular panels

Console Add-On "Control and Display Level", W 1200



- Width, approx. 1145 mm
- Total width of the modular panels mounting, 1080 mm



Knürr Elicon[®] Control Station

Height-adjustable

35





CON20014



CON20063



Elicon Control Station Height-adjustable

1. Advantages through height adjusting

- Changes between sitting and standing positions
- Worktop height adjustment to the respective work purpose
- Dynamic working conditions
- The workstations are available in widths: 800, 1200, 1600 and 1800 mm; side panel, H 1249 mm

2. Setting range

- Workplace guidelines and standards require sit/stand workstations to have a setting range of at least 440 mm (680 mm – 1120 mm). Our spindle stroke system has a setting range of 500 mm; this results in an adjustable range of 680 mm - 1180 mm

3. Drive

- Our electronic workstation height adjustment detects the different weights and synchronizes the drive at "always level".
- The stroke is 37 mm/sec.
- Fully driven out in 13.5 sec.
- Pleasant drive sound
- Two fixed heights programmable > personal assignment of the respective ideal position of the user

- Miniaturization makes the drive practically invisible
- Synchronized control in small switching unit in the cable duct
- Control console in the access area under the worktop
- Operating time, 6 min/hour and 2 minutes permanent
- 1500 N (max. surface load)

Note

Model available on request with short side panels!

Further worktop solutions possible

Ergonomic and robust desktop edge

- Warm synthetic materials ensure a pleasant surface temperature to positively influence the user's sensation and perception on touching and seeing the surface
- Knürr guarantees long lifecycles by using resistant and robust materials

W	Н	D	Model	Order no.	UP
800	1249	800	Sit/stand workstation	04.204.010.x	1 unit
1200	1249	800	Sit/stand workstation	04.204.011.x	1 unit
1600	1249	800	Sit/stand workstation	04.204.012.x	1 unit
1800	1249	800	Sit/stand workstation	04.204.013.x	1 unit
800	1249	900	Sit/stand workstation	04.204.015.x	1 unit
1200	1249	900	Sit/stand workstation	04.204.016.x	1 unit
1600	1249	900	Sit/stand workstation	04.204.017.x	1 unit
1800	1249	900	Sit/stand workstation	04.204.018.x	1 unit




Knürr Elicon® Office Office range 37 to 39



Knürr Elicon® Office Strong points



CON20086



CON20056

- The ideal supplement to the Knürr Elicon® computer control station or Knürr Elicon® control console.
- The office elements of the Knürr Elicon® product line are the perfect supplement for computer control stations and control consoles or they can be used as independent office equipment.
- This product meets all international requirements for ergonomically formed monitor workstations. The two desk depths, 800 mm and 900 mm, and the height adjustment at increments of 20 from 680 to 760 mm enable an optimal adjustment for both the employees and the different monitor sizes.
- The integrated, standard version horizontal cable duct enables tidy, orderly cable routing. And of course, a cable duct is also included with the corners.
- Adapting TFT monitors and accessories via functional rail with workstation superstructure. Three different widths are available.



CON20011

Knürr Elicon® Office Side Piece

- Preassembled lock strips for simple and secure mounting of the work levels (680 - 760 mm, increment 20 mm). Can be set at any work height, at any time, simply by turning a screw.

Material / Finish

- Extruded aluminium with diecast aluminium stabilizer and head piece, antistatic powder-coated texture
- Cover: plastic ABS

Colour combination

Final digit of order number .2:

- Metal parts: RAL7035 light-grey Design elements: RAL 5003 sapphire blue Final digit of order number .9:
- Metal parts and design elements: RAL 7021 dark-grey

Supply schedule

1 Side piece

How supplied Pre-assembled modules

H	D	Model	Order no.	UP
665	800/900		04.261.150.x	1 unit



CON20012

Knürr Elicon® Office Work Level

- The work levels can be mounted at any height between two side pieces and can be varied in the height at any time
- Worktop with ergonomically formed front edge
- · Crosspiece with cable trough

Load rating

750 N (static surface load)

Standards

- DIN 68761 for worktop
- EN 438 HGS class for high pressure plastic laminate

Material/ Finish

- Crosspiece: extruded aluminium,
- antistatic, powder-coated texture
- Support arm: sheet steel, antistatic powder-coated texture
- Worktop: three layer particle board, FP/Y E1 version, fire protection class B2
- Cable duct, horizontal: sheet steel, rolled, antistatic powder-coated texture

Colour combination

Final digit of order number .1:

- Worktop: light-grey
- Metal parts: RAL7035 light-grey Final digit of order number .5:
- Worktop: beech finish
- Metal parts: RAL 7021 dark-grey

Supply schedule

- 1 Worktop
- 1 Crosspiece
- 2 Support arms
- 1 Cable duct
- 1 Mounting instructions

How supplied

Pre-assembled modules

W	Н	D	Model Order no.	UP
800		800	04.263.100.x	1 unit
1200		800	04.263.101.x	1 unit
1600		800	04.263.102.x	1 unit
800		900	04.263.105.x	1 unit
1200		900	04.263.106.x	1 unit
1600		900	04.263.107.x	1 unit

Overall width per individual desk: W + 64 mm



CON20013

Knürr Elicon® Office Corner

- The ergonomically shaped front edge en-sures optimal working conditions
- Height variable for exact adjustment to operator and hardware
- With support arms for direct connection to the side pieces
- Crosspiece with integrated cable trough

Load rating

750 N (static surface load)

Standards

- DIN 68761 for worktop
- EN 438 HGS class for high pressure plastic laminate

Material/Finish

- Crosspiece and cable duct: sheet steel, antistatic powdercoated texture
- -Worktop: three layer particle board, FP/Y E1 version, fire protection class B2

Colour combination

Final digit of order number .1:

- Worktop: light-grey
- Metal parts: RAL7035 light-grey Final digit of order number .5:
- Worktop: beech finish
- Metal parts: RAL 7021 dark-grey

Supply schedule

- 1 Worktop
- 1 Crosspiece
- 1 Mounting instructions
- 1 Support foot with 90° corner, wall

How supplied

Pre-assembled modules

w	Н	D	Model	Order no.	UP
		800	90° diagonal corner	04.263.110.x	1 unit
		800	90° wall corner	04.263.111.x	1 unit
		900	90° diagonal corner	04.263.112.x	1 unit
		900	90° wall corner	04.263.113.x	1 unit

Knürr system solutions in the world of information and network technology are part of an adaptive architecture from Emerson Network Power, which flexibly adapts to changes concerning security, high-density and all associated capacities. Companies are provided sustainable and long-term benefits from the high IT availability, operative flexibility and impressive reduction in investment and operating costs.

The Knürr Technical Furniture business unit develops, produces and distributes technical workstation systems for control consoles, operation control centers and electronics labs, as well as mobile equipment carriers for the automotive and medical technology industries.

Knürr AG is recognized around the world as one of the leading developers, manufacturers and distributors of rack and enclosure platforms in the indoor and outdoor area, including all relevant active/passive components in 19" construction and the technologies associated with it. Knürr is part of Emerson Network Power.

Knürr is certified in accordance with EN ISO 9001 and EN ISO 14001, and its quality management continuously guarantees the highest standards in all areas of the company.

Knürr AG Global Headquarters

Mariakirchener Straße 38 94424 Arnstorf • Germany Tel. +49 (0) 87 23 / 27 - 0 info@knuerr.com

Knürr Technical Furniture GmbH **Business Unit**

Hauptstraße 35 Fax +49 (0) 87 23 / 28 - 138

Local contacts, please visit: www.technical-furniture.com

While every precaution has been taken to ensure accuracy and completeness in this literature, Knürr AG assumes no responsibility, and disclaims all liability for damage resulting from use of this information or for any errors or omissions.

©2010 Knürr AG. All rights reserved throughout the world Specifications subject to change without notice.

All names referred to are trademarks or registered trademarks of their respective owners.

®Knürr and the Knürr logo are registered trademarks

Emerson Network Power

The global leader in enabling business-critical continuity

AC Power Systems

DC Power Systems

Embedded Power Connectivity Integrated Cabinet Solutions

Outside Plant

Precision Cooling Services

Power Switching & Controls

EmersonNetworkPower.com

Site Monitoring

Surge & Signal Protection Rack & Enclosure Systems

Knürr logo, Emerson Network Power and the Emerson Network Power logo are trademarks and service marks of Emerson Electric Co. ©2010 Emerson Electric Co.

Knürr Mobile Equipment Carriers Universal Trolley Systems Ergonomic, Modular, Future-Proof









Knürr Mobile Equipment Carriers

Mobility In Practice Modular standard solutions	2
Knürr DacoMobile®	
Strong points	4
Basic configurations	6
Basic frame	8
Modules	9
Knürr MetraMobil®	
Strong points	17
Basic configurations	18
Modules	20
Knürr EliMobil®	
Strong points	23
Basic configurations	25
Basic frame	29
Modules	29
Knürr ServoMobil®	
Strong points	32
Basic configuration	33
Knürr WerkstattMob	oil®
Strong points	34
Basic configurations	35
Modules	37
Accessories	
Knürr MetraMobil®	
Knürr DacoMobile®	
Knürr EliMobil®	38
Individual solutions	
OEM	12

Mobility In Practice

Modular Standard Solutions

Whether it be the workshop area, electronics lab, in the office or in medical technology applications – our extensive standard range provides diverse solutions for the safe and secure mobility of valuable equipment.

Our modular designs enable versatile trolley configurations, immediately or at any time later on.

For demanding anti-static environments Knürr provides various trolley systems – ranging from robust transport trolleys through to the fully equipped measurements and diagnostics trolley.

Ergonomic details also simplify daily tasks in a wide range of environments.

An extensive range of accessories supplements Knürr's mobile equipment carriers as requested by the customer: Flat screen holders, anti-static castors, isolating transformers and leakage detectors, cable routing elements and all kinds of accessories for the medical sector.











MOB 00408 MOB20026 MET 20000

Knürr DacoMobile® Strong points



MOB00274



MOB00266



MOB00273



MOB00272

Stability

- Total load rating of up to 2100 N
- Worktops each with up to 800 N load rating
 High stability with low-lying centre of gravity
- Torisional strength with stable aluminium extrusions on die-cast aluminium stabilizers and crosspiece of sheet steel
- Optimal stability for equipment set up in the trolley with raised edges all around the worktop

Convenience

- Optimisation of operation with additional module components, such as
- Cable duct
- Rear panel
- Euro mains distributor
- Master switch
- Socket strip
- Ergonomically optimal adjustment with
- Keyboard extension with side mouse table
- Tiltable shelves
- Pull-out shelves
- Effortless management of obstacles and uneven floors with Ø
 125 mm large smooth-running castors
- Positioning with 2 lockable castors
- No marks and scratches on the doors, panels and fittings due to the integrated plastic impact protection

Variability

- Sheet steel and ESD model components
- Modular designs enable numerous individual models
- Versatile applications ranging from the simple storage trolley to the complex medical trolley
- Simple and quick adjustment without special tools



MOB20051

Knürr DacoMobile® system components **Technical data**

- Modules can be installed in 50 mm increments
- Smooth-running castors, Ø 125 mm, two with stoppers

Material

Basic rack consists of:

- Extrusions: extruded aluminum
- Rockers: die-cast aluminum
- Crosspiece: sheet steel Worktop: sheet steel or plastic Other modules: combination of plastic with sheet steel and laminated sheet or sheet steel

Finish

Metal parts: powder-coated Laminated sheet: fine-textured

Plastic parts: coated texture

Color

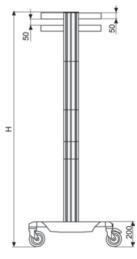
Extrusions, rockers, castors: RAL 5003, sapphire blue or RAL 7021 antistatic Modules: RAL 7035, light gray Antistatic castors: black

Maximum static load rating

Per basic rack: 2,100 N Per castor: 750 N Surface load per worktop: up to 800 N

How supplied

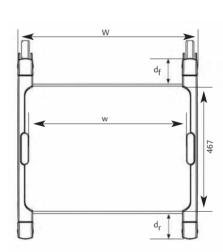
Fully assembled



MOB20035

above.

Installation position of the Knürr DacoMobile® elements in 50 mm increments, measured from



MOB20076

	h _b	
0125	D D	
~	υ	

MOB20077

W (mm)	596	696	863
w (mm)	496	596	763

 $D = 680 \, \text{mm}$

 $h_b = 120 \, mm$

 $d_f = 97 \, \text{mm}$

 $d_r = 97 \, \text{mm}$

Area of application - Mobile 19" technology

Ready configured mobile equipment carriers for the most varied applications in the 19" technology area.



Knürr DacoMobile® 19"

Color RAL 5003, sapphire blue / RAL 7035 light-grey

How supplied
Part assembled

Supply schedule
1 Basic rack

1 Cross extrusion 2 19" Extrusions

Installation heights, 30, 33, 36, 39 HU 10 Chassis runners

TO Chassis runners

W	Н	HU/U	Model Order no.	UP
	1595	30	01.316.014.2	1 unit
	1730	33	01.316.015.2	1 unit
	1865	36	01.316.016.2	1 unit
	2000	39	01.316.019.2	1 unit

MOB00402



MOB00336

Knürr DacoMobile® Chassis Runner Set For mounting 19" equipment

Material
Sheet steel, zinc passivated

Supply schedule 2 Chassis runners Mounting material Dimensions Length: 200 mm Thickness: 2 mm Angle: 44 x 50 mm

W	Н	D	Model	Order no.	UP
				01.316.026.7	1 unit



MOB00395

Knürr DacoMobile® 1515

Material

Worktops – plastic Sliding handle(s) – aluminum extrusion Base unit crosspiece – sheet steel

DimensionsHeight – 1,515 mm

Color

RAL 5003, sapphire blue / RAL 7035, light gray

Supply schedule

1 basic rack 1 worktop with 2 handles

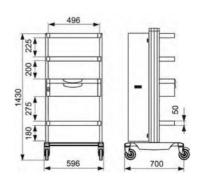
3 worktops How supplied

Partially assembled

W	H	D	w	Model	Order no.	UP
596	1515	700	496		00.106.526.2	1 unit
696	1515	700	596		00.106.626.2	1 unit
863	1515	700	763		00.106.826.2	1 unit



MOB00408



MOB00391

Mobile Measuring and Analysis Station 1 The secure complete solution from one source

- Antistatic castors
- With isolating transformer on request
- With or without integrated master switch

Configuration 1

- Contact and privacy screen with rear panel
 easily to remove (can also be screwed tight on request)
- With Euro mains distributor
- With master switch
- Full electrical wiring

Material

Worktops – plastic Sliding handle(s) – aluminum extrusion Base unit crosspiece – sheet steel Drawer module – plastic and coated compressed particle board

Dimensions

Height – 1,430 mm Total width – 596 mm Useable width – 496 mm Depth – 700 mm

Color combination

RAL 7035, light gray / RAL 9011, graphite black

Supply schedule

1 basic rack

2 worktops

1 worktop with handle

1 extension board

1 drawer with master switch

1 Euro mains distributor

10-piece with 5 m power supply lead

1 rear panel

How supplied Fully assembled

w	Н	D	Model	Order no.	UP
496	1430	700		00.128.525.1	



MOB20010

Mobile Measuring and Analysis Station 2

Color combination

Worktop, RAL 7035, light gray Extrusions and stabilizer, RAL 5003, sapphire blue

Castor – Ø 125 mm

Load rating

Basic rack: 2,100 N Per castor: 750 N Surface load per worktop: 800 N

Material / Finish

Basic rack consists of:

- Extrusions: extruded aluminum

 Rockers: die-cast aluminum, powdercoated; crosspiece: sheet steel, powder-coated

Worktops – plastic

Sliding handle(s) – aluminum extrusion Base unit crosspiece – sheet steel

Supply schedule

1 basic rack

1 worktop with handle

1 drawer

1 worktop (no handle)

How supplied

Assembled

W	w	H	D	d	Model	Order no.	UP
696	596	860	700	490		00.115.618.2	

MOB20034

Knürr DacoMobile® Basic Rack

Finish

Standard finish: Vertical extrusions, die-cast aluminum rockers RAL 5003, sapphire blue Crosspiece, bottom cover RAL 7035, light gray Castors, impact protection caps RAL 5003, sapphire blue

ESD finish:

Vertical extrusions, die-cast aluminum rockers RAL7021 dark grey, anti-static Crosspiece, bottom cover RAL 7035, light gray, antistatic Antistatic castors, impact protection caps, black

Supply schedule

- 1 bottom cover with crosspieces made of sheet steel
- 2 die-cast aluminum rockers with plastic impact protection caps
- 4 smooth-running castors Ø 125 mm, 2 with snib
- 2 vertical aluminum extrusions with threaded strips for mounting the plastic modules and caps

Design your own individual equipment carrier as follows:

- 1. Choose ESD or sheet steel
- 2. Select a width
- 3. Select the height of the basic rack
- 4. Pick out modules (bear widths in mind)



MOB00333

W	w	H	ESD Order no.	UP
596	496	750	00.101.505.2	1 unit
696	596	750	00.101.605.2	1 unit
863	763	750	00.101.805.2	1 unit
696	596	750	• 00.101.615.9	1 unit
863	763	750	• 00.101.815.9	1 unit
596	496	860	00.102.505.2	1 unit
696	596	860	00.102.605.2	1 unit
863	763	860	00.102.805.2	1 unit
696	596	860	• 00.102.615.9	1 unit
863	763	860	• 00.102.815.9	1 unit
596	496	1120	00.103.505.2	1 unit
696	596	1120	00.103.605.2	1 unit
863	763	1120	00.103.805.2	1 unit
696	596	1120	• 00.103.615.9	1 unit
863	763	1120	• 00.103.815.9	1 unit
596	496	1515	00.104.505.2	1 unit
696	596	1515	00.104.605.2	1 unit
863	763	1515	00.104.805.2	1 unit
696	596	1515	• 00.104.615.9	1 unit
863	763	1515	• 00.104.815.9	1 unit
596	496	1915	00.105.505.2	1 unit
696	596	1915	00.105.605.2	1 unit
863	763	1915	00.105.805.2	1 unit
696	596	1915	• 00.105.615.9	1 unit
863	763	1915	• 00.105.815.9	1 unit



MOB20015

MOB20057



MOB20059

Knürr DacoMobile® Rear Panel

Easy mounting Two handles make removal so much easier

Material Sheet steel, powder-coated RAL 7035, light gray, antistatic Supply schedule
1 rear panel
2 handles
Mounting material

w	Н	D	d	Model Order no.	UP
496	1120			00.117.513.1	1 unit
596	1120			00.117.613.1	1 unit
763	1120			00.117.813.1	1 unit
496	1515			00.117.514.1	1 unit
596	1515			00.117.614.1	1 unit
763	1515			00.117.814.1	1 unit
496	1915			00.117.515.1	1 unit
596	1915			00.117.615.1	1 unit
763	1915			00.117.815.1	1 unit

Knürr DacoMobile® Cable Duct Large

With practical hinged cover with two quick connectors Separate cable routing via mounting strip Cable exit via sealing lips at any height Can be mounted left or right Material
Sheet steel, powder-coated
RAL 7035, light gray, antistatic
ESD: RAL 7021, dark gray, antistatic

Supply schedule
1 cable duct
Mounting material

W H	D	w	ESD	Order no.	UP
750				00.118.012.1	1 unit
860				00.118.013.1	1 unit
1120				00.118.014.1	1 unit
1515				00.118.015.1	1 unit
1915				00.118.016.1	1 unit
750			•	00.118.212.9	1 unit
860			•	00.118.213.9	1 unit
1120			•	00.118.214.9	1 unit
1515			•	00.118.215.9	1 unit
1915			•	00.118.216.9	1 unit

Knürr DacoMobile® Cable Duct Small

For front mounting on the vertical extrusions of the Knürr DacoMobile® Basic Rack

Color Standard: RAL 7035, light gray ESD: RAL 7021, dark gray Supply schedule
1 cable duct extrusion
Cover extrusions
Mounting material

W F		D	w	ESD	Order no.	UP
75	0				00.118.112.1	1 unit
86	0				00.118.113.1	1 unit
112	0.				00.118.114.1	1 unit
151	5				00.118.115.1	1 unit
191	5				00.118.116.1	1 unit
75	0			•	00.118.312.9	1 unit
86	0			•	00.118.313.9	1 unit
112	0.			•	00.118.314.9	1 unit
151	5			•	00.118.315.9	1 unit
191	5			•	00.118.316.9	1 unit



Knürr DacoMobile® Castor Set

Load capacity: 750 N per castor – ø 125 mm

Standard castors: RAL 5003, sapphire blue ESD: Black

Supply schedule 4 smooth-running castors 2 with snib

w	Н	D	Model Order no.	UP
			Standard 00.128.965.2	1 Stk
			FSD 00.128.975.9	1 Stk



MOB20071

Knürr DacoMobile® Worktop

Plastic, painted, with sliding handle made of extruded aluminum or sheet steel, powder-coated

RAL 7035, light gray ESD (sheet steel version only): RAL 7035, light gray, antistatic Supply schedule 1 worktop Mounting material

Note

Please order anti-slide mats separately.



MOB00342 version: plastic

w	H D	Model	ESD	Order no.	UP
496		Plastic, no handle		00.107.506.1	1 unit
596		Plastic, no handle		00.107.606.1	1 unit
763		Plastic, no handle		00.107.806.1	1 unit
496		Plastic, 1 handle		00.108.506.1	1 unit
596		Plastic, 1 handle		00.108.606.1	1 unit
763		Plastic, 1 handle		00.108.806.1	1 unit
496		Plastic, 2 handles		00.109.506.1	1 unit
596		Plastic, 2 handles		00.109.606.1	1 unit
763		Plastic, 2 handles		00.109.806.1	1 unit
596		Sheet steel		00.101.630.1	1 unit
763		Sheet steel		00.101.830.1	1 unit
596		Sheet steel	•	00.101.640.1	1 unit
763		Sheet steel	•	00.101.840.1	1 unit



MOB20070

Knürr DacoMobile® Worktop Handle

For sheet steel worktops Can be mounted from front and/or rear

Material Sheet steel Aluminum extrusion sliding handle RAL 7035, light gray ESD: RAL 7021, dark gray, antistatic

Supply schedule 1 handle 2 mounting brackets Mounting material

w	Н	D	Model	ESD	Order no.	UP
596					00.101.050.1	1 unit
763					00.101.060.1	1 unit
596				•	00.101.150.1	1 unit
763				•	00.101.160.1	1 unit



MOB20063

Knürr DacoMobile® Cross Extrusion

For cross-bracing the basic rack with heavy components or with high trolleys

Material

Aluminum extrusion, powder-coated or sheet steel, powder-coated antistatic

Color

Standard: RAL 5003, sapphire blue ESD: RAL 7021, dark gray, antistatic

Supply schedule

1 cross extrusion Mounting material

w	Н	D	w	Model	ESD	Order no.	UP
496				Alu extrusion		00.122.500.2	1 unit
596				Alu extrusion		00.122.600.2	1 unit
763				Alu extrusion		00.122.800.2	1 unit
596				Sheet steel	•	00.122.611.9	1 unit
763				Sheet steel	•	00.122.811.9	1 unit



MOB00422

Knürr DacoMobile® Extension Board

As writing board or equipment shelf

Material

Side panels – plastic Extension board – sheet steel Colo

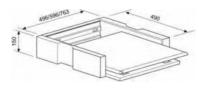
RAL 7035, light gray Tray handle, RAL 5003, sapphire blue

Supply schedule
1 extension board
Mounting material

w	Н	D	d	Order no.	UP
596				00.125.615.2	1 unit
763				00.125.815.2	1 unit



MOB20010



MOB00418

Knürr DacoMobile® Keyboard Extension Open at the top – mouse table included

With folding mouse table

Materia

Side panels – plastic Extension board, mouse table – sheet steel Color

RAL 7035, light gray Tray handle, RAL 5003, sapphire blue

Note

Where required, also order a module for covering

w	Н	D	d	Model	Order no.	UP
596				No lock	00.127.605.2	1 unit
763				No lock	00.127.805.2	1 unit
596				With lock	00.127.606.2	1 unit
763				With lock	00.127.806.2	1 unit



MOB20050

Knürr DacoMobile® Keyboard Extension

ESD or standard version Extension board with telescopic slides Mouse table can be moved to the left or right

Material

Sheet steel, powder-coated Tray handle – plastic

Color

Extension board, mouse table: RAL 7035, light-grey, antistatic Standard tray handle, RAL 5003, sapphire blue ESD handle, black

Supply schedule

1 keyboard extension, open, with mouse table Mounting material

w	Н	D	t	ESD	Order no.	UP
596					00.125.625.2	1 unit
763					00.125.825.2	1 unit
596				•	00.125.630.1	1 unit
763				•	00.125.830.1	1 unit



MOB20074

Knürr DacoMobile® Keyboard Extension Closed

ESD or standard version Closed sheet steel main unit Main unit cover with depression for optional anti-slide mats Extension board with telescopic slides Mouse table can be moved to the left or right with or without lock

Material

Sheet steel, powder-coated Tray handle – plastic

Color

Main unit, extension board, mouse table: RAL 7035, light-grey, antistatic Standard tray handle, RAL 5003, sapphire blue ESD handle, black

Supply schedule

1 keyboard extension, closed, with mouse table Mounting material

w	Н	D	w	Model	ESD	Order no.	UP
596				With lock		00.127.616.2	1 unit
763				With lock		00.127.816.2	1 unit
596				With lock	•	00.127.626.1	1 unit
763				With lock	•	00.127.826.1	1 unit
596				No lock		00.127.615.2	1 unit
763				No lock		00.127.815.2	1 unit
596				No lock	•	00.127.625.1	1 unit
763				No lock	•	00.127.825.1	1 unit



MOB00210

496	596/763	_	490
150			
+			23

MOB00423

Knürr DacoMobile® Open Shelf

With removable rear panel

Material

Side panels – plastic; rear panel – aluminum extrusion, powder-coated

Color

RAL 7035, light gray, antistatic

Supply schedule
1 open shelf

Mounting material

Note

Where required, also order a module for covering

w	Н	D	t	Model Order no.	UP
496	150	490		00.111.500.1	1 unit
596	150	490		00.111.600.1	1 unit
763	150	490		00.111.800.1	1 unit



MOB00407

With removable rear panel

Open at the top

Material

Side panels - plastic; rear panel aluminum extrusion, powder-coated

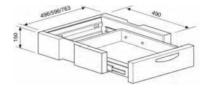
Knürr DacoMobile® Drawer Module

Color

Main unit: RAL 7035, light gray Tray handle: Standard RAL 5003, sapphire blue

Supply schedule 1 drawer module Mounting material

Where required, also order a module for covering



MOR00416

w	Н	D	d	Model Order no.	UP
496				No lock 00.117.505.2	1 unit
596				No lock 00.117.605.2	1 unit
763				No lock 00.117.805.2	1 unit
496				With lock 00.117.506.2	1 unit
596				With lock 00.117.606.2	1 unit
763				With lock 00.117.806.2	1 unit



MOB20072



MOB20073

Knürr DacoMobile® Drawer Module

ESD or standard version With or without lock Height - 100 or 150 mm Sheet steel main unit Main unit cover with depression for optional anti-slide mats

Material

Sheet steel, powder-coated Tray handle – plastic

Color

Main unit, drawer RAL 7035, light gray, antistatic Tray handle: Standard RAL 5003, sapphire blue ESD handle: Black

Supply schedule

1 drawer module Mounting material

w	H	D	w	Model	ESD	Order no.	UP
596	100			With lock		00.117.616.2	1 unit
763	100			With lock		00.117.816.2	1 unit
596	100			With lock	•	00.117.626.1	1 unit
763	100			With lock	•	00.117.826.1	1 unit
596	100			No lock		00.117.615.2	1 unit
763	100			No lock		00.117.815.2	1 unit
596	100			No lock	•	00.117.625.1	1 unit
763	100			No lock	•	00.117.825.1	1 unit
596	150			With lock		00.117.618.2	1 unit
763	150			With lock		00.117.818.2	1 unit
596	150			With lock	•	00.117.628.1	1 unit
763	150			With lock	•	00.117.828.1	1 unit
596	150			No lock		00.117.617.2	1 unit
763	150			No lock		00.117.817.2	1 unit
596	150			No lock	•	00.117.627.1	1 unit
763	150			No lock	•	00.117.827.1	1 unit



MOB20068

Knürr DacoMobile® Storage Tray

Tray for paper, cables or small parts Height – 80 mm With perforation – Ø 8 mm

Material Sheet steel, powder-coated RAL 7035, light gray, antistatic

Supply schedule 1 storage tray Mounting material

w	Н	D	d	ESD	Order no.	UP
596					00.111.610.1	1 unit
763					00.111.810.1	1 unit
596				•	00.111.612.1	1 unit
763				•	00.111.812.1	1 unit



MOB20067



MOB20082

Knürr DacoMobile® Mounting Kit, Fixed For 19" DoubleProRack Enclosures

- Installation option for two different enclosure depths in the basic rack
- Maximum static load rating, 800 N Only for Knürr DacoMobile® width 600 mm!
- Only for Knürr DoubleProRack Enclosure Width - 600; depth - 600 mm and 700 mm
- Supply schedule 1 pair of mounting brackets
- More information on DoubleProRack: www.knuerr.com

W	Н	D	d	Model Order no.	UP
		600		00.101.131.1	1 unit
		700		00.101.132.1	1 unit



MOB20064

ESD mounting set for isolating transformer

Two-piece - bottom panel with cover Mounting via the base plate of the Knürr DacoMobile® Secure fixing of the isolating transformers With ventilation perforations

Material Sheet steel, powder-coated

Color
RAL 7035, light gray, antistation

Supply schedule 1 mounting set Mounting material

W	H	D	Model Order no.	UP
596			00.101.260.1	1 unit
763			00.101.261.1	1 unit



MOB20048

Knürr DacoMobile® Master Switch Module

For mounting on the vertical extrusions With lit on/off switch, white Pre-wired with H05VV-F3G cable, 1.5 mm² Sheet steel, powder-coated

Color
Standard: RAL 7035, light gray, antistatic
ESD: RAL 7021, dark gray

Supply schedule
1 master switch module
Mounting material

W	Н	D	ESD	Order no.	UP
				00.118.001.1	1 unit
			•	00.118.010.9	1 unit



MOB00298

Knürr DacoMobile® Rubber Mat

Standard

Material

Self-adhesive rubber mat made of open pore sponge rubber

Perbunan:

For medical applications

Material

Self-adhesive rubber mat made of closed Perbunan

w	Н	D	Model	ESD	Order no.	UP
596			Standard, for plastic worktop		00.100.201.9	1 unit
763			Standard, for plastic worktop		00.100.203.9	1 unit
596			Standard, keyboard extension, open top		00.100.205.9	1 unit
763			Standard, keyboard extension, open top		00.100.248.9	1 unit
596			Perbunan rubber, for plastic worktop		00.100.233.9	1 unit
763			Perbunan rubber, for plastic worktop		00.100.234.9	1 unit
596			Perbunan, for keyboard extension, open top		00.100.207.9	1 unit
763			Perbunan, for keyboard extension, open top		00.100.247.9	1 unit
600			Standard, for sheet steel worktop		00.101.200.9	1 unit
800			Standard, for sheet steel worktop		00.101.201.9	1 unit
600			Standard, for sheet steel extension board		00.101.202.9	1 unit
800			Standard, for sheet steel extension board		00.101.203.9	1 unit
600			Perbunan, for sheet steel worktop		00.101.204.9	1 unit
800			Perbunan, for sheet steel worktop		00.101.205.9	1 unit
600			Perbunan, for sheet steel extension board		00.101.206.9	1 unit
800			Perbunan, for sheet steel extension board		00.101.207.9	1 unit
600			Standard, for sheet steel worktop	•	00.101.208.9	1 unit
800			Standard, for sheet steel worktop	•	00.101.209.9	1 unit
600			Standard, for sheet steel extension board	•	00.101.210.9	1 unit
800			Standard, for sheet steel extension board	•	00.101.211.9	1 unit

Knürr MetraMobil® Strong points



MET00003



MET00034



MET00037

Variability

- A completely individual mobile trolley can be put together from a basic trolley in 2 heights, 3 colors and 5 module components.
- Ideal height adjustment with variable height setting of the shelves

Stability

- High load rating: up to 600 N per worktop up to 2200 N for full trolley
- High stability with advanced sheet steel construction

Functionality

 Suitable for the most varied areas of application: e.g. receiving goods, picking up goods, PC or printer station

Cable management

- Safe cable routing with two cable ducts integrated in the extrusion
- Clear and orderly cable management with integration of accessory parts, e.g. a socket strip, which can be mounted on the extrusion.

Well-thought out solutions

- Vision and contact protection provided by the easy "on-off" rear panel, no tools needed
- Orderly arrangement of small material with drawer module with removeable small parts tray
- Smooth running 3/4 pull-out "Quattro" guide

ESD versions

Safety and protection in demanding ESD environments provided by antistatic castors and antistatic powder coating.



MET00018



MET00014



MET20008

Knürr MetraMobil® Basic Configurations

Replace "x" with the number of your color choice.

Final digit of order number .1:
Worktops, RAL 7035, light-grey
Extrusions, RAL 9006, white aluminium
Handle, RAL 9011, graphite black
Final digit of order number .2:
Worktops, NCS 3060 R80B, blue
Extrusions, RAL 9006, white aluminium
Handle, RAL 9011, graphite black
Final digit of order number .9:
Worktops, RAL 7016, anthracite grey
Extrusions, RAL 9006, white aluminium
Handle, RAL 9011, graphite black

ESD versions:
Note: ESD only in color variant
.1 (light gray)
Final digit of order number .1:
Worktops, RAL 7035,
antistatic light gray
Extrusions, RAL 9006,
white aluminum
Handle: RAL 7021, dark gray, antistatic

Design your individual trolley as follows:

1. Select height of the basic trolley

2. Select ESD or standard model

3. Pick out additional modules

The basic model can be easily expanded with system components (bear ESD in mind!)

Worktops: variable height adjustable

Dimensions

Height, 900 mm or 1120 mm Full width, 550 mm Useful width, 500 mm Depth, 580 mm Useful depth, 440 mm Castor Ø 125 mm

Load rating Basic rack: 2200 N Per castor: 750 N Surface load per worktop: 600 N

Material/Finish

Basic rack consists of:

- Extrusions: extruded aluminium, powder-coated
- Worktops: sheet steel, powder-coat textured

Handle: aluminium tube, powder-coat textured

Supply schedule

1 Basic rack

- 1 Worktop with handle
- 1 Worktop at height 900 mm
- 2 Worktops at height 1120 mm

Supply schedule Metramobil Light

- 1 Basic rack
- 1 Worktop with handle
- How supplied
 Pre-assembled modules

W	w	Н	D	d	ESD	Model	Order no.	UP
550	500	900	580	440			00.709.000.x	1 unit
550	500	900	580	440	•		00.709.100.1	1 unit
550	500	900	580	440		Metramobil light	00.709.200.x	1 unit
550	500	1120	580	440			00.711.000.x	1 unit
550	500	1120	580	440	•		00.711.100.1	1 unit
550	500	1120	580	440		Metramobil light	00.711.200.x	1 unit



MFT00058

Knürr MetraMobil® 900

Replace "x" with the number of your color choice.

Final digit of order number .1:
Worktops, RAL 7035, light-grey
Extrusions, RAL 9006, white aluminium
Handle, RAL 9011, graphite black
Final digit of order number .2:
Worktops, NCS 3060 R80B, blue
Extrusions, RAL 9006, white aluminium
Handle, RAL 9011, graphite black
Final digit of order number .9:
Worktops, RAL 7016, anthracite grey
Extrusions, RAL 9006, white aluminium

- Handle, RAL 9011, graphite black

 Worktops: variable height adjustable
- Castor: Ø 125 mm
 - Load rating
 Basic rack: 2200 N
 Per castor: 750 N

Surface load per worktop: 600 N

Material/Finish

Basic rack consists of:

- Extrusions: extruded aluminium, powder-coated
- Worktops: sheet steel, powder-coat textured
 Handle: aluminium tube, powder-coat textured

Supply schedule

- 1 Basic rack
- 1 Worktop with handle
- 1 Worktop
- 1 Keyboard extension with mouse table

How supplied Pre-assembled modules

MET00060

vv	W	-11	יש	u u	ESD	Model	Order no.	UF
550	500	900	580	440			00.709.002.x	

Knürr MetraMobil® 1120

Replace "x" with the number of your color choice.

Final digit of order number .1:
Worktops, RAL 7035, light-grey
Extrusions, RAL 9006, white aluminium
Handle, RAL 9011, graphite black
Final digit of order number .2:
Worktops, NCS 3060 R80B, blue
Extrusions, RAL 9006, white aluminium
Handle, RAL 9011, graphite black
Final digit of order number .9:
Worktops, RAL 7016, anthracite grey

Worktops, RAL 7016, anthracite grey Extrusions, RAL 9006, white aluminium Handle, RAL 9011, graphite black

- Worktops: variable height adjustable
- Castor: Ø 125 mm

Load rating Basic rack: 2200 N

Per castor: 750 N

Surface load per worktop: 600 N

Material/Finish

Basic rack consists of:

- Extrusions: extruded aluminium, powder-coated
- Worktops: sheet steel, powder-coat textured

Handle: aluminium tube, powder-coat textured

Supply schedule

- 1 Basic rack
- 1 Worktop with handle
- 2 Worktops
- 1 Keyboard extension with mouse table

How supplied

Pre-assembled modules

W	w	Н	D	d	ESD	Model	Order no.	UP
550	500	1120	580	440			00.711.002.x	



MET00014

Knürr MetraMobil® Worktop

Replace "x" with the number of your color choice.

Standard versions:

Final digit of order number .1: RAL 7035 light-grey Final digit of order number .2: NCS 3060 R80B, blue Final digit of order number .9: RAL 7016 anthracite grey

ESD version:
Note: ESD only in color variant
.1 (light-grey)
Final digit of order number .1:
RAL 7035 anti-static, light-grey

For storage and work purposes

Variable setting between the vertical extrusions

ESD model in accordance with EN 100015

Supply schedule
1 Worktop
Mounting material

How supplied Flat-packed kit

W	Н	D	ESD	Model Order no.	UP
500	25	440		00.701.020.x	1 unit
500	25	440	•	00.701.120.1	1 unit
500	25	440		with handle 00.701.021.x	1 unit
500	25	440	•	with handle 00.701.121.1	1 unit



MET00040

Knürr MetraMobil® Anti-Slide Mat Set

Note:

Anti-slide mats are not possible at the same time with keyboard extension!

Consists of 4 anti-slide mats

For slide-proof storage of parts to be transported

As scratch protection for the worktop

Material

Industrial rubber, self-adhesive

Color Black

Supply schedule 4 Anti-slide mats

How supplied Flat-packed kit

Consisting of four anti-slide mats, antistatic, self-adhesive

Tests

ESD test in accordance with EN 100015

Material

Industrial rubber, antistatic

Color Black

W	Н	D	ESD	Model Order no.	UP
				00.701.070.9	1 unit
			•	00.701.170.9	1 unit



MET00035

Knürr MetraMobil® Keyboard Extension

Replace "x" with the number of your color choice.

Standard versions:

Final digit of order number .1: RAL 7035 light-grey Final digit of order number .2: NCS 3060 R80B, blue Final digit of order number .9: RAL 7016 anthracite grey

ESD version:
Note: ESD only in color variant
.1 (light-grey)
Final digit of order number .1:
RAL 7035 anti-static, light-grey

For mounting under Knürr MetraMobil® worktop and worktop with handle

With side mouse table, left/right

Push out by 200 mm

ESD model in accordance with EN 100015

Supply schedule
1 Keyboard extension
Mounting material

How supplied Flat-packed kit

Note
With worktop with keyboard extension, an anti-slide mat is not possible!

W	Н	D	ESD	Model Order no.	UP
				00.701.060.x	1 unit
			•	00.701.160.1	1 unit



MET00017

Knürr MetraMobil® Drawer Module

Replace "x" with the number of your color choice.

Standard versions:

Final digit of order number .1: RAL 7035 light-grey Final digit of order number .2: NCS 3060 R80B, blue Final digit of order number .9: RAL 7016 anthracite grey

ESD version:
Note: ESD only in color variant
.1 (light-grey)
Final digit of order number .1:
RAL 7035 anti-static, light-grey

For holding small material

Including divider set

Material/Finish
Sheet steel, powder-coat textured

ESD model in accordance with EN 100015

Supply schedule
1 Drawer module
Mounting material

How supplied Flat-packed kit

w	Н	D	ESD	Model	Order no.	UP
500	165	440			00.701.001.x	1 unit
500	165	440	•		00.701.101.1	1 unit



MET00033

Knürr MetraMobil® Rear Panel

Replace "x" with the number of your color choice

Standard versions:

Final digit of order number .1: RAL 7035 light-grey Final digit of order number .2: NCS 3060 R80B, blue Final digit of order number .9: RAL 7016 anthracite grey

ESD version:
Note: ESD only in color variant
.1 (light-grey)
Final digit of order number .1:
RAL 7035 anti-static, light-grey

Privacy assured

Contact protection

With cable entry

ESD model in accordance with EN 100015

Material/Finish

Sheet steel, powder-coat textured

Supply schedule

1 Rear panel Mounting material

How supplied Flat-packed kit

W	H	D	ESD	Model Order no.	UP
	900			00.701.010.x	1 unit
	1120			00.701.011.x	1 unit
	900		•	00.701.110.1	1 unit
	1120		•	00.701.111.1	1 unit



MET00037

Knürr MetraMobil® Cable Management Set

- Consists of:
 - Di-Strip socket strip, 4-way, without switch
 - Strain relief
 - Two cable reel elements

Supply schedule

1 Cable management set Mounting material

How supplied Flat-packed kit

w	Н	D	ESD	Model	Order no.	UP
					00.701.050.1	1 unit



MET00021

Knürr MetraMobil® Castor Set

Load rating, 750 N per castor, Ø 125 mm

Color RAL 9011, graphite black Supply schedule
4 smooth-running castors,
2 with snib

W	Н	D	ESD	Model	Order no.	UP
				Standard	00.701.965.9	1 unit
				ESD	00.128.975.9	1 unit



RII 00229



BIL00071



BIL00072



BIL00107 BIL00105

Knürr EliMobil® Strong points

Aesthetics

- Modern and slim look with dynamic shapes
- Extrusions and die-cast rockers in modern design with narrow crosspiece
- Side panels of the shelves dynamically shaped
- Cable ducts are aesthetic and space-savingly integrated into the extrusion

Functionality

- High EMC safety with separate cable routing of mains and data cables
- Storage space in the crosspiece for socket strips and excess cables
- Space-saving with optional use of surface areas with 2 basic widths* (450 mm and 550 mm) *useable internal dimension between the extrusions
- Worktop can be loaded up to 300 N (overall load rating of the trolley: up to 1800 N)

Variability

- Numerous individual models possible
- All modules can be combined and mounted in the easiest possible way
- Individual configuration with adjustment of the installation components at 25 mm intervals
- Simple and quick adjustment without special tools

Convenience

- Easy to clean with coated surfaces
- All surfaces are corrosion-free, impact and scratch-proof and acid and disinfection agentresistant
- Vibration-free and noiseless transport with special rubber smooth-running castors
 Ø 100 mm





BIL00151



Knürr EliMobil® System Components Technical data

- Modules can be installed at increments of 25 mm

Maximum static load rating

- Per basic frame: 1800 N

- Per castor: 750 N

- Surface load per worktop: 300 N

Material

Basic rack consists of:

- Extrusions: extruded aluminium
- Rockers: die-cast aluminium
- Crosspiece: sheet steel

Worktops: sheet steel/plastic Storage shelf, storage tray: sheet steel

Drawer module consisting of:

- Main unit, panels: plastic laminate-coated

Finish

- Metal parts: powder-coated texture
- Laminated sheet: fine textured
- Plastic parts: coated texture

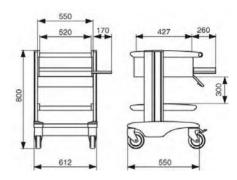
Color combinations Final digit of order number.2:

- Basic frame: RAL 7035 light-grey
- Plastic handles and caps RAL 5003 sapphire blue
- Castors: RAL 9011, graphite black

How supplied Fully assembled



BIL00231



BIL00200

Knürr EliMobil® PC 1

Dimensions
Height, 800 mm
Useable width, 550 mm

Supply schedule

1 Basic frame

1 Worktop with handle

1 Keyboard extension closed with side mouse shelf, can be pushed out on the right or left

1 Worktop

Material

Extrusions: aluminium Worktops: sheet steel/plastic (fur more technical data, see page 24) Dimensions

Height, 800 Overall width, 612 mm Useable width, 550 mm Depth, 550 mm

Color combinations

RAL 7035 light-grey/ RAL 5003 sapphire blue

Castors

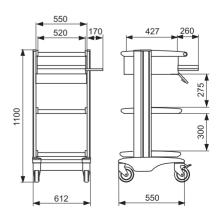
RAL 9011, graphite black

How supplied
Fully assembled

W	Н	D	d	Model Order no.	UP
550				00.306.441.2	1 unit



BIL00233



BIL00199

Knürr EliMobil® PC 2

DimensionsHeight, 1,100 mm

Useable width, 550 mm

Supply schedule

1 Basic frame

1 Worktop with handle

1 Keyboard extension closed with side mouse shelf, can be pushed out on the right or left

2 Worktops

Material

Extrusions: aluminium Worktops: sheet steel/plastic (fur more technical data, see page 24) Dimensions

Height, 800 Overall width, 612 mm Useable width, 550 mm Depth, 550 mm

Color combinations

RAL 7035 light-grey/ RAL 5003 sapphire blue

Castors

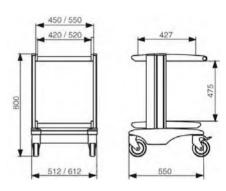
RAL 9011, graphite black

How supplied
Fully assembled

W	Н	D	d	Model	Order no.	UP
550					00.306.445.2	1 unit



BIL00216



BII 00205

Knürr EliMobil® PC 3

Dimensions Height, 800 mm

Supply schedule

1 Basic frame 1 Worktop with handle

1 Worktop

Extrusions: aluminium Worktops: sheet steel/plastic (fur more technical data, see page 24)

Dimensions

Height 800 mm Overall width, 512 or 612 mm Useable width, 450 or 550 mm Depth, 550 mm

Color combinations
RAL 7035 light-grey/
RAL 5003 sapphire blue

Castors

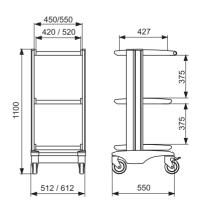
RAL 9011, graphite black

How supplied Fully assembled

W	Н	D	d	Model Order no.	UP
450				00.306.424.2	1 unit
550				00 306 425 2	1 unit



BIL00217



BIL00206

Knürr EliMobil® PC 4

Dimensions Height, 1,100 mm

Supply schedule 1 Basic frame

- 1 Worktop with handle 2 Worktops
- Material

Extrusions: aluminium Worktops: sheet steel/plastic (fur more technical data, see page 24)

Dimensions

Height, 1100 mm Overall width, 512 or 612 mm Useable width, 450 or 550 mm Depth, 550 mm

Color combinations
RAL 7035 light-grey/
RAL 5003 sapphire blue

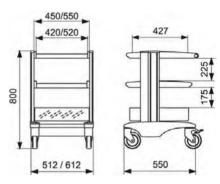
RAL 9011, graphite black

How supplied Fully assembled

W	Н	D	d	Model Order no.	UP
450				00.306.428.2	1 unit
550				00.306.429.2	1 unit



BIL00224



BIL00207

Knürr EliMobil® Labor 3

Dimensions
Height, 800 mm

Supply schedule

1 Basic frame

1 Worktop with handle

D

1 Worktop

1 Storage tray

Material

450

550

Extrusions: aluminium Worktops: sheet steel/plastic (fur more technical data, see page 24)

Dimensions

Height, 800 Overall width, 512 or 612 mm Useable width, 450 or 550 mm Depth, 550 mm

Color combinations

RAL 7035 light-grey/ RAL 5003 sapphire blue

Castors

Model

RAL 9011, graphite black

How supplied Fully assembled

,

Order no.

00.306.432.2

00.306.433.2

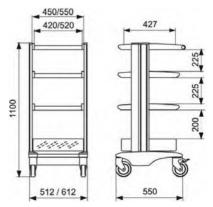
UP

1 unit

1 unit

1			
111	MINIMI		
The state of the s	HIMM	HIHH	
13			

BIL00225



Knürr EliMobil® Labor 4

Dimensions

Height, 1,100 mm

Supply schedule

1 Basic frame

1 Worktop with handle

2 Worktops

1 Storage tray

Material

Extrusions: aluminium Worktops: sheet steel/plastic (fur more technical data, see page 24)

Dimensions

Height, 1100 mm Overall width, 512 or 612 mm Useable width, 450 or 550 mm Depth, 550 mm

Color combinations

RAL 7035 light-grey/ RAL 5003 sapphire blue

Castors

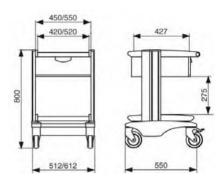
RAL 9011, graphite black

How supplied Fully assembled

W	Н	D	d	Model Order no.	UP
450				00.306.436.2	1 unit
550				00.306.437.2	1 unit



BIL00227



BIL00209

Knürr EliMobil® Labor 5

Dimensions Height, 800 mm

- **Supply schedule** 1 Basic frame 1 Worktop with handle
- 1 Drawer module Division: 3 OU
- 1 Worktop

Material

Extrusions: aluminium Worktops: sheet steel/plastic (fur more technical data, see page 24)

Dimensions

Height, 800 Overall width, 512 or 612 mm Useable width, 450 or 550 mm Depth, 550 mm

Color combinations

RAL 7035 light-grey/ RAL 5003 sapphire blue

Castors

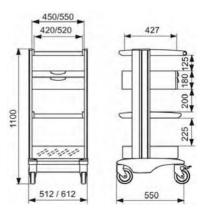
RAL 9011, graphite black

How supplied Fully assembled

W	Н	D	d	Model Order no.	UP
450				00.306.448.2	1 unit
550				00.306.449.2	1 unit



BIL00229



BIL00100

Knürr EliMobil® Labor 7

Dimensions

Height, 1,100 mm

- Supply schedule
 1 Basic frame
 1 Worktop with handle
- 1 Drawer module Division: 1+2 OU
- 1 Worktop 1 Storage tray

Material

Extrusions: aluminium Worktops: sheet steel/plastic (fur more technical data, see page 24)

Dimensions

Height, 1100 mm Overall width, 512 or 612 mm Useable width, 450 or 550 mm Depth, 550 mm

Color combinations

RAL 7035 light-grey/ RAL 5003 sapphire blue

Castors

RAL 9011, graphite black

How supplied

Fully assembled

W	Н	D	d	Model Order no.	UP
450				00.306.541.2	1 unit
550				00.306.542.2	1 unit



BIL00134

Knürr EliMobil® Basic Rack

Modules can be installed at increments of 25 mm

Maximum static load rating

- Per basic rack: 1,800 N
- Per castor: 750 N

Material

550

800

1100

- Extrusions: extruded aluminum
- Rockers: die-cast aluminum
- Crosspiece: sheet steel

	i osspic	sec. sheet steel			
W	Н	D	Model	Order no.	UP
450	750			00.306.621.2	1 unit
450	800			00.306.631.2	1 unit
450	1100			00.306.641.2	1 unit
550	750			00.306.622.2	1 unit

Finish

Color combinations

Metal parts: powder-coated texture

- Basic rack: RAL 7035, light gray


- Castors: RAL 9011, graphite black

00.306.632.2

00.306.642.2

1 unit

1 unit



RII NN 139

BIL00224

Knürr EliMobil® Rear Panel

Material
Sheet steel, powder-coated

Color RAL 7035, light gray, antistatic

W	H	D	Model	Order no.	UP
450	750			00.306.850.1	1 unit
450	800			00.306.851.1	1 unit
450	1100			00.306.852.1	1 unit
550	750			00.306.853.1	1 unit
550	800			00.306.854.1	1 unit
550	1100			00.306.855.1	1 unit

Knürr EliMobil® Worktop

Material
Side panels – p

Side panels – plastic Covers – sheet steel, powder-coated Handle – aluminum, powder-coated Color RAL 7035, light gray

W	Н	D	Model	Order no.	UP
450			without handle	00.306.761.1	1 unit
550			without handle	00.306.762.1	1 unit
450			with handle	00.306.751.1	1 unit
550			with handle	00.306.752.1	1 unit



BIL00169

Knürr EliMobil® Storage Shelf

Material
Sheet steel, powder-coated

Color RAL 7035, light gray

W	Н	D	Model	Order no.	UP
450			fixed	00.306.773.1	1 unit
550			fixed	00.306.774.1	1 unit
450			tilt	00.306.775.1	1 unit
550			tilt	00.306.776.1	1 unit



BIL00225

Knürr EliMobil® Storage Tray

Material
Sheet steel, powder-coated

Color RAL 7035, light gray

W	Н	D	Model Order no.	UP
450			00.306.781.1	1 unit
550			00.306.782.1	1 unit



BIL00229

Knürr EliMobil® Drawer Module

Material

Main unit – laminate, coated

Tray handle – plastic

Color RAL 7035, light gray Handle – RAL 5003, sapphire blue

W H	D	Model	Order no.	UP
450		1+2 OU	00.306.710.2	1 unit
550		1+2 OU	00.306.711.2	1 unit
450		3 OU	00.306.712.2	1 unit
550		3 OU	00.306.713.2	1 unit

Drawer module 1+2 with locking system

^{**} External dimension same as useable surface



BIL00227

Drawer Modul 3 OU



BIL00231

Knürr EliMobil® Keyboard Extension Closed

With mouse table – moves to the left/right

Material

Main unit – laminate, coated

Tray handle – plastic

Color
RAL 7035, light gray
Handle – RAL 5003, sapphire blue

W	Н	D	Model Order no.	UP
550)		00.306.720.2	1 unit



BIL00179

Knürr EliMobil® Keyboard Extension

With mouse table – moves to the left/right

Material
Sheet steel, powder-coated

Color
RAL 7035, light gray

W	Н	D	Model	Order no.	UP
450				00.306.725.1	1 unit
550				00.306.730.1	1 unit

^{**} External dimension same as useable surface



BIL00335

Knürr EliMobil® Drawer Divider

DimensionsFor heights, 2 OU or 3 OU

Material/Color
Plastic

W	Н	D	d	Model Order no.	UP
450				00.306.935.1	1 unit
550				00.306.936.1	1 unit

Supply schedule

Supply schedule

2 with snib

4 smooth-running castors

1 Drawer divider



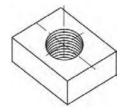
BIL00151

Knürr EliMobil® Castor Set

Load capacity 750 N per castor Ø 100 mm

Color RAL 9011, graphite black

W	Н	D	d	Model	Order no.	UP
				Standard	00.306.965.9	1 Stk
				ESD	00.128.980.9	1 Stk



MOB00248

Knürr EliMobil® Sliding Nut, M6

- For mounting components or accessories on the outside of the extrusion

Supply schedule 20 sliding nuts

W	H	D	d	Model Order no.	UP
				00.306.970.8	1 unit

Knürr ServoMobil® Strong points



LAB00055



LAB00048



LAB00052



LAB00046



LAB00045

Robust

- High load capacity and safe transport of heavy objects with welded frames
- Obstacles are easily overcome with the four ø 125 mm swivel castors
- 2 Castors can be locked in place

Safe

- Your transported equipment is protected by:
 - A slide-resistant coating
- All-round surface edge
- Easy use of the drawers in fully loaded state with guide rails

Anti-static

- Anti-static version as required:
 - With special handles
- Anti-static surface coating
- Anti-static castors



LAB00057

Knürr ServoMobil® Configuration – Transport 1

Standard model

Powder-coated, RAL 5003, sapphire blue

Anti-static model

With anti-static surface coating and antistatic castors Powder-coated, RAL 7032, light gray

Technical data		Technical data
----------------	--	----------------

Load rating 1800 N Weight 26 kg

How supplied
Part assembled

W	Н	D	Model	Order no.	UP
660	806	495	Fixed center shelf	00.002.232.2	1 unit
660	806	495	Adjustable center shelf	00.005.232.2	1 unit
660	806	495	Without center shelf	00.001.232.2	1 unit
660	806	495	Antistatic, with fixed center shelf	00.002.224.1	1 unit
660	806	495	Antistatic, without center shelf	00.001.224.1	1 unit



LAB00058

Knürr ServoMobil® Transport 2 configuration with lockable drawer


Standard model
Powder-coated, RAL 5003, sapphire blue

 Anti-static model
 With anti-static surface coating and antistatic castors
 Powder-coated,

How supplied Part assembled

RAL 7032, light gray

W	Н	D	Model	Order no.	UP
660	806	495	standard	00.006.232.2	1 unit
660	806	495	anti-static	00.006.224.1	1 unit



LAB20015

Knürr ServoMobil® Shelves

Note

- Suitable for ServoMobil from manuf. year 2007
- Adjustable center shelf: not for ESD versions

Fixed center shelf
Mounting with M6 x 12 screws

Adjustable center shelf
Easy installation height change with
springmounted handle strips
No tools needed

W	Н	D	Model	Order no.	UP
485	26	650	Fixed shelf	00.002.260.x	1 unit
485	26	650	Adjustable shelf	00.005.260.x	1 unit
485	26	650	Fixed shelf, antistatic, light gray	00.002.260.1	1 unit

Knürr WerkstattMobil® Strong points

Standard trolleys

- Pre-configured standard trolleys for diverse use
- "Starter"
- "Profi"
- "Expert"
- Basic rack as the basis for individually set up mobiles

Functionality

- Robust equipment trolley for securely holding test/ measurement and diagnostics equipment, cables and documentation
- Compact structure for working in space-restricted areas
- The storage tray can be tilted by 15° and provides space for a diagnostics device and laptop

- Storage shelf and drawer can be mounted in 50 mm height increment

Variability

- All modules can be combined and mounted in the easiest possible
- Simple and quick adjustment without special tools

Convenience

- Easy to clean with coated surfaces
- All surfaces are corrosion-free, impact and scratch-proof, and acid and disinfectant-resistant
- Vibration-free and noiseless transport with special smoothrunning castors – Ø 125 mm





Knürr WerkstattMobil® Basic Rack

- Vertical supports
- With bore holes for installing the modules
- With space for vertical cabling
- With space for power supplies
- Modules can be installed in 50 mm increment
- Height 903 mm and 1120 mm
- Useable width 450 mm
- Sturdy, stable base unit
- Big castors Ø 125 mm

Maximum static load rating

- Per basic rack: 1,500 N
- Per castor: 750 N

Material

Basic rack - sheet steel

Finish/color

- Powder-coated texture
- Basic rack:
- RAL 7012, basalt gray - Plastic handles and caps:
- RAL 9011, graphite black Castors: RAL 9011, graphite black

Supply schedule

- 1 basic rack
- 4 castors

W	Н	D	d	Model Order no.	UP
	903			00.712.000.9	1 unit
	1120)		00.712.100.9	1 unit



Knürr WerkstattMobil® "Starter"

Dimensions

Heights (H): 903 mm or 1,120 mm Width (W): 580 mm Useable width (w): 450 mm Useable depth (d): 450 mm

Maximum static load rating

- 1500 N

Material

Sheet steel

Finish/color

- Powder-coated texture
- RAL 7012, basalt gray
- RAL 5003, sapphire blue

Castors

Ø 125 mm

Supply schedule

1 basic rack

4 castors

1 storage tray Mounting material

How supplied

Complete with mounting material

W	Н	D	w	d	h	Model	Order no.	UP
580	903		450	450		Starter	00.712.131.9	1 unit
580	1120		450	450		Starter	00.712.141.9	1 unit



Knürr WerkstattMobil® "Profi"

Dimensions

Heights (H): 903 mm or 1,120 mm Width without handle (W): 580 mm Useable width (w): 450 mm Useable depth (d): 450 mm

Maximum static load rating

- 1500 N

Material Sheet steel

Finish/color

- Powder-coated texture

- RAL 7012, basalt gray

- RAL 5003, sapphire blue

Castors

Ø 125 mm

Supply schedule

1 basic rack

4 castors

2 handles

1 storage tray

1 storage shelf

1 drawer box

Mounting material

How supplied

Complete with mounting material

W	Н	D	w	d	h	Model	Order no.	UP
580	903		450	450		Profi	00.712.151.9	1 unit
580	1120		450	450		Profi	00.712.171.9	1 unit



Knürr WerkstattMobil® "Expert"

Dimensions

Heights (H): 903 mm or 1,120 mm Width without handle (W): 580 mm Useable width (w): 450 mm Useable depth (d): 450 mm

Maximum static load rating

- 1500 N

Material Sheet steel

Finish/color

- Powder-coated texture

- RAL 7012, basalt gray

- RAL 5003, sapphire blue

Castors

Ø 125 mm

Supply schedule

1 basic rack

4 castors 2 handles

2 nangles 1 laptop box

1 storage tray

1 drawer box

Mounting material

How supplied

Complete with mounting material

		,						
W	Н	D	w	d	h	Model	Order no.	UP
580	903		450	450		Expert	00.712.161.9	1 unit
580	1120		450	450		Expert	00.712.181.9	1 unit



WAG20023

Knürr WerkstattMobil® Storage Tray

- Module can be installed in 50 mm increment
- Useable area (w x d): 450 x 450 mm
- Swivels by 15°
- Integrated cable hooks

Maximum static load rating

Material
Sheet steel

Finish/color

- Powder-coated texture
- RAL 5003, sapphire blue

How supplied

Complete with mounting material

W	Н	D	Model	Order no.	UP
				00.712.020.9	1 unit



WAG20015

Knürr WerkstattMobil® Storage Shelf

- Module can be installed in 50 mm increment
- Surface with depression (e.g. for optional anti-slide mat)
- Useable area (w x d): 450 x 500 mm
- Integrated cable hooks
- Maximum static load rating 300 N

Material Sheet steel

Finish/color

- Powder-coated texture
- RAL 5003, sapphire blue
- How supplied
 Complete with mounting material

W	Н	D	Model	Order no.	UP
				00.712.030.9	1 unit



WAG20016

Knürr WerkstattMobil® Laptop Box

- Laptop box (writing pult) can be installed in 50 mm increment
- Lockable
- Swivels by 15°

- 150 N

- Gas pressure spring on cover

Maximum static load rating

- Useable space (w x d x H): 450 x 450 x 35/90 mm

Material Sheet steel

Finish/color

- Powder-coated texture
- RAL 5003, sapphire blue
- How supplied

Complete with mounting material

W	Н	D	Model	Order no.	UP
				00 712 040 9	1 unit



WAG20015

Knürr WerkstattMobil® Drawer Box

- Drawer box can be installed in 50 mm increment
- Surface with depression
- (e.g. for optional anti-slide mat)
- Lockable
- Full extension with ball bearing slides
- Magnet locking (closed)
- Useable space (w x d x H): 380 x 440 x 150 mm

Material Sheet steel

Finish/color

- Powder-coated texture
- RAL 5003, sapphire blue

How supplied

Complete with mounting material

- Main unit up to 300 N
- Drawer up to 100 N

W	Н	D	Model	Order no.	UP
				00.712.050.9	1 unit

Accessories suitable for Knürr MetraMobil®, Knürr DacoMobil® and Knürr EliMobil®



Spring nuts M5 and M6

- For clipping into T-slots at any position
- For mounting chassis rails and other components

Material
Steel, St 1203
Spring band, Nirosta 4310

Supply schedule 50 spring nuts

W	Н	D	Model	Order no.	UP
			M5	01.350.405.9	1 unit
			M6	01.350.431.9	1 unit



Universal Arm

- 3-joint with manual clamp
- With cable/hose holder

Supply schedule
1 universal arm incl. adapter

W	Н	D	Model	Order no.	UP
				00 306 950 1	1 unit

MOB20013



MOB20083

Antistatic Castor Set

Load capacity – 75 kg Ø 100 mm and Ø 125 mm

Color RAL 9011, graphite black Supply schedule
4 smooth-running castors
2 with snib

Туре	Color	Diameter	Order no.	UP
Knürr EliMobil®	Black	100 mm	00.128.980.9	1 unit
Antistatic (for all trolleys)	Black	125 mm	00.128.975.9	1 unit



MOB00331

Cable routing set Mounting on the vertical extrusions

Material Plastic

Color RAL 7035, light gray Supply schedule
1 cable routing set
Mounting material

W	Н	D	Model Order no.	UP
			00.101.001.9	1 unit



Material Plastic

Color RAL 7035 light-grey Supply schedule 2 Cable winders Mounting material

W	Н	D	Model	Order no.	UP
				00.306.957.1	1 unit



MOB00338

TO BOBB TO THE PARTY OF THE PAR

MOB20080

Isolating Transformers – ALN/ALE

ALN: For switch-on peak limit there are two NTCs in the input power circuit before the transformer.

ALE: The switch-on peak limit is set via an electrical relay in the input power circuit, which ensures "soft switching-on".

Basis of EC Declaration of Conformity in acc. with Directive 93/42 EEC, Annex I: EN60601-1, EN60601-1-1 EN60601-1-1-2 (EMC) EN14971 Dimensions

Width – 385 mm Depth – 286 mm Height – 135 mm

Supply schedule

1 isolating transformer 1 mains cable, 2.5 m with protective contact plug

How supplied Flat-packed kit

Switch-on current limiter	Туре	Power (W)	Order no. UP
NTC	ALN	660	00.100.830.9
NTC	ALN	1120	00.100.831.9
NTC	ALN	1580	00.100.832.9
NTC	ALN	2000	00.100.833.9
Electronic	ALE	660	00.100.834.9
Electronic	ALE	1120	00.100.835.9
Electronic	ALE	1580	00.100.836.9
Electronic	ALE	2000	00.100.837.9



Leakage Detectors

- Monitoring and alert unit for secondary isolation resistance
- Acoustic and optical error signal
- Transformer temperature monitoring with acoustic and optical error warning display
- Operation (including outside med. used rooms) only permitted with ALN/ALE

Order no.	UP
00.100.840.9	1 unit

MOB20081



Gas Bottle Holder Bottle holder for 5 L or 10 L bottles up to max. Ø 150 mm

Finish RAL 7035 light-grey

Supply schedule
1 Bottle holder
1 Retaining belt
Mounting material

W	H	D	Model	Order no.	UP
				00.100.075.1	1 unit

MOB00042



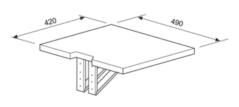
Standard Rail Length, 460 mm

Material
High-grade steel 25x10 mm

Supply schedule
1 Standard rail
Mounting material

W	Н	D	Model Order no.	UP
			Knürr DacoMobile® 00.128.016.1	1 unit
			Knürr EliMobil® 00.306.940.1	1 unit

MOB00232



Side Shelf For Knürr DacoMobile® and Knürr EliMobil®

Material
Laminated 3-layer particle board
Folding brackets: sheet steel
Finish: RAL 7035 light grey

Delievery Schedule
1 side shelf
1 set of folding brackets
Mounting hardware

w	D	Model	Order no.	UP
300	400		00.101.205.1	1 unit

MOB00425



MOB00339

MOB00337

IV-Pole

- Can only be used in combination with standard rails, BN 00.128.016.1
- 4 Hooks
- Chrome-plated
- Height adjustable
- Width, approx. 110 cm

Load rating
2 kg per hook

Supply schedule

1 Serum holder including mounting (without standard rails)

W	Н	D	Model	Order no.	UP
				00.306.955.0	1 unit



Hook-On Block
For holding test pins

Note
Only for Knürr DacoMobile®
and Knürr EliMobil®

Material Plastic Color
RAL 9011, graphite black

Supply schedule
1 hook-on block
Mounting material

W	Н	D	Model	Order no.	UP
				00.701.090.9	1 unit



MOB20061

Multi-Functional Extrusions for Flat Screen Supports

- For mounting between the Knürr Mobile vertical extrusions
- Sturdy and stable Knürr TFT Adapter connection
- Note

TFT adapters are not included in the supply schedule, please order separately

- Material
 - Extruded aluminum extrusions
 - Sheet steel mounting plates

Finish

Metal parts – powder-coated, RAL 9006,
white aluminum

How supplied Flat-packed kit

Lieferumfang
2 Funktional rails
Mounting material

Width	Model	Order no.	UP
596	Knürr DacoMobile®	00.101.008.9	1 unit
763	Knürr DacoMobile®	00.101.009.9	1 unit
450	Knürr EliMobil®	00.306.980.9	1 unit
550	Knürr EliMobil®	00.306.981.9	1 unit
500	Knürr MetraMobil®	00.701.055.9	1 unit

Note
You will find more
accessories in our current
accessories catalog



OEM

Individual solutions

Our standard modules mean the possibilities for unique originals are practically unlimited.

Help us with your requests! Ask us about your original and stand out on the market with your equipment trolley with customized design, harmonized with your company image (CI/CD).

Our expert **Design and Technology** Team will be happy to optimally and specifically meet all customer-specific requirements – assuming the appropriate batch sizes.

"Avail of our long years of **experience**, which we use to ergonomically, technically and optimally incorporate our mature and flexibly adjusted product platforms and components into your **individual solution**."











MOB20026

MOB20084

MOB20079

Right from the very beginning

Project Management

Take advantage of our expert knowledge, which we have been gathering for decades in numerous customer projects in various industries.

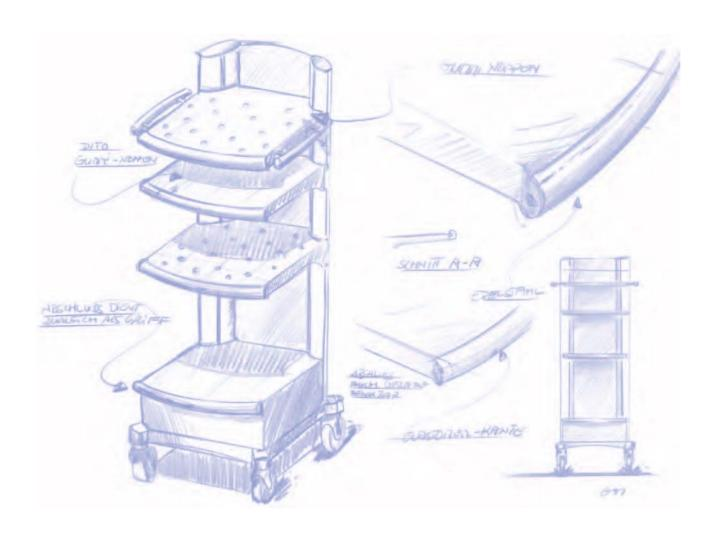
Our **project managers** are your contact partners. They are the interface to you and are responsible for the project planning in accordance with your individual requirements profile. Depending on the complexity of the task at hand, they put together a **professional team** of specialists from the most diverse disciplines.

Numerous factors are incorporated – from the creation of a list of functional specifications, budgeting and deadline planning, through to special design specifications and technical integration, right on through to compliance with standards and quidelines.

During the **product design** phase, industrial designers and technicians work closely together to harmonize form and function. With the assistance of 3D-CAD models, you check the result and can integrate your suggestions at any time.

Prototyping is also firmly in the hands of experts who are hard at work incorporating your requests and suggestions into an initial specific product.





Design and function

Design

Using the most modern CAD applications, we design your products, which set new standards in terms of technology and aesthetics. On the basis of the planned details, 3-D views, design studies and volume models emerge, which represent the most realistic state of development progress and enable modifications in line with your wishes at absolutely any time.

Your company-own corporate design is also integrated with our proposals for materials and color. Ultimately we ensure a smooth technical and technological integration while complying with UL, CSA, VDE or TÜV/GS standards. Only when these stages have been fully completed, can the first prototype be produced.



Exemplary results

Production and logistics

After production release by the customer our sophisticated **logistics concepts** go into operation. Customized planning procedures are integrated and smoothly implemented in our **Supply Chain Management**.

We produce application-specific equipment trolleys in ultra-modern **industrial production procedures**.

And in the production phase our employees guarantee the best possible end product with their long years of experience in parts production, packaging and shipping, supported by our integrated **quality assurance procedures**.

This also includes extensive **packaging expertise**, equipped for global shipping and the toughest environmental conditions.







Knürr system solutions in the world of information and network technology are part of an adaptive architecture from Emerson Network Power, which flexibly adapts to changes concerning security, high-density and all associated capacities. Companies are provided sustainable and long-term benefits from the high IT availability, operative flexibility and impressive reduction in investment and operating costs.

The Knürr Technical Furniture business unit develops, produces and distributes technical workstation systems for control consoles, operation control centers and electronics labs, as well as mobile equipment carriers for the automotive and medical technology industries.

Knürr AG is recognized around the world as one of the leading developers, manufacturers and distributors of rack and enclosure platforms in the indoor and outdoor area, including all relevant active/passive components in 19" construction and the technologies associated with it. Knürr is part of Emerson Network Power.

Knürr is certified in accordance with EN ISO 9001 and EN ISO 14001 and its quality management continuously guarantees the highest standards in all areas of the company.

Knürr AG **Global Headquarters**

Mariakirchener Straße 38 94424 Arnstorf • Germany Tel. +49 (0) 87 23 / 27 - 0 Fax +49 (0) 87 23 / 27 - 154

Knürr Technical Furniture GmbH **Business Unit**

Tel. +49 (0) 87 23 / 28 - 0 Fax +49 (0) 87 23 / 28 - 138

Local contacts, please visit: www.technical-furniture.com

While every precaution has been taken to ensure accuracy and completeness in this literature, Knürr AG assumes no responsibility, and disclaims all liability for damage resulting from use of this information or for any errors or omissions.

©2009 Knürr AG. All rights reserved throughout the world. Specifications subject to change without notice.

All names referred to are trademarks or registered trademarks of their respective owners.

®Knürr and the Knürr logo are registered trademarks

Emerson Network Power

The global leader in enabling business-critical continuity

DC Power Systems

Connectivity Integrated Cabinet Solutions Outside Plant

AC Power Systems Embedded Power Power Switching & Controls Precision Cooling Services

EmersonNetworkPower.com

Site Monitoring

Surge & Signal Protection

Rack & Enclosure Systems

Knürr logo, Emerson Network Power and the Emerson Network Power logo are trademarks and service marks of Emerson Electric Co. ©2008 Emerson Electric Co.

Accessories Cabinets, Chairs, Lights/Lamps, System Accessories, Power Supply, 19" and ESD Accessories









Accessories

Cabinets 3

Chairs 21

System Lamps 29

System Accessories 35

Knürr DI-STRIP® 39

19" Accessories 57

ESD Accessories 69




ELI00463




CIC20041





DAC20091








EAP20039



Cabinets

3 to 21



Cabinets

Orga-Cabinet Technical data Strong points	4 5
Orga-Cabinet	
Wall-Standing Cabinet	6
Pedestal Cabinet	8
Lockable Compartments	
Cabinet	8
Wall-Standing Shelf Unit	9
Shelf Unit	9
Wall-Standing Cabinet,	
Glass Door	10
Postformed Top	11
Partition Walls	
Partition Walls, Bases,	
Connecting Strip Set	12
Drawer Unit	
Mobile Drawer Unit	13
Knürr Dacobas®-	
Free-Standing Drawer Unit	15
Printer Stands	
Knürr Dacobas®-	
Printer Stand	16
Open Printer Stand	16
Printer Stand Accessories	17
Standing Console	
Standing Console, Octagonal	18
Monitor Wall	
Modular Monitor Wall	19
Furniture for All Aro	une

Situation and Conference Desk 20

20

20

Knürr Orga-Cabinet Technical data

- Wooden main unit bonded
- Cabinets with/without plinth are height-adjustable with 4 levelling screws
- Superstructure cabinets without plinth and levelling components
- All cabinets can be locked with cylinder lock or coloured oliveshaped handle with cylinder lock
- Sliding door cabinets are fitted with a centre panel

Material

- Main unit, doors, side panels, bottom covers and rear panels: three-layer particle board, FP/Y E1 version, directly coated, fire protection class B2
- Compartments and shelves: sheet steel

Finish

- Main unit: laminated particle board, fine texture
- Metal parts: powder-coated texture

Dimensions

Heights: 2, 3, 4 FH
 Cabinet height 720 mm, adjusta ble with levelling feet to cabinet height 750 mm

- Depths: 430 mm (withpostformed top 440 mm)

- Widths: 800, 1200 mm

- Thickness: Main unit, bottom

covers 22 mm Doors, side panels

19 mm

Rear panels 13 mm Glass doors 6 mm

Colour

Final digit of order number .2:

- Main unit and sliding doors: light-grey
- Shelves, RAL 7035 light-grey Final digit of order number .5:
- Main unit and shelves: RAL 7021 dark-grey
- Sliding doors, beech finish

Standards

- DIN 68761 for main unit and postformed top
- EN 438 for coating material
- DIN 16926 for high pressure laminated sheet

Note

Cabinet cover as postformed top: A postformed top can be set on top of each cabinet. This top is adjusted to the Knürr Elicon® technical furniture range and must be ordered extra. For 2 U-cabinets that are linked to workstations, there is a version with integrated postformed top, which are then adjusted to the worktop height.

Supply schedule

1 Wall-standing cabinet with sliding doors

How supplied

- Assembled

Map Wall

Sliding Boards

Knürr Orga-Cabinet Strong points



1 ELI00518



1 ELI00071



3 ELI00073



4 ELI00463

- A series of cabinets are available without plinth and can therefore be used as stacking cabinets. These cabinet variants enable numerous individual combinations to be created.
- Even heavily loaded cabinets can be comfortably adjusted with the height adjuster from above.
- A single safety glass panel is always used with cabinets with glass doors. All cabinets can be locked, including those with glass doors.
- 4 The free-standing drawer units can be height-adjusted so that they can be placed beside the workstation (desk), while mobile drawer units are mainly placed under the desks and are nonetheless always mobile. Drawer trims and handles create an ergonomic unit safe and easy to handle.
- All drawer units can be locked and have a drawer catch.
- The utility tray runs on plastic runners, all other drawers run on telescopic slides, whereby the 6 OU drawer can be fully pulled out.

The telescopic slides are covered to prevent any kind of injury.

Additional shelves and other accessories supplement the cabinet range.



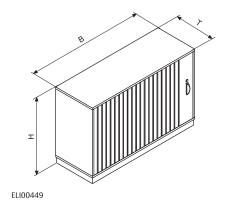
2 ELI00072



6 ELI00075



7 DAC00477



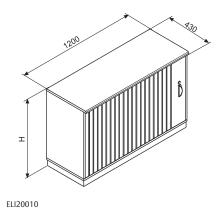
Wall-Standing Cabinet With tambour door, with and without plinth

- Bonded wooden main unit
- Can be adjusted with 4 levelling screws, with plinth
- All cabinets can be locked with cylinder lock
- Plastic tambour door
- As stackable cabinet without plinth and levelling components

	Colou
--	-------

- Main unit and tambour door: light-grey
- Shelf: RAL 7035 light-grey

W	Н	D	FH	Model O	rder no.	UP
1200	772	430	2	with plinth 00	0.320.103.2	1 unit
1200	712	430	2	stackable cabinet 00	0.320.113.2	1 unit
1200	1352	430	3	with plinth 00	0.320.104.2	1 unit
1200	1292	430	3	stackable cabinet 00	0.320.114.2	1 unit



Pedestal Cabinet in Workstation Height With tambour door and postformed top

- With integrated, ergonomic postformed top
- Bonded main unit
- Height adjustable with 4 levelling screws
- All cabinets can be locked with plastic tambour door
- Optionally with/without plinth

Colour

- Main unit, postformed top and tambour door: light-grey
- Shelf: RAL 7035 light-grey

Variants

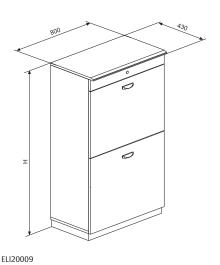
Type 1

- With plinth

Type 2

- Without plinth

W	Н	D	FH	Model	Order no.	UP
1200	780		2	with plinth	00.320.133.2	1 unit
1200	720		2	without plinth	00.320.128.2	1 unit



Pedestal Cabinet in Workstation Height With suspension frame

- With integrated, ergonomic postformed top
- Bonded wooden main unit

Variants

Type 1 - With plinth

Type 2 - Without plinth

- All cabinets can be locked with cylinder lock
- Optionally with/without plinth
- 2 Suspension frame extensions with extension trims

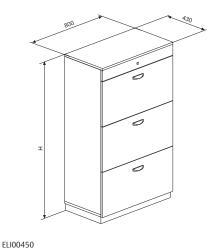
- 1

- Final digit of order number .2:
- Main unit, extension trims and postformed top: light-grey
- Suspension frame extensions: RAL 9011 black

Final digit of order number .5:

- Main unit and shelves: RAL 7021 dark-grey
- Postformed top and front trims: beech finish
- Suspension frame extensions: RAL 9011 black

W	Н	D FH	Model	Order no.	UP
800	780	2	with plinth	00.320.171.x	1 unit
800	720	2	without plinth	00.320.167.x	1 unit



Wall-Standing Cabinet With suspension frame, with plinth

- Bonded wooden main unit
- Height adjustable with 4 levelling screws
- All cabinets can be locked with cylinder lock

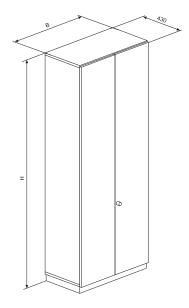
Colour

Final digit of order number .2:

- Main unit and extension trims: light-grey
- Suspension frame extensions: RAL 9011 black

- Final digit of order number .5:
 Main unit and shelves: RAL 7021 dark-grey
- Front trims: beech finish
- Suspension frame extensions: RAL 9011 black

W	Н	D	FH	Model	Order no.	UP
800	772	430	2	with plinth	00.320.151.x	1 unit
800	1352	430	3	with plinth	00.320.152.x	1 unit



Wall-Standing Cabinet With double doors

- Bonded wooden main unit
- Can be adjusted with 4 levelling screws, with plinth
- All cabinets can be locked with olive-shaped handle and cylinder lock
- Without plinth and levelling screws with stackable cabinets

Colour

Final digit of order number .2:

- Main unit and doors: light-grey
- Shelf: RAL 7035 light-grey Final digit of order number .5:
- Main unit and shelves: RAL 7021 dark-grey
- Doors: beech finish

W	Н	D	FH	Model	Order no.	UP
800	772	430	2	with plinth	00.320.001.x	1 unit
800	1352	430	3	with plinth	00.320.002.x	1 unit
800	1292	430	3	stackable cabinet	00.320.026.x	1 unit
800	1484	430	4	with plinth	00.320.003.x	1 unit
800	2064	430	5	with plinth	00.320.004.x	1 unit
1200	772	430	2	with plinth	00.320.005.x	1 unit
1200	1352	430	3	with plinth	00.320.006.x	1 unit
1200	1292	430	3	stackable cabinet	00.320.028.x	1 unit
1200	1484	430	4	with plinth	00.320.007.x	1 unit
1200	2064	430	5	with plinth	00.320.008.x	1 unit

ELI00451

Wall-Standing Cabinet With sliding doors



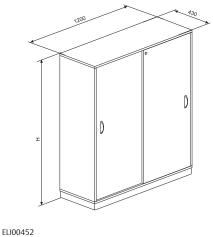
- Height adjustable with 4 levelling screws
- All cabinets can be locked with cylinder lock
- With a centre panel

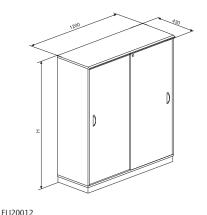


Final digit of order number .2:

- Main unit and sliding doors: light-grey
- Shelves: RAL 7035 light-grey Final digit of order number .5
- Main unit and shelves: RAL 7021 dark-grey
- Sliding door: beech finish

W	H	D	FH	Model	Order no.	UP
1200	772	430	2	with plinth	00.320.051.x	1 unit
1200	712	430	2	stackable cabinet	00.320.061.x	1 unit
1200	1352	430	3	with plinth	00.320.052.x	1 unit
1200	1292	430	3	stackable cabinet	00.320.062.x	1 unit





Pedestal Cabinet in Workstation Height With sliding doors

- With integrated, ergonomic postformed top
- Bonded wooden main unit
- All 4 levelling screws adjustable
- All cabinets can be locked with
- cylinder lock
- With a centre panel
- Optionally with/without plinth

430

430 2

Variants

Type 1

- With plinth

Type 2

- Without plinth

780

1200

1200 720

Colour

Final digit of order number .2:

- Main unit, sliding doors and postformed top: light-grey
- Shelves: RAL 7035 light-grey Final digit of order number .5:
- Main unit and shelves: RAL 7021 dark-grey

Order no.

00.320.071.x

00.320.057.x

1 unit

1 unit

- Postformed top and sliding doors: beech finish



Lockable Compartments Cabinet

- Bonded wooden main unit
- Can be adjusted with 4 levelling screws, with plinth

FΗ

2

- All compartments can be individually locked with cylinder lock

Material / Finish

Main unit, doors, side panels, bottom covers and rear panels: three-layer particle board, FP/Y E1 version, directly coated, fire protection class B2

Colour

Model

with plinth

without plinth

Main unit, doors, side panels, bottom covers and rear panels: light-grey

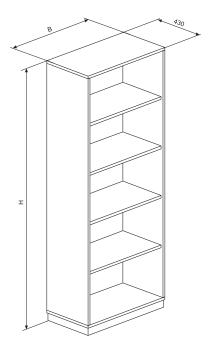
Standards

DIN 68761 for main unit EN 438 for coating material

Supply schedule

1 Lockable compartments cabinet, individually locking

W	Н	D	FH	Model	Order no.	UP
1200	2064	430			00.320.009.2	1 unit



Wall-Standing Shelf Unit

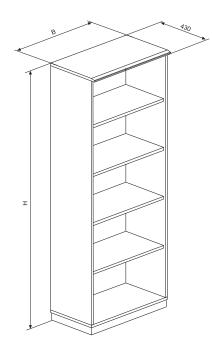
- Bonded wooden main unit
- Can be adjusted with 4 levelling screws, with plinth
- With plinth and adjustable feet
- Without plinth and levelling screws as stackable cabinet

Colour

- Main unit: light-grey
- Shelf: RAL 7035 light-grey

W	Н	D	FH	Model	Order no.	UP
800	712	430	2	stackable cabinet	00.320.225.1	1 unit
800	1352	430	3	with plinth	00.320.202.1	1 unit
800	1292	430	3	stackable cabinet	00.320.226.1	1 unit
800	1484	430	4	with plinth	00.320.203.1	1 unit
800	2064	430	5	with plinth	00.320.204.1	1 unit
1200	772	430	2	with plinth	00.320.205.1	1 unit
1200	712	430	2	stackable cabinet	00.320.227.1	1 unit
1200	1352	430	3	with plinth	00.320.206.1	1 unit
1200	1292	430	3	stackable cabinet	00.320.228.1	1 unit
1200	1484	430	4	with plinth	00.320.207.1	1 unit
1200	2064	430	5	with plinth	00.320.208.1	1 unit

ELI00453



Shelf Unit At workstation height with postformed top

- With integrated, ergonomic postformed top
- Bonded wooden main unit
- Can be adjusted with 4 levelling screws, with plinth
- Without plinth and without levelling screws

Variants

Type 1

- With plinth

Type 2

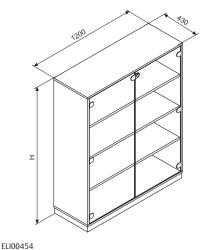
- Without plinth

Colou

- Main unit and postformed top: light-greyShelf: RAL 7035 light-grey

W	Н	D	FH	Model	Order no.	UP
800	780	430	2	with plinth	00.320.231.1	1 unit
800	720	430	2	without plinth	00.320.241.1	1 unit
1200	780	430		with plinth	00.320.235.1	1 unit
1200	720	430		without plinth	00.320.245.1	1 unit

ELI20004



Wall-Standing Instrument Cabinet With glass double doors

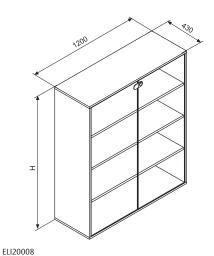
- Bonded wooden main unit
- Height adjustable with 4 levelling screws
- All cabinets can be locked with
- cylinder lock
- With glass double doors
- With plinth

Colour

Final digit of order number .1:

- Main unit: light-grey
- Shelf: RAL 7035 light-grey Final digit of order number .9:
- Main unit and shelves: RAL 7021 dark-grey

W	Н	D	FH	Model	Order no.	UP
1200	1352	430	3	with plinth	00.320.301.x	1 unit
1200	1484	430	4	with plinth	00.320.302.x	1 unit
1200	2064	430	5	with plinth	00.320.303.x	1 unit



Wall-Standing Instrument Cabinet With glass sliding doors as stackable cabinet

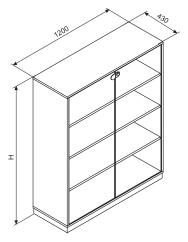
- Can be used as stackable cabinet
- Bonded wooden main unit
- Height adjustable with 4 levelling screws
- Without plinth and levelling feet
- All cabinets can be locked with cylinder lock
- With glass sliding doors
- With a centre panel

Farbe

Final digit of order number .1:

- Main unit: light-grey
- Shelf: RAL 7035 light-grey Final digit of order number .9:
- Main unit and shelves: RAL 7021 dark-grey

	W	Н	D	FH	Model	Order no.	VE
Ī	1200	712	430	2	stackable cabinet	00.320.361.x	1 unit
	1200	1292	430	3	stackable cabinet	00.320.362.x	1 unit



Wall-Standing Instrument Cabinet With glass sliding doors

- Bonded wooden main unit
- Height adjustable with 4 levelling screws
- All cabinets can be locked with cylinderlock
- With glass sliding doors
- Fitted with a centre panel
- With plinth

Colour

Final digit of order number .1:

- Main unit: light-grey
- Shelf: RAL 7035 light-grey Final digit of order number .9:
- Main unit and shelves: RAL 7021 dark-grey

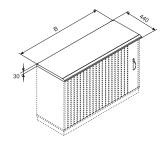
W	Н	D	FH	Model	Order no.	UP
1200	772	430	2	with plinth	00.320.351.x	1 unit
1200	1352	430	3	with plinth	00.320.352.x	1 unit

ELI20007



ELI00070

Postformed Top



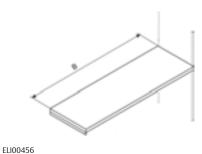
- Three-layer particle board FP/Y E1 version, coated with high pressure plastic laminate sheet, fire protection class B2
- Total thickness, 30 mm

Colour

Final digit of order number .1: - RAL 7035, light-grey Final digit of order number .5: - Beech finish

ELI00455

W	Н	D	Model Order no.	UP
800	30	440	for cabinet width 800 00.320.260.x	1 unit
1200	30	440	for cabinet width 1200 00.320.261.x	1 unit



Storage Shelf

For additional installation in cabinet

Material Sheet steel

Colour

Final digit of order number .1: - RAL 7035, light-grey Final digit of order number .9: - RAL 7021, dark-grey Technical data Load rating 750 N

Supply schedule
Complete with mounting material

W	Model	Order no.	UP
800	for cabinet width 800	00.320.270.x	1 unit
1200	for cabinet width 1200	00.320.271.x	1 unit
1200	for tambour door cabinet	00.320.272.x	1 unit
1200	for sliding door cabinet	00.320.273.x	1 unit

The partition walls enable a new form of office arrangement: individual modules can be rapidly combined to enable various configurations and at any angle from 90° to 180°. The modularity allows the employee to work in quiet and concentrate, or - if required - to arrange a communicative workstation environment. The partition walls are available with a comprehensive range of accessories, can be easily mounted and can be set up at absolutely any location.



DAC20022

Partition walls

All partition walls are delivered with a blue fabric cover.



Please order cover strip in beech as required

W	Н	D	Model	Order no.	UP
570	1100		Partition wall	04.303.540.2	1 unit
800	1100		Partition wall	04.303.541.2	1 unit
1000	1100		Partition wall	04.303.542.2	1 unit
1140	1100		Partition wall	04.303.543.2	1 unit
1200	1100		Partition wall	04.303.544.2	1 unit
570	1400		Partition wall	04.303.550.2	1 unit
800	1400		Partition wall	04.303.551.2	1 unit
1000	1400		Partition wall	04.303.552.2	1 unit
1140	1400		Partition wall	04.303.553.2	1 unit
1200	1400		Partition wall	04.303.554.2	1 unit
570	1600		Partition wall	04.303.560.2	1 unit
800	1600		Partition wall	04.303.561.2	1 unit
1000	1600		Partition wall	04.303.562.2	1 unit
1140	1600		Partition wall	04.303.563.2	1 unit
1200	1600		Partition wall	04.303.564.2	1 unit

Cove	Cover strip in beech to match partition walls						
W	Н	D	Model Order no.	UP			
570			04.303.590.5	1 unit			
800			04.303.591.5	1 unit			
1000			04.303.592.5	1 unit			
1140			04.303.593.5	1 unit			
1200			04.303.594.5	1 unit			








DAC20025 DAC20024

Feet

Feet (RAL 9011, graphite black) must be ordered for your individual application purpose. The level-

ling screws compatible with all feet are used to level out on uneven floor surfaces.

W	Н	D	Model	Order no.	UP
			Plate foot, D 400	04.303.610.9	1 unit
			Corner foot	04.303.612.9	1 unit
			Trapezoid foot, L500	04.303.614.9	1 unit
			Levelling screw, M 12x18	01.350.092.9	1 unit



DAC20026

Connecting Strip Set

Please note that the corresponding connecting strip sets are required for linking-up partition walls.

w	H	D	Model	Order no.	UP
	1100		Connecting strip set, 90°	04.303.620.9	1 unit
	1400		Connecting strip set, 90°	04.303.621.9	1 unit
	1600		Connecting strip set, 90°	04.303.623.9	1 unit
	1100		Connecting strip set, 135º	04.303.625.9	1 unit
	1400		Connecting strip set, 135º	04.303.626.9	1 unit
	1600		Connecting strip set, 135º	04.303.628.9	1 unit
	1100		Connecting strip set, 180º	04.303.630.9	1 unit
	1400		Connecting strip set, 180º	04.303.631.9	1 unit
	1600		Connecting strip set, 180º	04.303.633.9	1 unit

Standard model Mobile Drawer Unit Technical data

- Bonded main unit
- All telescopic slides enclosed
- Drawer catch
- Central locking system with exchangeable cylinder
- 1 key as stabilizer

Guides

- 1 OU material tray Single extension
- 3 OU telescopic slides Part pull-out
- 6 OU telescopic slides Full pull-out

Drawer unit model:

- 3x3 OU
- 1x3 OU, 1x6 OU
- 1 utility tray
- At 6 OU with suspension frame

Material / finish

Main unit and top cover:
 Three-layer particle board, FP/Y E1 version, directly coated, fire protection class B2

- Drawer tray: Sheet steel in black
- Castor diameter, 37 mm

Type 1

 Drawer trims and drawer handle: Plastic (PS)

Tvp 2

 Drawer trims in wood version, conductive, ESD drawer handle: Plastic (PS)

Tvp 3

- Drawer trims in wood version, drawer handle: Metal

Dimensions

- Height, 561 mm
- Depth, 600 or 800 mm
- Width, 435 mm

Colour combination

Final digit of order number .1:

- Main unit, top cover, drawer trims and handle: Light gray

Final digit of order number .2:

- Main unit, top cover and drawer trims: Light gray
- Handles: RAL 5003 sapphire blue Final digit of order number .5:
- Main unit, drawer trims and handles: RAL 7021 dark gray
- Top cover: Beech finish

Load rating

- 400 N per twin swivel castor

Standards

- Main unit and top cover: DIN 68765
- EN 438 for high pressure laminate

On request:

Various drawer unit locking, with master key

Supply schedule

1 mobile drawer unit, 10 OU

How supplied

Assembled



CIC20028

CIC20029


Mobile Drawer Unit in ESD model Technical data

- Main unit and top cover, conductive threelayer particle board FP/Y E1 version Directly coated, fire protection class B2
- Drawer trims in wood version, three-layer particle board FP/Y E1 version Directly coated, fire protection class B2
- Drawer handle, conductive, black (PS) - Requirements in acc. with EN 61340 and
- Requirements in acc. with EN 61340 and EN 438

Colou

- Main unit and front trims, light gray
- Handles: RAL 9011 black
- Trials/tests in acc. with IEC 61340-5-1, EN 438 T1 + T2

W	Н	D	CRS	OU	ESD	Туре	Order no.	UP
435	561	600		1-3-3-3	Standard	1	00.320.500.x	1 unit
435	561	600		1-3-6	Standard	1	00.320.501.x	1 unit
435	561	800		1-3-3-3	Standard	1	00.320.502.x	1 unit
435	561	800		1-3-6	Standard	1	00.320.503.x	1 unit
435	561	600		1-3-3-3	ESD	2	01.366.500.1	1 unit
435	561	600		1-3-6	ESD	2	01.366.501.1	1 unit
435	561	800		1-3-3-3	ESD	2	01.366.502.1	1 unit
435	561	800		1-3-6	ESD	2	01.366.503.1	1 unit
435	561	600		1-3-3-3	Standard	3	00.320.505.x	1 unit
435	561	600		1-3-6	Standard	3	00.320.506.x	1 unit
435	561	800		1-3-3-3	Standard	3	00.320.507.x	1 unit
435	561	800		1-3-6	Standard	3	00.320.508.x	1 unit



MOB00219

Inclined Tray Set

- For clear and transparent storage of forms and papers in drawers
 - With depth 600, up to 5 sections
 - With depth 800, up to 7 sections
- Material Plastic

DAC00006

Colour Black, not ESD

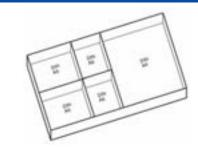
> Supply schedule 1 Tray section

Model	Order no.	UP
	00.320.539.9	1 unit



FI 100270

Metal Subdivider for Drawers



Material Plastic

Finish Black

> Note Subdivisions DIN A 5/DIN A 6 only in conjunction with DIN A 4 divider

Supply schedule 1 unit

Model	Order no.	UP
DIN A 4	00.320.538.9	1 unit
DIN A 5	00.320.537.9	1 unit
DIN A 6	00 220 526 0	1 unit

Knürr Dacobas® Free-Standing Unit Technical data

- Bonded main unit
- At 6 OU with suspension frame
- Guides:
- 1 OU Utility tray Easy pull-out
- 3 OU Telescopic slides Part pull-out
- 6OU Telescopic slides Full pull-out
- All telescopic slides enclosed
- Drawer catch
- Central lock system with exchangeable cylinder
- 1 Key as folding key

Material

- Sheet steel frame, zinc-passivated
- Extruded aluminium legs
- Worktop and covers, three layer particle board, FP/Y E1 version, fire protection class B2
- Worktop coating High-pressure plastic laminate
- Drawer trims and drawer handle, plastic (PS)
- Drawer main unit, sheet steel, black

Finish / Colour

- Worktop, covers, front trim and handle: light-grey
- Legs: powder-coated texture, RAL 5008, grey-blue

Colour combination

Final digit of order number .1

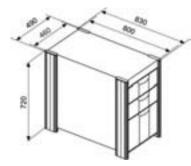
- Light-grey / RAL 5008, grey-blue

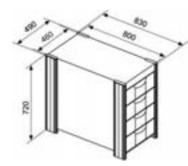
How supplied

Fully assembled

Kn	ürr	Dac	obas® Free-Standing Unit		
W	Н	D	OU	Order no.	UP
			2x6	00.320.510.1	1 unit
			2x3+1x6	00.320.511.1	1 unit
			4.2	00 220 512 1	1



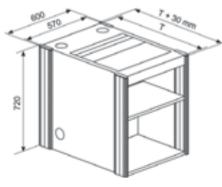




DAC00276 DAC00277



DAC00431



DAC00278

Knürr Dacobas® Printer Stand

Material

- Wooden main unit: bonded, three layer particle board, FP / Y E1 version, fire protection class B2
- Legs: extruded aluminium, powder-coated texture
- Worktop: three layer particle board, fire protection class B2, FP/Y E1, quality DIN68761, coated with high pressure plastic laminate.

- Finish / Colour Final digit of order number .1: - Worktop, wooden covers, coated RAL 7035 light-grey
- Legs, extruded aluminium, powder-coated texture, RAL 5008 grey blue

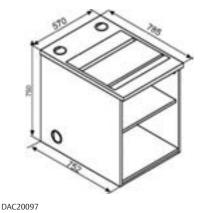
Standards

- DIN 68761 for worktops
- EN 438 HGS class for coating material

Supply schedule 1 Printer stand



Order no. 800 Variant 1 01.311.320.1 1 unit



Printer Stand, Open Model

- Open model
- Worktop with removeable parts for exact setting of printer types
- Integrated paper guide
- With insert panels for printer adjustment
- With fixed paper storage shelf
- With removeable front panel below for access to the cable space
- Removeable rear panel
- Cable entry, top and side

Standards

DIN 68761 for worktop EN 438 HGS class for coating material

Material / Finish

Main unit, insert panels, rear panel and worktop: three layer particle board, FP/Y E1 version, directly coated, fire protection class B2

Main unit, insert panels, rear panel and worktop, RAL 7035 light-grey

Supply schedule

1 Printer stand

How supplied Assembled

Further solutions on request

W	Н	D	Model	Order no.	UP
570	750	785		01.311.324.1	1 unit

Printer Stand Door

- Printer door to fit printer stand BN 01.311.324.1

- Doors can be locked with turning olive-shaped handle and cylinder lock


Material / Finish
Printer door, three layer particle board, FP/Y
E1 version, directly coated, fire protection

Colour RAL 7035 light-grey

Supply schedule 1 Printer stand door

How supplied
Pre assembled

W	Н	D	Model Order no.	UP
			01 311 325 1	1 unit



DAC00429

Sound-Absorbing Hood

- With plexiglass cover
- Sound attenuated
- With fan on right

class B2

Material

- Wooden main unit: Three layer particle board, FP/Y E1 version, fire protectionclass B2, coated with high pressure plastic laminate DIN 16926

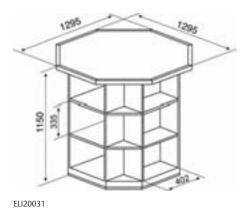
Finish / Colour

- Wooden main unit: light-grey
- Plexiglass: toned

Dimension

- Internal: Height 295 mm x depth 414 mm x width 500 mm
- External: Height 325 mm x depth 514 mm x width 570 mm
- Supply schedule
 1 Sound-absorbing hood
- How supplied Assembled

W	Н	D	h	d	w	Model	Order no.	UP
570	325	514	295	414	500		01.311.326.1	1 unit



High desk, Octagonal

- High desk: perfect for meetings Octagonal with storage options for folders and equipment
- Bonded main unit

Material / Finish

Worktop, main unit and shelves - three-layer particle board, FP/Y E1 version, directly coated, fire protection class B2

Standards

EN 438 class HGS for coating material

Colour


Worktop, main unit and shelves: light-grey

Supply schedule 1 Standing console

How supplied Assembled

Note

Further finishes on request!



DAC201	89

W	Н	D	Model	Order no.	UP
1295	1150	1295		01.315.722.1	1 unit



VHP21063



VHP21051



VHP21053

Modular LCD Monitor Wall

- Increasing information density easily organized on several displays
- More display space resolution stays the same
- High resolution increases legibility character size stays the same
- Increased system security other displays can accept data
- Mix of video and computer data either via direct connection or video split computer
 Diverse sizes and monitor combinations are possible on request

LCD monitor wall areas of application:

- TV studios, news studios, satellite monitoring
- Process display in control rooms, control and measuring stations
- Network Operation Centers (NOCs)
- Data centers computer monitoring
- Operation control centers police, fire department, rescue services
- Municipal traffic monitoring, security systems, video monitoring
- Airport and train station information terminals
- Reception areas

Practical benefits

- Low installation depth/lower space requirement good fit for small control rooms
- The monitor wall can be positioned in the room, regardless of what the building's walls are made of
- Optional rear panel covers provide optimum protection for cables and plugs
- A mixture of different display sizes is also possible
- Professional cable management integrated cable management in the rack side panels for professional installation
- Optional base cabinets create space for computers, power supplies and documentation
- The base cabinets provide spacious cable routing to the side panels of the monitor wall rack

Monitor Wall Complete with 4 Flat Screens 40"

- Flat screen mounting between the monitor wall vertical extrusions
- Stable and secure connection
- Monitors can swivel; tilt angle +15°/ -5°
- Base cabinet provides space for computers, all kinds of devices, and documentation
- Perforated rear panel with cover provides privacy screen and dust protection, and increases safety/security

Supply schedule

- 2 Knürr Elicon® range side panels; with integrated vertical cable routing and base stabilizers at the front and rear for the highest possible stability
- 2 crosspieces for fixing the TFT adapter; with integrated horizontal cable routing
- 4 TFT wall mounting brackets; tiltable (see page 9)
- 4 40" LCDs (Brand: Subject to manufacturer and technical changes due to short product cycles on the display market.)
- Network cable and VGA cable for 4 LCD monitors
- 1 base cabinet, consisting of 2 sliding door cabinets with full length worktop with post-forming edge
- Perforated rear panel, removable, consisting of 3 segments
- Mounting material

How supplied

Flat-packed kit, partially assembled

Dimensions

- Height 2,064 mm
- Total width 2,085 mm
- Clear width 1,975 mm
- Depth 330 mm
- Depth with base stabilizers 1,110 mm
- Base cabinet: Height 835 mm Width 1,975 mm
- Worktop depth 440 mm
- Shelves' useable depth 360 mm

Material

- Side panels extruded aluminum extrusions with aluminum die-cast stabilizers and head pieces
- Sheet steel cable duct covers, rolled
- Crosspieces sheet steel
- TFT wall mounting bracket extruded aluminum extrusion with sheet steel monitor adapters
- Perforated rear panel sheet steel
- Base cabinet high pressure plastic laminate, melamine-coated

Finish

- Side panels powder-coated, RAL 7021, dark gray
- Crosspieces, TFT wall mounting bracket and perforated rear panel – powdercoated, RAL 9006, white aluminum
- Base cabinet: main unit melaminecoated, dark gray; cover and sliding doors – melamine-coated in beech finish

Model	Order no.	UP
Monitor Wall Complete 2x2 40"	04.102.014.9	1 unit



ERG20060

Situation and Conference Desk as one unit

- Monitors can be manually tilted via the increment stop function, and must always be folded away for the functional unit's park position
- Cabling is via chain link-ups in the technical pedestal
- Master position is pre-programmed to three heights
- The control units are at the front on the right under the worktop levels



ERG20059

Media Wall

Media Wall with integrated monitors, cabinets and storage options; matches the overall room concept

Sliding Boards

10 sliding boards in magnetic model for maps and situation plans Additional cabinets, storage option and integrated flat screen




Note Further solutions on request



Chairs

21 to 27



Chairs

Control Station Cha	irs
Mr. 24	22
Recaro Guard L 24 h	23
Controller	23
Secur 24	24
Mr. Charm Chair Product Line	24
Early Bird Chair Product Line	25
Yeah Chair Product Line	26

Industrial Chairs

Control Station Chair, Mr. 24

- Seat and back support upholstery generously dimensioned for high sitting comfort
- Integrated lumbar support height and depth adjustment via ergonomically well situated operating elements on the rear side of the
- Basically with slide seat with sitting depth setting
- Headrest in leather, chromium-plated support
- Seat and backrest move in complete synchrony with the body
- Adaption to different user weights enables individual spring force setting
- Backrest inclination, practically continuous lo-
- Constant back support, even with working position reclined way back
- Vision height setting protected against dirt by sleeve packet
- Extremely robust armrests for 24-hour use
- -Soft castors for hard floors
- GS tested

27

- British Standard

Technical data

- Sitting depth setting from 400 to 460 mm Backrest width and height: 470 x 600 mm Seat width and depth: 470 x 400 mm

- Headrest height adjustment: 50 mm
- Headrest width and height: 360 x 150 mm

- Similar mechanism configured for a body weight of up to 200 kg
- Backrest inclination up to 32°
- Seat height setting from 420 to 515 mm
- Armrest height setting from 190 to 300 mm
- Armrest width setting: 2 x 50 mm
- Armrest depth setting: 80 mm

Cover: Tec wear and tear-proof cover material

Colour

Fabric: Black Castors, five-feet: Polished

Supply schedule

1 control station chair

How supplied Assembled

Note

Hard castors can be ordered for soft floors

W	Н	D	Order no.	UP
			00.350.073.9	1 unit
			Protective cover for headrests 00.350.074.9	1 unit



CIC20041



ERG20062

Recaro Guard L Control Station Chair - 24-Hour Chair

- Tilt and height adjustable headrest for relaxed working
- Twin air chamber/pelvic support
- High durability materials, both with the frame structure and with the covering materials (meets highly demanding requirements, as based on car seat designs)
- Armrests can be folded up and tilt adjusted
- Tested for the most extreme load rating
- Backrest inclination can be adjusted with hand wheel operated on both sides
- Extremely comfortable sitting provided by tightly structured upholstery
- High load rating mechanism with cantilever function
- Individual weight settings (approx. 60 130 kg)
- Extra-strong gas spring for height adjustment
- Well-dimensioned base for standing stability (external diameter: 720 mm)
- Adjustable thigh support
- -Soft castors for hard floors
- GS tested
- British Standard

Technical data

- Backrest width and height: 520 x 620 mm
- Seat width and depth: 550 x 560 mm
- Armrest width and length: 74 x 324 mm
- Headrest height adjustment range: 0 80 mm
- Headrest angle adjustment: 0 35°

Material

Cover: Artificial leather-fabric

Colour

Artificial leather and fabric: Black Castors, five-feet: Polished

Supply schedule

1 Recaro Guard Control Station Chair 1 protective cover for headrest

How supplied Assembled

Note

Hard castors can be ordered for soft floors

W	Н	D		Order no.	UP
				00.350.072.1	1 unit
			Protective cover for headrests	00.350.077.1	1 unit



ERG20063

Control Station Chair, Controller

- For 24-hour use in control and monitoring centres, operations control consoles or air traffic control towers
- Wide ergonomically formed upholstery
- Side surfaces covered with leather, centre area with material for excellent humidity regulation and breathing
- Head spport can be adjusted in height and tilt
- Backrest tilt, 0°-16°
- Dynamic state (seat and backrest surface in combined movement) and free springing state (fixed seat and backrest surface but springing setting)
- 10 cm wide, lift-up and height adjustable armrests
- At the lower back, the backrest is euipped with an inflatable pelvic support
- The pivot point for the backward tilt of the Controller is directly under the front of the seat pan. The feet consequently always remain on the floor and the blood flow is never disturbed.

Technical data

- Width and height of the backrest 52x60 cm
- Width and height of the seat surface 52x60 cm
- Width and height of the headrest 52x60 cm
- Width and length of the armrests 9.5x34 cm

Material

Cover: leather-staccato, teflon-coated

Colour

Fabric: black

Castors, five-feet: polished

Supply schedule

1 Control station chair, Controller 1 Protective cover for neck support

How supplied Assembled

W	Н	D	Model	Order no.	UP
				00.350.070.1	1 unit
			Extra protective cover for neck support	00 350 071 1	1 unit



ERG20064

Secur 24 Control Station Chair

- For 24-hour use in control and monitoring rooms, operations centers and control consoles
- Ergonomic and stabilizing lateral guide for correct orthopedic vertical sitting position
- Reclining angle between 102° and 124°
- Ergonomically shaped seat design
- Extremely durable cover for 24-hour/7-day constant use
- Reclining function, free moving or in five engaged positions, from "upright" working position to "completely reclined" relaxing position
- Tried, tested and proven attenuator for spring mechanism
- Fold-back headrest; height-adjustable, folding back to the head
- Big folding armrests

Technical data

- Seat width, 500 mm
- Seat depth, 460 mm
- Backrest width, 500 mm
- Backrest height, 600 mm

Material

Extremely durable special fabric cover

Colour

Fabric: Black Castor base: Polished

Supply schedule

1 control station chair

How supplied

Preassembled

W	Н	D	Model Order no.	UP
			00.350.075.9	1 unit



ERG20065

DAC20112

Mr. Charm

Swivel Chair, Mr. Charm

- Dynamic sitting with Similar mechanism with spring-loaded adjustment
- Backrest completely fabric covered, adjustable at almost every height
- Leaning incline, 4-way lockable
- Backrest pressure individually adjustable
- Seating height adjustment with gas spring with bounce mechanism
- Plastic-ring armrests
- Functional neck support covered with artificial leather
- Steel base with plastic covering
- Castor diameter, 65 mm

Visitor chair

- Backrest completely fabric covered
- Frame of round tube, black, powdercoated
- Plastic armrests
- Stackable

Material

- Padding: wool, very high abrasion resistance
- 100% new wool, wool seal of quality, 400 g/m2 surface weight
- Meets requirements of fire protection standard EN 1021 parts 1 and 2
- Abrasion test in accordance with DIN EN ISO 12947 - 2 (Martindale)

Model	Order no.	UP
Swivel Chair, Mr. Charm, with armrests and neck support,		
high backrest, fabric, black	00.350.091.9	1 unit
Swivel Chair, Mr. Charm, with armrests, high backrest, fabric, black	00.350.092.9	1 unit
Swivel Chair, Mr. Charm, with armrests, medium-height backrest, fabric, black	00.350.093.9	1 unit
Visitor Chair, Mr. Charm, with armrests, stackable, cantilever, fabric, blac	00.350.094.9	1 unit

Early Bird

Early bird swivel chair

- Dynamic sitting with Similar mechanism with spring-loaded adjustment
- Backrest, plastic
- Backrest with integrated Lordosen adjust-
- Leaning incline, 4-way lockable Backrest pressure individually adjustable
- Removable padding
- Seating height adjustment with Sedo Lift with mechanical locking device
- With 3D-adjustable armrests
- Aluminium foot, silver
- Castor foot diameter 65 mm

Visitor chair

- Back pan, plastic Four leg frame of round tube, coated Removable padding

Material

- Padding: wool, very high abrasion resistance
- 100% new wool, wool seal of quality, 400 g/m2 surface weight
- Meets requirements of fire protection standard EN 1021 parts 1 and 2
- Abrasion test in accordance with DIN EN ISO 12947 - 2 (Martindale)

Model	Order no.	UP
Swivel Chair, Early Bird, with armrests, black fabric	00.350.087.9	1 unit
Swivel Chair, Early Bird, without armrests, black fabric	00.350.088.9	1 unit
Visitor Chair, Early Bird, without armrests, cantilever, black fabric	00.350.089.9	1 unit







DAC20107



DAC20108



DAC80001



DAC80002



DAC80003

Yeah With/without armrests, with/without ESD

Yeah Swivel Chair

- Dynamic sitting with Similar mechanism with spring-loaded fast adjustment - Height adjustable backrest with
- with comfort padding
- Leaning incline, three-way lockable
- Seat and backrest move in complete synchrony with the body
- Backrest pressure individually adjustable
- Seat height setting with gas spring
- Plastic foot, black
- Castor diameter, 50 mm

Yeah ESD Swivel Chair

- Design as with standard, additionally in ESD
- Aluminum foot, black with 65 mm castor diameter

Yeah Visitor Chair

- Without armrests
- Robust plastic back, black, front side padded
- Four leg round tube frame, 25 mm, powder-coated
- Stackable
- Plastic glide

Material

- Padding: Wool, very high abrasion resistance
- 100% new wool, wool seal of quality, 400 g/m2 surface weight
- Meets fire protection standard requirements EN 1021 parts 1 and 2
- Abrasion test in accordance with DIN EN ISO 12947 - 2 (Martindale)

- Padding: ESD electrostatic discharge fabric
- 95% polyacrylic, 4% polyester, 1% stainless steel fibers, approx. 460 g/m² surface
- Meets requirements of fire protection standard EN 1021 parts 1 and 2
- Abrasion test in accordance with DIN EN ISO 12947 - 2 (Martindale)

Model		Order no.	UP
Yeah Swivel Chair	With armrests, black fabric	00.350.040.9	1 unit
Yeah Swivel Chair	Without armrests, black fabric	00.350.041.9	1 unit
Yeah Swivel Chair	With armrests, black fabric, ESD	00.350.042.9	1 unit
Yeah Swivel Chair	Without armrests, black fabric, ESD	00.350.043.9	1 unit
Yeah Swivel Chair	Without armrests, blue fabric, ESD	00.350.044.9	1 unit
Yeah Swivel Chair	With armrests, high backrest, black fabric	00.350.046.9	1 unit
Yeah Swivel Chair	With armrests, high backrest, black fabric, ESD	00.350.045.9	1 unit
Yeah Visitor Chair	Without armrests, stackable, black fabric	00.350.047.9	1 unit



SAM80004

Industrial Chair Technical data

The Sintec chairs each consist of a "basic" chair and the corresponding padding set (seat surface and backrest) of material or integral foam. The extremely sturdy fitting is made using Velcro strips.

Ergonomic seating design

An anatomically shaped seat surface automatically supports the correct sitting position and provides permanent contact for the upperbody to the backrest. The integrated pelvic support prevents the pelvis from sagging. The vertebra is maintained in its anatomically natural S-shape, the discs are significantly relieved and sitting with a "round back" is never permitted, right from first use.

The rounded-up front seat edge reduces pressure strains in the upper thigh area. Blood build-ups in the legs is also prevented. An integrated "anti-slide arch" prevents the body from sliding forward both when sitting leaning forward and when leaning back. The supportive contact for the backrest is always maintained. Spacious seat surface dimensions provide optimal sitting comfort. Seat width 48 cm, seat depth 42 cm.

Note
More types on request!

Backrest designed with the body shape in mind


The flexible upper part of the backrest provides springing support for all bodymovements. The upper body is relieved, the blood flow of the back muscles is provided with the correct support.

The integrated spinal support ensures optimal relief for the back in the vertebral area and preventssitting with a curved back. The specifically reduced backrest width in the upper area provides optimal room for movement for arms and upper body. A high backrest (420 mm) supports the entire vertebra over a large surface. The grooves worked into the seat surface and backrest ensure optimal air circulation and a healthy micro-climate of the workenvironment chair.



System Lamps

29 to 33



Lamps

Important information

Our workstation lamps are supplied as standard with a universal adapter. Please order the corresponding adapter for

the respective piece of Knürr furniture for your lamps.

Lamp adapter for Knürr Dacobas® product line: BN 00.350.156.x

Colour

.1 = RAL 5008, grey blue

Supply schedule

1 Adapter bolt 1 Cap, 3/4

Knürr Elicon®

- For desk with side panel height 760 mm BN 00.351.031.7

(for mounting on the vertical extrusions,

- For control console workstation with side panel heights 1610 mm and 2060 mm BN 00.350.157.x (for frontal mounting on vertical extrusions)

Colour

.1 = RAL 7035 light-grey .9 = RAL 7021 dark-grey

Supply schedule 1 Adapter set



ELI00056

Office and EDP - Workstation Lamp "Delight"

Technical data

- Office and EDP workstation lamp "Delight"
- 2 Compact fluorescent tubes, 9 watt each
- Coated parabolic grid in luminaire head prevents direct or reflected glare
- Supply voltage: 230 V/50 Hz
- Series reactor in the mains plug
- Lamp casing made of impact-resistant plastic with 3-D joint
- Joints, spring relieved
- Weight, 2.2 kg

Dimensions

- Column 445 mm
- Arm 400 mm
- Luminaire head 223x210x57 mm
- Mains cable, approx. 2.5 m, Euro plug

- Rods/bars: RAL 9005 black
- Luminaire head: RAL 9005 black

Supply schedule

1 Workstation lamp

1 Universal mounting adapter

W	Н	D	Model	Order no.	UP
				00.350.152.9	1 unit



DAC00390

Office and EDP - Workstation Lamp "Cirrus"

Technical data

- Compact fluorescent tube, 18 watt
- Coated parabolic grid in luminaire head prevents direct or reflected glare
- Supply voltage: 100/120/230 V; 50/60 Hz
- Electronic series reactor in the luminaire head
- Joints, spring relieved
- Luminaire head made of impact-resistant plastic

Dimensions

- Lamp body: 300x148x59 mm
- Column 420 mm
- Arm 385 mm
- Mains cable: 2.7 m, Euro plug

Colour

- Rods/bars: RAL 9005 black
- Luminaire head: RAL 9005 black

Supply schedule

- 1 Workstation lamp
- 1 Universal mounting adapter

W	Н	D	Model	Order no.	UP
				00.350.153.9	1 unit



DAC20095

Office and EDP - Workstation Lamp "Diva"

Technical data

- Compact fluorescent tube, 11 watt
- Coated parabolic grid in luminaire head prevents direct or reflected glare
- Supply voltage, 230-240V/50/60 Hz
- Electronic series reactor
- Joints, spring relieved
- Luminaire head and lamp rods/bars: aluminium extrusion, anodised

Dimensions

- Column 475 mm
- Arm 396 mm
- Luminaire head: Diameter 68x386 mm
- Mains cable, approx. 3 m, Euro plug

Co	loui

- Rods/bars: aluminium colours, anodised
- Housing: aluminium colours, anodised

Supply schedule

- 1 Workstation lamp
- 1 Universal mounting adapter

W	Н	D	Model	Order no.	UP
				00.350.158.9	1 unit



"Tycoon" Stand Lamp

Technical data

- 4x55 watt compact fluorescent lamps
- Power consumption: Approx. 235 watt
- Weight: Approx. 19.8 kg
- Base, free-standing
- Connection: Safety plug, approx. 3.0 m Supply voltage: 230–240 V / 50/60 Hz Light distribution: Mostly indirect

- Luminaire head can be rotated by 90° Head connection can be rotated by 45°
- Reflector removable, for easy cleaning
- Lamp base: C-shaped, flat
- Switch: Multifunctional switch
- Operating device: EVG

Dimensions

- Lamp body: 609x936x47
- Total height 1,892 mm
- Round steel tube, diameter, 35 mm

Material

- Lamp housing: Aluminum/plastic
- Lamp rods/bars: Round steel tube

Finish/colour

- Lamp body and lamp bars/rods: Silver-metallic
- Supply schedule 1 stand lamp

w	Н	D	Model	Order no.	UP
				00.350.160.9	1 unit

DAC20190



SAM20051

"Minela" LED Workstation Lamp

Technical data

- 5 W high-power multi-chip LED
- Supply voltage: 100 240 V / 50/60 Hz
- Dimmable

Dimensions

- Mains cable, approx. 2.3 m
- Column, 221 mm Arm, 531 mm Luminaire head: 154x59x21 mm

Colour White

Supply schedule

1 universal lamp 1 desk clamp

W	Н	D	Model Order no.	UP
			00.350.161.1	1 unit



SAM00030

Workstation Lamp

- 2 Fluorescent tubes, 36 W
- Luminaire head, 90 x 105 mm Length: 910 mm

Supply schedule 1 Workstation lamp 2 Mounting adapters Mounting material

W	Н	D	Model	Order no.	UP
				04 105 121 1	1 unit



SAM00032

Retractable Lamp

- Coated parabolic grid prevents direct or reflected glare
- Supply voltage: 230 V/50 Hz
- Colour
 - RAL 7035 light-grey
 - For fixing to the perforated cross panel (on top support) of SAM workstations
- Pull out by 1000 mm
- 2 Fluorescent tubes, 36 W
- Luminaire head, 90 x 105 mm Length: 910 mm
- Supply schedule

1 Zugpendelleuchte Mounting material

W	Н	D	Model	Order no.	UP
				04.105.120.1	1 unit



ELM00058

Luminestra Rack Lamp

- With 13 watt fluorescent tube
- With on/off rocker switch
- With 2 m mains cable and "SCHUKO" plug
- Complete mounting material

Colour White

Supply schedule
1 Luminestra rack lamp
2 Mounting brackets
Mounting material

W	H	D	Model	Order no.	UP
65	65	365		01.131.227.9	1 unit



System Accessories

35 to 38



System Accessories

Products

Flat screen support	36
Functional rails	37
Accessories for	
mulit-functional rails	38

Flat Screen Support

- For mounting on Knürr double functional rails
- Flat screen holders for fixing with VESA adapters, 75/100mm
- Swivel arm for depth adjustment or gas pressure spring arms for height adjustment
- Fast swap-out with rail adapters
- Any horizontal positioning on double functio-

- Supply schedule
 1 flat screen support
- Type E, F and G with pre-mounted height adjustment panel
- Fixing material

How supplied Flat-packed kit

Dimensions

- VESA adaption - 75/100mm

Material

- Swivel arm die-cast aluminum
- Adapter plates Sheet steel
- Gas pressure spring arm covers plastic

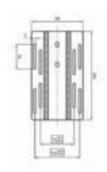
Finish

Metal parts - powder-coated, RAL 9006, white aluminum

Model	Height adjustment plate	Load rating	Order no.	UP
Type A, short		12 kg	01.316.206.1	1 unit
Type D, short		12 kg	01.316.210.9	1 unit
Type E, medium	•	10 kg	01.316.211.9	1 unit
Type F, long	•	10 kg	01.316.212.9	1 unit
Type G, double joint	•	8 kg	01.316.213.9	1 unit







height adjustment panel





CIC20032 Typ E



Typ F





DAC20028

Functional Rails with Workstation Superstructure

- Rail system with desk clamp
- For Knürr Elicon® worktops 30 mm, or Knürr Dacobas® control console corner worktops 20 mm
- For flat screens up to 22"
- Can be upgraded at any time
- Rails can be mounted on two heights
- For TFT adapter and organizational accessories
- Up to 48 kg load capacity

Supply schedule

- 1 double functional rail
- 1 stay tube set
- Mounting material

How supplied Flat-packed kit

Dimensions

- Various widths
- Height 323 mm
- Tube diameter 40 mm

Material

- Aluminum extrusion double functional rail
- Die-cast aluminum desk clamps
- Steel tube

Finish

Metal parts – powder-coated, RAL 9006, white aluminum

Desk system	W	Model	Order no.	UP
Knürr Elicon®	660		04.303.090.9	1 unit
Knürr Elicon®	1060		04.303.091.9	1 unit
Knürr Elicon®	1460		04.303.092.9	1 unit
Knürr Dacobas®	1400	90°-trapezoid corner	01.315.096.9	1 unit



ERG00040

VESA Fast Change Plate

- Quick, tool-less monitor swap-out via spring balancer
- For adapting VESA 75/100 threaded connections
- With height adjustment holes
- For monitors up to 22'
- Low installation depth only 15 mm

Supply schedule

- 1 adapter plate
- Mounting material

How supplied Flat-packed kit

Dimensions

- Width 130 mm
- Height 170 mm
- Depth 15 mm

Material Sheet steel

Finish

Powder-coated, RAL 9006, white aluminum

Model	Order no.	UP
Fast change plate	01.316.239.9	1 unit

You will find further flat screen supports in our current Ergonomic Flat Screen Support brochure



Accessories for Multi-Functional Rails

- Organizational elements, compatible design for Knürr multi-functional rails
- 430 mm console also perfect as telephone stand
- Supply schedule
 1 cable duct

 - Mounting material

- How supplied Flat-packed kit
- Material Sheet steel
- Finish Powder-coated, RAL 9006, white aluminum

Model	Order no.	UP
Tray shelf DIN A4	04.300.400.9	1 unit
Box with note pad	04.303.103.9	1 unit
Tray shelf DIN A3	04.300.401.9	1 unit
Tray console 430 mm	04.303.106.9	1 unit
Tray console high 430 mm	04.303.107.9	1 unit
CD rack	04.300.402.9	1 unit
Magazine file DIN A4	04.303.110.9	1 unit







DAC20089 Box with note pad



DAC00600 Tray shelf DIN A3




DAC20091 Tray console 430 mm



DAC80101 Tray console high 430 mm



DAC20083 CD rack



DAC20090 Magazine file DIN A4



Knürr DI-STRIP®

Socket Strips

39 to 56



Socket Strips

	••			- DI	
Kn	ürr	D	-51	IKI	

Strong Points	41
GST18 Plug system	42
GST18 Plug system france	44
Accessories	45
3 Phase in workstations for	
electronic engineers	
with GST 18	46
Classic	47
Compact	48
Protector	49
Safety Basic	52
Safety Standard	53
Master-Slave	54
Combi	55
Ampere meter	56








2 DOS00312



3 DOS00317



4 DOS00365



5 DOS00721



6 DOS00318

You will find more information on Knürr DI-STRIP® at: www.knuerr-distrip.com



7 DOS00366

8 DOS20131



9 DOS20134



10 DOS20142

Knürr DI-STRIP® Strong points

Robust!

Plug field protected with raised casing edges.

Stability

High stability and torisional strength provided with closed sheet steel casing.

Electrical safety

Full power to all connected consumers with full-length brass busbar. Shock hazard-proof and low contact resistance with double spring contacts.

4 19" installation

Optimum use of space with 19" installation:

- With low height, 1 U (44.45 mm)
- With 45° positioning of the sockets

International compatibility

Numerous standard products in accordance with international standards. Special models on request.

Flexibility

Plenty of room for movement with 2.5 m power supply cable. Flexibility provided by standard plug with dual earthing system.

7 Aesthetics

Appealing design with extruded casing and design side panelsin visible area.

8 Cost-conscious

Quick and easy mounting on the rack extrusion.

Universal

1 and 3-phase systems.

Modularity

Socket strip modules can be easily combined using plug-in connections.

Connectability

Proven GST18 plug-in system for connecting socket strip modules.

11 Certifications

Worldwide approvals and certifications are a quality feature.



9 DOS20134



10 DOS20144



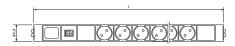
11 DOS00317



DOS20060

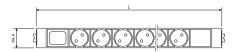


DOS00663



DOS20045

With switch



DOS20046

Without switch

DI-STRIP GST18 PLUG SYSTEM (WIELAND) COMPACT Standard DIN 49 440 (VDE)

- Quick and efficient plug connection system
- Plug-in electro-installation in place of conventional wiring
- Speed:
- Due to simple plugging together of preconfiqured elements
- Flexibility:
- Due to the cable (cable length)
- Efficient:
- Easy exchange of socket strips, without cabling expenses
- Safety:
 - Due to plug system, all faulty installations are excluded
- Space-saving:
 - Use of protection and switching functions can be extended to additional socket strips with no loss of plugging space by extending cable (maximum load rating of 16 A)

Material / Finish

Casing: closed sheet-steel extrusion, zincplated, powder-coated texture Plastic parts: polyamide PA6 (UL 94 V0), recycleable Internal conductor: full-length busbar, brass

Dimensions

Socket spacing: 50 mm Height: 45.5 mm Casing width: 44.4 mm (= 1 HU) Cable feed: 2.5 m

Approvals

CE label in accordance with the low potential guideline 2006/95/EWG, EMC guideline 2004/108/EWG VDE Certificate

Colour combination

RAL 7035 light-grey Plastic parts: RAL 7035 light-grey

Load rating 250 VAC/10 A

Supply schedule

1 Socket strip

2 Mounting brackets

L	S	n	F1	F2	19"	Safe	Model	Order no.	UP
583	•	6	•				with switch	03.302.206.1	1 unit
422	•	3	•				with switch	03.302.203.1	1 unit
533		7	•					03.300.207.1	1 unit
383		4	•					03.300.204.1	1 unit



DOS20072

Knürr DI-STRIP® SAFETY BASIC With GST18 plug system

- With overvoltage protection
- Technical description, see page 52

L	S	n	F1	F2	19"	Safe	Model	Order no.	UP
433								03.316.204.1	1 unit



DOS20073

Knürr DI-STRIP® SAFETY STANDARD With GST18 plug system

- With overvoltage protection, with integrated mains filter and lit switch
- Technical description, see page 53

L	S	n	F1	F2	19"	Safe	Model	Order no.	UP
583								03.318.205.1	1 unit



DOS00464

Knürr DI-STRIP® MASTER SLAVE With GST18 plug system

- Technical description, see page 54

L	S	n	F1	F2	19"	Safe	Model	Order no.	UP
583								03.314.205.1	1 unit



DOS20112



DOS20107



DOS20106 Output for further cabling

Knürr DI-STRIP® Euro Socket System, IEC 320 With GST18 plug system

- With 3-way Euro combinations of IEC 320 sockets
- Without fuse protection

Material / Finish

Casing: Closed sheet steel extrusion, zinc-passivated, powder-coated texture Plastic parts: Vampamid 6 0024 VO (UL94), recyclable

Dimensions

Socket spacing: 24 mm Height: 45.5 mm Casing width: 44.4 mm (= 1 U)

Approvals/certificates

- CE Symbol in accordance with Low Voltage Directive 2006/95/EC
- EMC Directive 2004/108/EC
- Innova-GS

Input

- CSA NRTL/C
- CB-scheme

Colour

Casing: RAL 7035 light gray Plastic parts: RAL 7021 dark gray

Load rating 100-240 Vac/10 A

Approval symbols for IEC 320 3-way Euro combinations

VDE, UR, CSA

Supply schedule

1 socket strip 2 mounting brackets

2 19" mounting brackets (additional with 19" installation option)

L	S	n	F1	F2	19"	Safe	Model	Order no.	UP
383		6	•					03.600.206.1	1 unit



DOS20110

Knürr DI-STRIP® Safety Basic Euro Socket System IEC 320 With GST18 plug system

- With overvoltage protection
- Technical description, see page 52

L	S	n	F1	F2	19"	Safe	Model	Order no.	UP
483		6						03.616.206.1	1 unit



DOS20109

Knürr DI-STRIP® Safety Standard With GST18 plug system

- With overvoltage protection with integrated mains filter
- Technical description, see page 53

L	5	n	F1	F2	19"	Sate	Model	Order no.	UP
483		6						03.618.206.1	1 unit

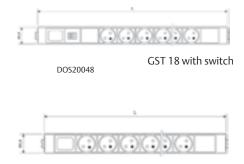


DOS20204

Knürr DI-STRIP® Ampere meter mit GST18 Stecksystem

- Technical description, see page 56

L	S	n	F1	F2	19"	Safe	Model	Order no.	UP
183		1						03.606.200.1	1 unit



DOS20047

GST 18 without switch

Knürr DI-STRIP® Compact GST 18 Plug System (Wieland) Standard CEE 7 V (UTE) / France

- Quick and efficient plug connection system
- Plug-in electro-installation in place of conventional wiring
- Speed:
 - Due to simple plugging together of preconfigured elements
- Flexibility:
- Due to the cable (cable length)
- Efficient:
- Easy exchange of socket strips, without cabling expenses
- Safety:
 - Due to plug system, all faulty installations are excluded
- Space-saving:
- Use of protection and switching functions can be extended to additional socket strips with no loss of plugging space by extending cable (maximum load rating of 16 A)

Material / Finish

Casing: closed sheet-steel extrusion, zinc-plated, powder-coated texture Plastic parts: polyamide PA6 (UL 94 V0), recycleable Internal conductor: full-length busbar, brass **Dimensions**

Socket spacing: 50 mm Height: 45.5 mm Casing width: 44.4 mm (= 1 HU)

Approvals

CE Label in accordance with the low potential guideline 2006/95/EWG, EMC guideline 2004/108/EWG

- BV-GS
- CB-scheme
- Colour

RAL 7035 light-grey Plastic parts: RAL 7035 light-grey

Load rating 250 VAC/10 A

Supply schedule

1 Socket strip 2 Mounting brackets

L	S	n	F1	F2	19"	Safe	Model	Order no.	UP
583	•	6	•			•	with switch	03.402.206.1	1 unit
433	•	3	•			•	with switch	03.402.203.1	1 unit
533		7	•			•		03.400.207.1	1 unit
383		4	•			•		03.400.204.1	1 unit



DOS20051

Knürr DI-STRIP® Safety Basic With GST 18 plug system / France

- With overvoltage protection
- Technical description, see page 52

L	S	n	F1	F2	19"	Safe	Model	Order no.	UP
433		4				•		03.416.204.1	1 unit



DOS20052

Knürr DI-STRIP® Safety Standard With GST18 plug system

- With overvoltage protection, with integrated mains filter and lit switch
- Technical description, see page 53

L	S	n	F1	F2	19"	Safe	Model	Order no.	UP
583		5				•		03.418.205.1	1 unit



DOS20054

Knürr DI-STRIP® Master Slave With GST18 plug system

- Technical description, see page 54

L	S	n	F1	F2	19"	Safe	Model	Order no.	UP
533		5				•		03.414.205.1	1 unit



Power Supply Cable, 1-Phase Accessories for GST 18 plug system

- Mains plug CEE/VII - GST18 socket (Wieland)

- Cable, H05VV-F 3G 1.5 mm²

Colour White

L	S	n	F1	F2	19"	Safe	Model	Order no.	UP
2000								04.000.040.0	1 unit
5000								04.000.041.0	1 unit

DOS00467





DOS20105

Connection Cable Accessories for GST 18 plug system

- GST 18 plug

- GST 18 socket

Cable, H05VV-F 3G 1.5 mm²

Colour

For color coding circuits (e.g. UPS)

L	S	n	F1	F2	19"	Safe	Model	Order no.	UP
200							White	04.000.042.0	1 unit
200							Black	04.000.042.9	1 unit
500							White	04.000.037.0	1 unit
500							Black	04.000.037.9	1 unit
1000							White	04.000.044.0	1 unit
1000							Black	04.000.044.9	1 unit
5000							White	04.000.045.0	1 unit



DOS00471

GST18 Socket Part

- With screw terminal for cross-section 1.5-2.5 mm² with cable strain relief

- For individual, customer-side connection

Colour White

Order no. Model 04.000.046.0 1 unit



DOS00470

GST18 Plug Part

- With screw terminal for cross-section 1.5-2.5 mm2 with cable strain relief

- For individual, customer-side additional cabling

Colour White

L	S	n	F1	F2	19"	Safe	Model	Order no.	UP
								04.000.047.0	1 unit

3-Phase in workstations for electronic engineers with GST18 **Strong points**



1 DOS20132

2 DOS20135

Effort

In many sectors ike in the workstation for electronic engineers

Solution

3-phase plug system, e.g. 96 A and more with redundant feed

Advantages

- Modularity
- Plug-in capability (no wiring required)
- Expandability
- Cascadability
- Easy implementation of redundancies / UPS secured circuits
- Mix of, for example, DIN protected contacts / IEC 320 Euro systems
- Installation position freely



Power Supply Cable, 3-Phase Accessories for GST 18 plug system

- GST 18 socket for connecting GST18i5 distributor
- Cable: HO5VV-F 5G 2.5 mm²

block with 3 phases - 5-pole (L1, L2, L3, N, PE) 250/400 V ~

L	S	n	F1	F2	19"	Safe	Model	Order no.	UP
200	0							04 000 048 0	1 unit

Colour

Colour

Black

Black



DOS20104

DOS20103


GST18i5 Distributor Block, 3-Phase

- For individual connection at the customer
- Modular plug-in connection
- Distribution of 3 phases on various sockets
- Including mounting panel

L	S	n	F1	F2	19"	Safe	Model	Order no.	UP
								04.000.038.9	1 unit

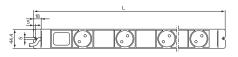


DOS00403



DOS00260

mit Schalter



DOS00261 ohne Schalter

Knürr DI-STRIP® Classic Standard DIN 49 440 (VDE)

- Optionally with lit switch, 2-pole switching
- Socket rotation: 45°
- Cable feed: H05VV-F 3G 1.5 mm²
- Moulded right angle plug

Material / Finish

Casing: closed sheet-steel extrusion, zinc-plated, powder-coated texture Plastic parts: polyamide PA6 (UL 94 V0), recycleable Internal conductor: full-length busbar, brass Cable feed: PVC

Dimensions

Socket spacing: 100 mm Height: 45.5 mm Casing width: 44.4 mm (= 1 HU) Cable feed: 2, 5 m

Approvals

CE Label in accordance with the low potential guideline 2006/95/EWG, EMC guideline 2004/108/EWG VDE Certificate

Colour

Final digit of order number .1: RAL 7035 light-grey Final digit of order number .6: Casing, RAL 2003, pastel orange Plastic parts: RAL 7035 light-grey

Load rating 250 VAC/16 A

Supply schedule 1 Socket strip 2 Mounting brackets

L	S	n	F1	F2	19"	Safe	Model	Order no.	UP
1783		17	•					03.300.067.x	1 unit
1383		13	•					03.300.063.x	1 unit
983		9	•					03.300.059.x	1 unit
583		5	•					03.300.055.x	1 unit
1733	•	16	•				with switch	03.302.066.x	1 unit
1333	•	12	•				with switch	03.302.062.x	1 unit
933	•	8	•				with switch	03.302.058.x	1 unit
533	•	4	•				with switch	03.302.054.x	1 unit



DOS00401

with switch



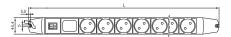
DOS00262

with switch



DOS20020

without switch



DOS20021

with switch



DOS00263

without switch

Knürr DI-STRIP® Compact Standard DIN 49 440 (VDE)

- Optionally with lit switch, 2-pole switching
- 19" Installation option (with length 483 mm)
- 2 Versions: Standard side panel or Design side panel
- Socket rotation: 45°
- Cable feed: H05VV-F 3G 1.5 mm²
- Moulded right angle plug

Material / Finish

Casing: closed sheet-steel extrusion, zinc-plated, powder-coated texture Plastic parts: polyamide PA6 (UL 94 V0), recycleable

Internal conductor: full-length busbar, brass Cable feed: PVC

Dimensions

distance of the sockets: 50 mm Height: 45.5 mm Casing width: 44.4 mm (= 1 HU) Cable feed: 2, 5 m

Approvals

CE Label in accordance with the low potential guideline 2006/95/EWG, EMC guideline 2004/108/EWG VDE Certificate

Colour

Final digit of order number .1: RAL 7035 light-grey Final digit of order number .6: Casing, RAL 2003, pastel orange Plastic parts: RAL 7035 light-grey

Load rating

250 VAC/16 A

Supply schedule

- 1 Socket strip
- 2 Mounting brackets
- 2 19" Mounting bracket (additional with 19" installation option)

L	S	n	F1	F2	19"	Safe	Model	Order no.	UP
883		15	•					03.300.015.x	1 unit
732		11		•				03.300.111.x	1 unit
683		11	•					03.300.011.x	1 unit
532		7		•		•		03.301.107.x	1 unit
532		7		•				03.300.107.x	1 unit
483		7	•		•			03.300.007.x	1 unit
382		4		•		•		03.301.104.x	1 unit
382		4		•				03.300.104.x	1 unit
333		4	•					03.300.004.x	1 unit
883	•	14	•				with switch	03.302.014.x	1 unit
732	•	10		•			with switch	03.302.110.x	1 unit
683	•	10	•				with switch	03.302.010.x	1 unit
532	•	6		•		•	with switch	03.303.106.x	1 unit
532	•	6		•			with switch	03.302.106.x	1 unit
483	•	6	•		•		with switch	03.302.006.x	1 unit
382	•	3		•		•	with switch	03.303.103.x	1 unit
382	•	3		•			with switch	03.302.103.x	1 unit
333	•	3	•				with switch	03.302.003.x	1 unit



DOS20065

With fault current circuit breaker



DOS00264 With fault current circuit breaker

Knürr DI-STRIP® Protector FI Standard DIN 49 440 (VDE)

Protector FI

Fault current protection switch for operator protection

- Prevents electrical and fire accidents with safe and rapid switching off
- Activates with fault current, e.g. accidental contact of mains voltage-carrying parts with defective insulation
- Residual operating current $I\Delta = 10$ mA for alternating and intermittent fault direct current
- Reaction time 10 30 ms
- 19" Installation option (with length 483 mm)
- Rotation of the sockets: 45°
- Cable feed: H05VV-F 3G 1.5 mm²
- Moulded right angle plug

Material / Finish

Cable feed: PVC

Casing: closed sheet-steel extrusion, zincplated, powder-coated texture Plastic parts: polyamide PA6 (UL 94 V0), recycleable Internal conductor: full-length busbar, brass

Dimensions

Socket spacing: 50 mm Height: 78 mm Casing width: 44.4 mm (= 1 HU) Cable feed: 2, 5 m

Approvals

CE Label in accordance with the low potential guideline 2006/95/EWG, EMC guideline 2004/108/EWG

Colour

RAL 7035 light-grey Plastic parts: RAL 7035 light-grey

Load rating

250 VAC/16 A

Supply schedule

- 1 Socket strip
- 2 Mounting brackets
- 2 19" Mounting brackets (additional with 19" installation option)

L	S	n	F1	F2	19"	Safe	Model	Order no.	UP
883		13	•					03.304.013.1	1 unit
683		9	•					03.304.009.1	1 unit
483		5	•		•			03.304.005.1	1 unit

P.P.P.P.

DOS00692

With circuit breaker



DOS00264

With circuit breaker

Knürr DI-STRIP® Protector LS Standard DIN 49 440 (VDE)

Protector LS

- Circuit breaker for overload and short cir-
- Protects cables and feeds with rapid switching off with short circuit and defined delayed cutoff with overload
- Circuit breaker: 16 A
- Tripping chatacteristic type B, 2-pole
- 19" Installation option (with length 483 mm)
- Socket rotation: 45°
- Cable feed: H05VV-F 3G 1.5 mm²
- Moulded right angle plug

Material / Finish

Casing: closed sheet-steel extrusion, zinc-plated, powder-coated texture Plastic parts: polyamide PA6 (UL 94 V0), recvcleable

Internal conductor: full-length busbar, brass Cable feed: PVC

Dimensions

Socket spacing: 50 mm Height: 78 mm Casing width: 44.4 mm (= 1 HU) Cable feed: 2, 5 m

Approvals

CE Label in accordance with the low potential guideline 73/23/EWG, EMC guideline 89/336/EWG **VDE** Certificate

Colour

RAL 7035 light-grey Plastic parts: RAL 7035 light-grey

Load rating 250 VAC/16 A

Supply schedule

- 1 Socket strip
- 2 Mounting brackets
- 2 19" Mounting brackets

(additional with 19" installation option)

L	S	n	F1	F2	19"	Safe	Model	Order no.	UP
883		13	•					03.308.013.1	1 unit
683		9	•					03.308.009.1	1 unit
483		5	•		•	•		03.308.005.1	1 unit



DOS00693

DOS00264



DI-STRIP PROTECTOR FI / LS Standard DIN 49 440 (VDE)

Protector FI / LS

- RCCB and circuit breaker
- Provides a combination of user, overload and short circuit protection
- Residual operating current Ig = 30 mA for alternating and intermittent fault directcurrent
- Circuit breaker 16 A
- Tripping chatacteristic type B, 2-pole
- 19" Installation option (with length 483 mm)
- Socket rotation: 45°
- Cable feed: H05VV-F 3G 1.5 mm²
- Moulded right angle plug

Material / Finish

Casing: closed sheet-steel extrusion, zincplated, powder-coated texture Plastic parts: polyamide PA6 (UL 94 V0), recycleable

Internal conductor: full-length busbar, brass Cable feed: PVC

Dimensions

Socket spacing: 50 mm Height: 78 mm Casing width: 44.4 mm (= 1 HU) Cable feed: 2.5 m

Approvals

CE label in accordance with the low potential guideline 2006/95/EWG, EMC guideline 2004/108/EWG

Colour

RAL 7035 light-grey Plastic parts: RAL 7035 light-grey

Load rating

250 VAC/16 A

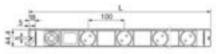
Supply schedule

- 1 Socket strip
- 2 Mounting brackets
- 2 19" Mounting brackets (additional with 19" installation option)

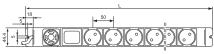
L	S	n	F1	F2	19"	Safe	Model	Order no.	UP
883		13	•					03.310.013.1	1 unit
683		9	•					03.310.009.1	1 unit
483		5	•		•			03.310.005.1	1 unit



DOS20059



DOS00486 Classic with emergency stop switch



DOS00487 Protector with emergency stop switch

Knürr DI-STRIP® Protector Emergency STOP Standard DIN 49 440 (VDE)

- With 2-pole emergency STOP switch for user protection
- To protect the operating personnel
- For manual emergency switch-off of the connected equipment
- Phase and neutral conductors are safely sepa-
- Switch must be specifically unlocked to restart
- 19" Installation option (with length 483 mm)
- Socket rotation: 45°
- Cable feed: H05VV-F 3G 1.5 mm²
- Cast-on angle plug

Material / Finish

Casing: closed sheet-steel extrusion, zinc-plated, powder-coated texture Plastic parts: polyamide PA6 (UL 94 V0), recycleable

Internal conductor: full-length busbar, brass Cable feed: PVC

Dimensions

Socket spacing: Classic: 100 mm, Compact: 50 mm Height: 101 mm Casing width: 44.4 mm (= 1 HU) Cable feed: 2.5 m

Approvals

CE Label in accordance with the low potential guideline 73/23/EWG, EMC guideline 89/336/EWG

Colour

RAL 7035 light-grey Plastic parts: RAL 7035 light-grey

Load rating 250 VAC/16 A

Supply schedule

1 Socket strip

2 Mounting brackets

2 19" Mounting brackets (additional with 19" installation option)

L	S	n	F1	F2	19"	Safe	Model	Order no.	UP
683		10	•				Compact	03.326.010.1	1 unit
483		8	•		•		Compact	03.326.006.1	1 unit
1333		12	•				Classic	03.326.062.1	1 unit
933		8	•				Classic	03.326.058.1	1 unit



DOS00456



DOS00488

Knürr DI-STRIP® Protector Emergency STOP FI / LS Standard DIN 49 440 (VDE)

- With 2-pole emergency STOP switch for user protection
- To protect the operating personnel
- For manual emergency switch-off of the connected equipment
- Phase and neutral conductors are safely separated
- Switch must be specifically unlocked to restart
- Socket rotation: 45°
- Cable feed: H05VV-F 3G 1.5 mm²
- Moulded right angle plug

Material / Finish

Casing: closed sheet-steel extrusion, zincplated, powder-coated texture Plastic parts: polyamide PA6 (UL 94 V0), recycleable Internal conductor: full-length busbar, brass Cable feed: PVC

Dimensions

Socket spacing: Compact: 50 mm Height: 101 mm

Casing width: 44.4 mm (= 1 HU)

Cable feed: 2.5 m

Approvals

CE label in accordance with the low potential guideline 2006/95/EWG, EMC guideline 2004/108/EWG

Colour

RAL 7035 light-grey Plastic parts: RAL 7035 light-grey

Additional:

With 2-pole fault current switch and circuit breaker, provides a combination of user, overloadand short circuit protection

Load rating 250 VAC/16 A

Supply schedule

1 Socket strip
2 Mounting brackets

L	S	n	F1	F2	19"	Safe	Model	Order no.	UP
683		8	•					03.328.008.1	1 unit




DOS20068

with overvoltage protection



DOS00306

with overvoltage protection



DOS00270

with overvoltage protection

Knürr DI-STRIP® Safety Basic Standard DIN 49 440

- With overvoltage protection
- A combination of varistors and gas discharge arresters guarantee a rapid response and high discharge capacity
- Simple but effective protection against indirect strikes and voltage spikes from the mains
- Double protection:
- 1. Up to max. surge current resistance, transient overvoltages are reduced to non-damaging values
- 2. If the surge current resistance is exceeded, the connected equipment is separated from the mains to protect against further overvoltage spikes (the green function display goes off). The protection module must then be changed for further use.

To increase the protection function, a coarse filter should be switched in advance in the building installation.

- 19" Installation option (with length 483 mm)
- Socket rotation: 45°
- Cable feed: H05VV-F 3G 1.5 mm²
- Moulded right angle plug

Material / Finish

Casing: closed sheet-steel extrusion, zinc-plated, powder-coated texture Plastic parts: polyamide PA6 (UL 94 V0), recycleable

Internal conductor: full-length busbar, brass Cable feed: PVC

Dimensions

Socket spacing: 50 mm Height: 45.5 mm Casing width: 44.4 mm (= 1 HU) Cable feed: 2.5 m

Approvals

CE Label in accordance with the low potential guideline 2006/95/EWG, EMC guideline 2004/108/EWG VDE Certificate

Colour combination

Final digit of order number .1: RAL 7035 light-grey Final digit of order number .6: Casing, RAL 2003, pastel orange Plastic parts: RAL 7035 light-grey

Technical data

Mains voltage 230 VAC +/- 10 % Nominal current 16A Feature class: D (refined protection in accordance with DIN VDE 0675) Surge current resistance (8/20 µs wave): max. 10 kA Protection level (1.5/50 µs wave): < 1200 V (L/N against PE)

Supply schedule

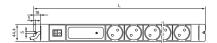
- 1 Socket strip
- 2 Mounting brackets
- 2 19" Mounting brackets (additional with 19" installation option)

L	S	n	F1	F2	19"	Safe	Model	Order no.	UP
732		10		•				03.316.110.x	1 unit
683		10	•					03.316.010.x	1 unit
532		6		•		•		03.317.106.x	1 unit
532		6		•				03.316.106.x	1 unit
483		6	•		•			03.316.006.x	1 unit
432		4		•		•		03.317.104.x	1 unit
432		4		•				03.316.104.x	1 unit
383		4	•					03.316.004.x	1 unit



DOS20069

with overvoltage protection and mains filter



DOS00307

with overvoltage protection and mains filter



DOS00271

Knürr DI-STRIP® Safety Standard Standard DIN 49 440 (VDE)

- With overvoltage protection
- With integrated mains filter
- With lit switch, 2-pole switching
- A combination of varistors and gas discharge arresters guarantee a rapid response and high discharge capacity
- Simple but effective protection against indirect strikes and voltage spikes from the mains and high frequency disturbance signals
- Overvoltage protection:
- 1. Up to max. surge current resistance, transient overvoltages are reduced to non-damaging values
- 2. If the surge current resistance is exceeded, the connected equipment is separated from the mains to protect against further overvoltage spikes (the green function display goes off). The protection module must then be changed for further use.

To increase the protection function, coarse filter should be switched in advance in the building installation.

- Mains filter:
- High-frequency disturbance signals are effectively eliminated by the high-stop mains filter
- 19" Installation option (with length 483 mm)
- Socket rotation: 45°
- Cable: HO5VV-F 3G 1.5 mm²
- Moulded right angle plug

Material / Finish

Casing: closed sheet-steel extrusion, zincplated, powder-coated texture Plastic parts: polyamide PA6 (UL 94 V0), recycleable Internal conductor: full-length busbar, brass Cable feed: PVC

Dimensions

Socket spacing: 50 mm Height: 45.5 mm Casing width: 44.4 mm (= 1 HU) Cable feed: 2.5 m

Approvals

CE Label in accordance with the low potential guideline 2006/95/EWG, EMC guideline 2004/108/EWG

Colour combination

Final digit of order number .1: RAL 7035 light-grey Final digit of order number .6: Casing, RAL 2003, pastel orange Plastic parts: RAL 7035 light-grey

Technical data

Mains voltage 230 VAC +/- 10 % Nominal current 16A Feature class: D (refined protection in accordance with DIN VDE 0675) Surge current resistance (8/20 µs wave): max. 10 kA Protection level (1.5/50 µs wave): < 1200 V (L/N against PE) Mains filter (high-stop): attenuation at 1MHz: > 45 dB

Supply schedule

1 Socket strip
2 Mounting brackets

2 19" Mounting brackets (additional with 19" installation option)

L	S	n	F1	F2	19"	Safe	Model	Order no.	UP
883	•	13	•				with switch	03.318.013.x	1 unit
732	•	9		•		•	with switch	03.319.109.x	1 unit
732	•	9		•			with switch	03.318.109.x	1 unit
683	•	9	•				with switch	03.318.009.x	1 unit
532	•	5		•		•	with switch	03.319.105.x	1 unit
532	•	5		•			with switch	03.318.105.x	1 unit
483	•	5	•		•		with switch	03.318.005.x	1 unit



DOS20070

DOS00268

with master-slave module

with master-slave module



Knürr DI-STRIP® Master-Slave Standard DIN 49 440 (VDE)

- If the master equipment is switched, the slave sockets are also switched (together, with a short delay to the master). Enables easy switching on and off of several difficult to access pieces of equipment. Switching thresholds can be set from outside via potentiometer.

- Note

- Power consumption of the masterequipment must be constantly over the switching on threshold. When switchingoff the master equipment, the power consumption must fall below the switching off threshold. - 19" Installation option
- (with length 483 mm)
- Socket rotation: 45°
- Cable: HO5VV-F 3G 1.5 mm²
- Moulded right angle plug

Material / Finish

Casing: closed sheet-steel extrusion, zinc-plated, powder-coated texture Plastic parts: polyamide PA6 (UL 94 V0), recycleable Internal conductor: full-length busbar, brass Cable feed: PVC

Dimensions

Socket spacing: 50 mm Height: 45.5 mm Casing width: 44.4 mm (= 1 HU) Cable feed: 2.5 m

Approvals

CE label in accordance with the low potential guideline 2006/95/EWG **VDE** Certificate

Colour

RAL 7035 light-grey Plastic parts: RAL 7035 light-grey

Load rating 250 VAC/16 A

Technical data

Threshold setting range On: 20 mA - 200 mA (approx 55 mA, supply status) Off: 16 mA -160 mA (approx 44 mA, supply status) Switching delay 550 ms ±/-20 % Electronic module, 2-pole switching

Supply schedule

1 Socket strip 2 Mounting brackets 2 19" Mounting brackets (additional with 19" installation option)

L	S	n	F1	F2	19"	Safe	Model	Order no.	UP
683		9	•					03.314.009.1	1 unit
483		5	•		•			03.314.005.1	1 unit



DOS00325

with master-slave overvoltage protection and mains filter



DOS00272



DOS00273

with master-slave overvoltage protection and mains filter

Knürr DI-STRIP® Combi Standard DIN 49 440

- Master-slave with overvoltage protection and mains filter
- Automatic switching of equipment with integrated overvoltage protection and mains fliter
 Joint functions of the master-slave (page 56) and the safety standard (page 55)
- Socket rotation: 45°
- Cable feed: H05VV-F 3G 1.5 mm²
- Moulded right angle plug

Material / Finish

Casing: closed sheet-steel extrusion, zinc-plated, powder-coated texture Plastic parts: polyamide PA6 (UL 94 V0), recycleable Internal conductor: full-length busbar, brass Cable feed: PVC

Dimensions

Socket spacing: 50 mm Height: 45.5 mm Casing width: 44.4 mm (= 1 HU) Cable feed: 2.5 m

Approvals

CE label in accordance with the low potential guideline 2006/95/EWG, EMC guideline 89/336/EWG

Colour

RAL 7035 light-grey Plastic parts: RAL 7035 light-grey

Technical data

Overvoltage protection and mains filter: Mains voltage: 230 VAC +/- 10 % Nominal current 16A Feature class: D (refined protection in accordance with DIN VDE 0675) Surge current resistance (8/20 µs wave): max. 10 kA Protection level (1.5/50 µs wave): < 1500 V (L/N against PE) Mains filter (high-stop): attenuation at 1MHz: → 45 dB Master-slave function: Threshold setting range On: 20 mA - 200 mA (approx. 55 mA, supply status) Off: 16 mA -160 mA (approx. 44 mA, supply status) Switching delay 550 ms ±/- 20 % Electronic module, 2-pole switching

Supply schedule

1 Socket strip 2 Mounting brackets

L	S	n	F1	F2	19"	Safe	Model	Order no.	UP
782		9		•				03.320.109.1	1 unit
733		9	•					03.320.009.1	1 unit
582		5		•		•		03.321.105.1	1 unit
582		5		•				03.320.105.1	1 unit
533		5	•					03.320.005.1	1 unit



DOS80002

Knürr DI-STRIP® Ampere Meter

- With big open LCD display
- Effective value display of alternating currents per phase (1-phase or 3-phase, depending on the version)
- LCD display rotation in 90° steps
- Display can be switched bright or dark
- Unbalanced-load warning display with 3-phase version
- Load changes signaling
 Automatic background light reduction
- Meets the highest EMC requirements (interfer ence immunity: Criterion A; radiated emission: Class B)
- Cable: 4 m H05VV—F 5 G 4 mm² (PizzaPower M)
- Cable: 2.5 m H05VV-F 5 G 2.5 mm² (TriplePower M)
- Cable: 2.5 m H05VV-F 3G 1.5 mm² (DI-STRIP Compact M, DI-STRIP IEC320 M)

Material/Finish

Model: PizzaPower®: Casing: Sheet steel, zinc-passivated, powder-coated Other models: Casing: Closed sheet steel extrusion, zinc-passivated, powder-coated texture Plastic parts: Vampamid 6 0024 VO (UL94), recyclable

Approvals/certificates

- CE Symbol in accordance with Low Voltage Directive 2006/95/EC
- EMC Directive 2004/108/EC: EN61326-1, EN61000-3-2, EN61000-3-3
- FCC Class B
- CSA NRTL (PizzaPower m, TriplePower M, IEC320 M)
- CB-Scheme (TriplePower M, DI-STRIP compact M, IEC320M, Ampere Meter GST18i)

Colour

Model, PizzaPower M: Casing: RAL 9005 black Other models: Casing: RAL 7035 light gray Plastic parts: RAL 7021 dark gray

Supply schedule

1 socket strip with ampere meter 2 mounting brackets 2 19" mounting brackets (with 19" installation option)

Note

- Other models (e.g. Sheet J-outputs) on request
- Ampere meter model with IP interface on request

Model		L	n	19"	Outputs	Plug	Input	Order no.	UP
PizzaPower M	1x32A 7Do 19"	483	7	•	IEC320 Sheet F	IEC60309 1ph 32A 6h	230V/32A	03.636.007.1	1 unit
PizzaPower M	3x32A 21Do 19"	933	21		IEC320 Sheet F	IEC60309 3ph 32A 6h	400V/32A	03.636.021.1	1 unit
TriplePower M	3x16A 21Do	1033	21		IEC320 Sheet F	IEC60309 3ph 16A 6h	400V/16A	03.606.821.1	1 unit
TriplePower M	3x16A 45Do	1833	45		IEC320 Sheet F	IEC60309 3ph 16A 6h	400V/16A	03.606.845.1	1 unit
DI-STRIP Compact M	6DO 19"	483	6	•	Schuko	Schuko	230V/16A	03.306.006.1	1 unit
DI-STRIP IEC320 M	6Do 19"	483	9	•	IEC320 Sheet F	Schuko	230V/16A	03.606.009.1	1 unit
DI-STRIP Amperemet	er GST18	183	1		GST18 3pol	GST18 3pol	230V/16A	03.606.200.1	1 unit



19" Accessories


57 to 67



19" Accessory Range

Shelves	59
Handels	60
Drawers	6
Writing board	6
Front panel	62
Ventilation front panel	63
Front ventilation screen	64
Trim filter	64
Chassis runner	65
Distribution box	66
Cable ports	66
19" Frame insert	67
Modular frame	67





MEC00451

19" Shelves, Fixed


- Ideal adaptation to special applications (high rear space requirement for cable routing, large usable size) through positioning of the extension boards in 50 mm increments
- Integrated mounting bore holes front and rear for handle or hinged cable routing
- With perforation to optimise air supply
 - **Load rating** 500 N static
 - Material / Finish Sheet steel 1.0 mm, electroplated with zinc, powder-coated texture

Colour RAL 7035 light-grey

Supply schedule

- 1 Shelf board
- 1 Extension board (from depth 600 mm)
- 2 Carrier rails, incl. mounting bracket Mounting material
- How supplied Flat packed

VV	н	ע	a	iviodel Order no.	UP
430		300	365,0	01.102.001.1	1 set
430		300	448,5	01.102.002.1	1 set
430		300	497,0	01.102.002.1	1 set
430		500	518,0	01.102.003.1	1 set
430		500	566,5	01.102.003.1	1 set
430		600	615,0	01.102.004.1	1 set
430		600	648,5	01.102.004.1	1 set
430		600	697,0	01.102.004.1	1 set
430		600	718,0	01.102.005.1	1 set
430		600	766,5	01.102.005.1	1 set
430		600	815,0	01.102.005.1	1 set



MEC00452

19" Shelves, Part Pull-out

- Individual configuration of your shelf (with extension boards and mounting rails and telescopic slides)
- Ideal adaptation to special applications (high rear space requirement for cable routing, large usable size) through positioning of the extension boards in 50 mm increment
- Integrated mounting bore holes front and rear for handle or hinged cable router
- Unrestricted ventilation and mounting of equipment with integrated perforation
- Telescopic slide, partial extension two-link lock-in lock-out in extended status, quick separation facility, for removal and connection of the shelf board without tools
- Belastbarkeit 500 N static

Material / Finish

Sheet steel 1.0 mm, electroplated with zinc, powder-coated texture

Colour


RAL 7035 light-grey

Supply schedule

- 1 Shelf board
- 1 Pair of telescopic slides
- Mounting material
- 1 Shelf board
- 1 Extension board (from depth 600 mm)
- 1 Pair of telescopic slides
- Mounting material

How supplied Flat packed

W	Н	D	d	Model Order no.	UP
430		300	448,5	01.102.010.1	1 set
430		500	566,5	01.102.011.1	1 set
430		500	615,0	01.102.011.1	1 set
430		500	648,5	01.102.011.1	1 set
430		600	697,0	01.102.012.1	1 set
430		600	718,0	01.102.012.1	1 set
430		600	766,5	01.102.012.1	1 set



MEC00462

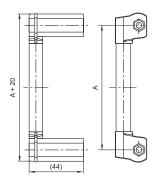
19" Shelves, Full Extension

- Ideal adaptation to special applications (high rear space requirement for cable routing, large usable size) through positioning of the extension boards in 50 mm increments
- Integrated mounting bore holes front and rear for handle or hinged cable routing
- Easy access to all equipment through full extension with identical board sizes such as fixed shelf
- With perforation to optimise air supply
- **Load rating** 500 N static
 - Material / Finish
 Sheet steel 1.0 mm, electroplated with zinc,
 powder-coated texture

- Colour RAL 7035 light-grey
- Supply schedule
 - 1 Shelf board 1 Extension board (from depth 600 mm)
 - 1 Pair of telescopic slides, full extension Mounting material
- How supplied Flat packed
 - Important
 Also order the adapter bracket set for mounting the full extension boards:
 Order no. 01.350.360.9

W	Н	D	d	Model Order no.	UP
430		300	365,0	01.102.160.1	1 set
430		300	448,5	01.102.160.1	1 set
430		300	497,0	01.102.160.1	1 set
430		300	518,0	01.102.160.1	1 set
430		500	566,5	01.102.161.1	1 set
430		500	615,0	01.102.161.1	1 set
430		500	648,5	01.102.161.1	1 set
430		500	697,0	01.102.161.1	1 set
430		600	718,0	01.102.162.1	1 set
430		600	766,5	01.102.162.1	1 set
430		600	815,0	01.102.162.1	1 set

MEC00103



Handles

- Suitable for shelves and heavy-duty shelves
- With internal thread, M5
- Material

Die-cast aluminium consoles Handle extrusions of extruded aluminium Caps of ABS UL 94 HB

Finish Handle, powde


Handle, powder-coated, grey blue RAL 5008 / Cap, light-grey RAL 7035

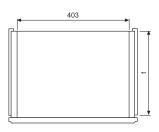
Supply schedule 2 Handles

W	Н	D	HU/U d	WxL	For rack type	Order no.	UP
						00.050.503.1	1 set



SCH00057





SCH00053

19" Drawer with Lock Mounting on 19" installation, front and rear with full pull-out

- For mounting on fixed 19" installation, front and rear
- With telescopic slides
- Full pull-out
- With lock
 - Load rating 1 HU: 200 N static 2-4 HU: 400 N static
- Material / Finish
 Drawer, sheet steel 1.0 mm,
 powder-coated
 Telescopic slides, cold rolled steel
 sendzimir zinc-coated

Colou

RAL 7035 light-grey

Supply schedule

1 19" Drawer with lock, including key 1 Pair of telescopic slides Mounting material

How supplied Pre-assembled

	MAZIIIII			-			
W	H	d	D	HU	Model	Order no.	UP
	43,6	448,5	400	1		02.045.151.1	1 unit
	43,6	518,0	400	1		02.045.151.1	1 unit
	43,6	566,5	400	1		02.045.151.1	1 unit
	87,1	448,5	400	2		02.045.152.1	1 unit
	87,1	518,0	400	2		02.045.152.1	1 unit
	87,1	566,5	400	2		02.045.152.1	1 unit
	131,5	448,5	400	3		02.045.153.1	1 unit
	131,5	518,0	400	3		02.045.153.1	1 unit
	131,5	566,5	400	3		02.045.153.1	1 unit
	176,0	448,5	400	4		02.045.154.1	1 unit
	176,0	518,0	400	4		02.045.154.1	1 unit
	176,0	566,5	400	4		02.045.154.1	1 unit
	43,6	648,5	600	1		02.045.161.1	1 unit
	43,6	718,0	600	1		02.045.161.1	1 unit
	43,6	766,5	600	1		02.045.161.1	1 unit
	87,1	648,5	600	2		02.045.162.1	1 unit
	87,1	718,0	600	2		02.045.162.1	1 unit
	87,1	766,5	600	2		02.045.162.1	1 unit
	131,5	648,5	600	3		02.045.163.1	1 unit
	131,5	718,0	600	3		02.045.163.1	1 unit
	131,5	766,5	600	3		02.045.163.1	1 unit
	176,0	648,5	600	4		02.045.164.1	1 unit
	176,0	718,0	600	4		02.045.164.1	1 unit
	176,0	766,5	600	4		02.045.164.1	1 unit



SCH00062

Writing Board (without drawer)


- For drawer depth 400 mm
- Material / Finish
 Sheet steel 1.0 mm, powder-coated
- Colour RAL 7035 light-grey

Supply schedule
1 Writing board
Mounting material

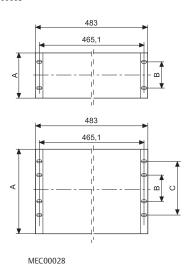
How supplied
Pre-assembled

Note
Without drawer!

W	Н	D	L	Model	Order no.	UP
			400		02.045.202.9	1 unit
			600		02.045.203.9	1 unit



FRO00005



19" Front Panel Aluminium 3 mm

Material / Finish
Final digit of order number .0:
AlMg3 - F23 polished with lamination sheet
Final digit of order number .1: AlMg3 - F23, powder-coated RAL 7035 Final digit of order number .6: AlMg3 - F23 EB (anodising-capable), anodised E6/EV1

Supply schedule 1 19" Front panel

		1				
Α	В	С	HU/U	Model	Order no.	UP
46,3	31,7		1	polished	02.008.021.0	1 unit
88,1	76,2		2	polished	02.008.022.0	1 unit
132,5	57,1		3	polished	02.008.023.0	1 unit
177,0	101,6		4	polished	02.008.024.0	1 unit
221,4	146,0		5	polished	02.008.025.0	1 unit
265,9	76,2	190,4	6	polished	02.008.026.0	1 unit
46,3	31,7		1	powder-coated	02.008.021.1	1 unit
88,1	76,2		2	powder-coated	02.008.022.1	1 unit
132,5	57,1		3	powder-coated	02.008.023.1	1 unit
177,0	101,6		4	powder-coated	02.008.024.1	1 unit
221,4	146,0		5	powder-coated	02.008.025.1	1 unit
265,9	76,2	190,4	6	powder-coated	02.008.026.1	1 unit
46,3	31,7		1	anodised	02.008.071.6	1 unit
88,1	76,2		2	anodised	02.008.072.6	1 unit
132,5	57,1		3	anodised	02.008.073.6	1 unit
177,0	101,6		4	anodised	02.008.074.6	1 unit
221,4	146,0		5	anodised	02.008.075.6	1 unit
265,9	76,2	190,4	6	anodised	02.008.076.6	1 unit



LUF00217

465,1 482,6

MEC00027

19" Ventilation Front Panel

- For additional ventilation of 19" racks and 19" pedestals in accordance with IEC 297
- Material Aluminium

Finish

- Final digit of order number .1: powder-coated, light-grey RAL 7035
- Final digit of order number .6: colourless, anodised E6 / EV 1

Supply schedule 1 Ventilation front panel

Α	В	C	HU/U	Model	Order no.	UP
43,6	31,7		1	powder-coated	02.008.101.1	1 unit
132,5	57,1		3	powder-coated	02.008.103.1	1 unit
43,6	31,7		1	anodised	02.008.101.6	1 unit
132,5	57,1		3	anodised	02.008.103.6	1 unit



LUF00218

# # # # # # # # #	
	465
	483

LUF00093

19" Front Ventilation Screen

- For additional ventilation of 19" racks and 19" pedestals in accordance with IEC 297

Material/Finish
ABS (UL 94 V-0), light-grey RAL 7035

Supply schedule
1 Front ventilation screen

Н	HU/U	Model Order no.	UP
43,6	1	02.008.111.1	1 unit

Trim filter For 19" front ventilation screen Material Filter fabric and wire netting H HU/U Model Order no. UP 43,6 1 02.008.131.9 1 unit



MEC20189

19" Chassis Runner for Knürr Dacobas®

- For Knürr Dacobas® 19" products
- As solid base for 19" chassis
- Required for heavy-duty and deep chassis
- Material
 Extruded aluminum extrusion
- Finish Polished

Supply schedule

Type 1:

1 chassis runner

Type 2:

2 chassis runners with mounting material Suitable for mounting on Knürr Dacobas® 19" extrusion

Note

1.350.902.9 countersunk screw set

116 x 16 mm (50)

For fixing on the chassis runners on the Knürr Dacobas® 19" extrusion

d L	Model	Туре	Order no.	UP
448,5 408,5	for 19" cabinet	1	01.350.406.9	1 unit
518,0 478,0	for 19" cabinet	1	01.350.410.9	1 unit
566,5 526,5	for 19" cabinet	1	01.350.409.9	1 unit
648,5 608,5	for 19" cabinet	1	01.350.407.9	1 unit
718,0 678,0	for 19" cabinet	1	01.350.412.9	1 unit
766,5 726,5	for 19" cabinet	1	01.350.411.9	1 unit
497,0 457,0	for 19" pedestal and mobile 19" units	1	01.350.465.9	1 unit
566,5 526,5	for 19" pedestal and mobile 19" units	1	01.350.409.9	1 unit
615,0 575,0	for 19" pedestal and mobile 19" units	1	01.350.414.9	1 unit
697,0 657,0	for 19" pedestal and mobile 19" units	1	01.350.464.9	1 unit
766,5 726,5	for 19" pedestal and mobile 19" units	1	01.350.411.9	1 unit
815,0 775,0	for 19" pedestal and mobile 19" units	1	01.350.413.9	1 unit
365,0 325,0	for 19" workstation components	1	01.350.408.9	1 unit
221,0 176,5	for 19" cabinet with 2nd mounting level	1	01.350.456.9	1 unit
291,0 246,5	for 19" cabinet with 2nd mounting level	1	01.350.457.9	1 unit
339,0 294,5	for 19" cabinet with 2nd mounting level	1	01.350.458.9	1 unit
421,0 376,5	for 19" cabinet with 2nd mounting level	1	01.350.459.9	1 unit
491,0 446,5	for 19" cabinet with 2nd mounting level	1	01.350.460.9	1 unit
539,0 494,5	for 19" cabinet with 2nd mounting level	1	01.350.461.9	1 unit

d L		Model	Туре	Order no.	UP
448,5 4	08,5	for 19" cabinet	2	01.350.906.9	1 unit
518,0 4	78,0	for 19" cabinet	2	01.350.910.9	1 unit
566,5 5	26,5	for 19" cabinet	2	01.350.909.9	1 unit
648,5 6	508,5	for 19" cabinet	2	01.350.907.9	1 unit
718,0 6	78,0	for 19" cabinet	2	01.350.912.9	1 unit
766,5 7	26,5	for 19" cabinet	2	01.350.911.9	1 unit
497,0 4	57,0	for 19" pedestal and mobile 19" units	2	01.350.965.9	1 unit
566,5 5	26,5	for 19" pedestal and mobile 19" units	2	01.350.909.9	1 unit
615,0 5	75,0	for 19" pedestal and mobile 19" units	2	01.350.914.9	1 unit
697,0 6	57,0	for 19" pedestal and mobile 19" units	2	01.350.964.9	1 unit
766,5 7	26,5	for 19" pedestal and mobile 19" units	2	01.350.911.9	1 unit
815,0 7	75,0	for 19" pedestal and mobile 19" units	2	01.350.913.9	1 unit
365,0 3	25,0	for 19" workstation components	2	01.350.908.9	1 unit
221,0 1	76,5	for 19" cabinet with 2nd mounting level	2	01.350.956.9	1 unit
291,0 2	46,5	for 19" cabinet with 2nd mounting level	2	01.350.957.9	1 unit
339,0 2	94,5	for 19" cabinet with 2nd mounting level	2	01.350.958.9	1 unit
421,0 3	76,5	for 19" cabinet with 2nd mounting level	2	01.350.959.9	1 unit
491,0 4	46,5	for 19" cabinet with 2nd mounting level	2	01.350.960.9	1 unit
539,0 4	94,5	for 19" cabinet with 2nd mounting level	2	01.350.961.9	1 unit



HEI00379

Distribution Box

- For mounting installation technology DIN rail components, such as fuses, clamps, relays, etc.
- In the built-in status, the mounting level can be pulled out at the front, locked in position, and as a result, significantly simplifies the wiring of the individual components Not with "fixed installation" model On request: Delivered assembled and wired Further versions and models on request
- Installation space for up to 22 pieces of equipment with 18 mm width each
- Mounting of the TS35 DIN rail on several levels with simple plug-in connection Not with "fixed installation" model
 - "Snap-in" mounting of DIN rail components
- Easy access to the protective earth and neutral conductor rails from the front
- Various positioning options prepared for N and PE rails
- Not with "fixed installation" model
- · Cable entry at the rear via double brush strip (optionally via bushing sockets)
- Cable strain relief on the inside and therefore accessible from the front

- Labeling strips on the front, above and below the installation space
- Installation options for power distribution with 230 V AC, but also in the low voltage range (e.g. 48 V DC)
- 19" chassis, 3 HU, depth 150 mm

Material/finish

- Covers, powder-coated texture RAL 7035 light gray
- Main unit, sheet steel, zinc-passivated

Supply schedule

1 distribution box Including N and PE rails, cable entry, cable strain relief, empty panel covers and earth set

How supplied

Fully assembled

W	Н	D	Model	Order no.	UP
19"	3 HE	150 mm	Pull-out	03.013.385.1	1 unit
19"	3 HE	158 mm	Fixed installation	03.013.470.1	1 unit



HEI00234

Cable ports

H D

Alternative to cable entry via brush strip with mounting of distribution box in open racks

Material/finish

Sheet steel, zinc-passivated

03.013.386.1

1 unit

Supply schedule 1 cable port panel 11 bushing sockets

Mounting material Model Order no. UP



DAC00481

19" Frame Insert

- For workstation and console mounting
- Material
 Extruded aluminium
- Colour RAL 7035 light-grey

Supply schedule
1 19" Frame insert
Mounting material

How supplied Flat packed kit

H	HU/U	Model Order no.	UP
132,5	3	01.314.100.1	1 unit
221,4	5	01.314.102.1	1 unit
265,9	6	01.314.101.1	1 unit
354,8	8	01.314.103.1	1 unit



DAC20113

Modular Frame For mounting modular panels without tools

- Modular frame for taking module panels, who are supplied customer-specific
- are supplied customer-specific

 The modular frame can be installed in both wooden and metal panels
- In the joint area of the module panels, an underlay strip which can be set in the
- 12 mm increment serves as sealing
- Module panels can be removed without tools at any time and reinstalled at any other position
- Retaining strips for the module panels are released with unlocking lever which is also supplied
- A brush strip is placed on the front of the module frame and serves for routing cables and also provides dust protection.

Material / Finish

The modular frame body, module frame trim, retaining strips and underlay strips are sheet steel and have a powder-coated texture

Colour

Modular frame body and underlay strips, RAL 7035 light-grey Modular frame trim and retaining strips, RAL 9006 white aluminium

Supply schedule


 1 Modular frame with retaining strips and brush strip
 Underlay strips adjusted for modular panel widths at multiples of 120 mm
 1 Unlocking lever (plastic)

How supplied Pre-assembled

L	В	Number of modules	Order no.	UP
720	305	6	04.320.002.9	1 unit
840	305	7	04.320.003.9	1 unit
960	305	8	04.320.004.9	1 unit
1080	305	9	04.320.005.9	1 unit
1440	305	12	04.320.008.9	1 unit
720	180	6	04.320.012.9	1 unit
840	180	7	04.320.013.9	1 unit
960	180	8	04.320.014.9	1 unit
1080	180	9	04.320.015.9	1 unit
1440	180	12	04.320.018.9	1 unit

Note:

Upon request we produce your module panels according to your specifications!



ESD Accessories

69 to 77



Knürr Rapomos® Equipment Carrier Superstructure Strong points




1 EAP20039



1 EAP20016



3 RAP00193



2 RAP00133

1 The Knürr Rapomos® Equipment Carrier extends the basic desk (Knürr Dacobas® and Knürr Elicon®) with additional installation options of electronic components that are over the 91 mm installation depth in the 19" and horizontal pitch raster.

Flexibility

The Knürr Rapomos® superstructures can be easily and flexibly equipped with modular electronic components and 19" plug-in units.

- Individual combination and positioning of the functional modules/components in the equipment carrier.
- Fast start-up with preassembled and pre-wired equipment carrier units.
- Easy swap-out of modules in the Knürr Rapomos[®] Equipment carrier.

Electrical safety

The Knürr Rapomos® Equipment Carrier is a sheet steel construction for improved heat dissipation, shielding and electrical safety.

- Antistatic powder-coating on every level provides optimum protection of electronic components.
- All functional modules are CEcompliant and conform with the European standards concerning safety and EMC.

Mechanical safety

Additional load rating of the fully equipped 19" superstructure of max. 750N over the entire width.

Find more information in the current workstations for electronic engineers brochure





SAM00346

ESD Components Static-safe-set

- Complies with DIN EN 100 015 and VDE 0104
- Includes the basic components required for equipping a workstation for electrostatic protection
- Technical data
 - Surface resistance in accordance with EN 100 015 < 10⁷ Ω
 - Connection contacts: press studs, 4.5 mm

Supply schedule

- Floor mat, 1200x1800 mm,
- wheelchair compatible Desk mat
- 600x900 mm, heat-resistant up to 500°C
- Earth wristband, variable adjusting, 1 MOhm protective resistance on the wristband side
- Earth cable, 1.5 m with contact

W	H	D	Model	Order no.	UP
				01.346.010.9	1 unit



DAC00064



DAC00065

ESD Textile Wristband Allergy-free

- For connecting at the wrist Highly elastic, washable (40°), skin-sensitive textile fabric
- Spiral cable
 (Length, 1.3 m)
 With protective resistance (1 MOhm),
 ensures a safe connection for the desk
 mat (press studs, 4.0 mm and 4.5 mm)

Supply schedule

- 1 Wrist connection armband
- 1 Spiral cable

w	H	D	Model Order no.	UP
			01.346.033.9	1 unit



SAM20035

ESD Drawer Inserts

- For easily dividing up drawers into different sections

Material
Polypropylene, conductive
(approx. 104 Ohm), black

Supply schedule
1 Set with 64 units

W	Н	D	Model Order no.	UP
78	35	78	04.113.158.9	1 unit



ELI00061

Telephone Stands

- Swivels in 3 dimensions
- Large shelf surface, 250 x 175 mm
- Locking clip for secure positioning of equipment

Supply shedule

1 Telephone stands complete with mounting adapter for workstation mounting

Note

* For Knürr Elicon® control station, adapter BN 04.200.004.x additionally required

Model	Order no.	UP
Knürr Dacobas®	01.350.551.x	1 unit
Knürr Elicon® *	00.350.551.x	1 unit


ELI00062

Tray Set

- Swivel plexiglass trays
- Individually removeable
- Tray size for DIN A 4 format
- Supply schedule
 1 Column
 3 Plexiglass trays

- 1 Mounting adapter for workstation mounting
- * For Knürr Elicon® control station, also order adapter BN 04.200.004.x

Model Order	rno. UP
Knürr Elicon®* 00.35	0.555.x 1 unit
Knürr Dacobas® 01.35	0.555.x 1 unit



DAC00447

Cable Entry

- Cable entry for additional or retro cable input and output installation

Finish RAL 7035 light-grey

Supply schedule
1 Cable entry, 3-piece

Model Order no.	. UP
Typ 1 01.350.1 !	56.1 1 unit
Typ 2 01.350.0 9	90.1 1 unit



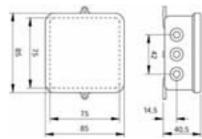
Cable Junction Box

- For 230V electro-installation on-site
- As fixed-location exchange point
- Quick and easy mounting
- Complete with mounting material

Supply schedule
1 cable junction box

1 mounting bracket Mounting material

vv	- 17	ש	по	"	u	w	Model	Order no.	UP
								00.078.720.9	1 unit
T	1 (Α			1	n		



ELM00034



Modular Terminal Box

- For 230V electro-installation on-site
- With series terminal, 8 x 42
- Pg 11/16 entry - IP 54

Material

High-impact, fire-resistant polystyrene

Supply schedule
1 modular terminal box
4 Pg compression glands, Pg11

W	Н	D	HU	h	d	w	Model	Order no.	UP
								01.117.521.9	1 unit

ELM00128



ERG20061

RJ 45 Network Port

- For mounting in the technical pedestal
- With retaining bracket
- Color

Socket: RAL 9010 pure white

Supply schedule
1 on plaster socket
1 mounting bracket
Mounting material

w	Н	D	HU	h	d	w	Model	Order no.	UP
								01.350.553.9	1 unit



ELM00114

Equipotential Bonding Bar

- For central earthing of all protective conductors
- With sealing cover
- Connection options:
- 1 x round conductor 8-10 mm Ø
- 1 x flat conductor up to 30 mm wide or round conductor 8-10 mm \emptyset
- 7 x one or several-wire conductors up to 16 mm² or fine wire conductor up to 10 mm²

Material

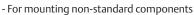
Base and cover, high-impact plastic Contact strip, brass, nickel-plated

Supply schedule

1 equipotential bonding bar

W	Н	D	HU	h	d	w	Model	Order no.	UP
								01.117.524.3	1 unit

Velcro Strip with Plastic Eyelet



- For bundling cables

Material
Polyamide


Colour Black Supply schedule 20 Velcro strips

How supplied Flat-packed kit



w	Н	D	L	Model Order no.	UP
16			300	01.240.550.9	20 units

MEC20154



MEC88005

Cable Cantilever Girder

- For simple mounting in rack/on the shelf; quick connecting to and disconnecting from shelf or rack with a spring clip
- Guarantees defined and kink-free cable management
- Minimum space requirement behind the pushed-in shelves, 40 mm

Material
Sheet steel, 1.5 mm, zinc-passivated

Supply schedule
1 cable cantilever girder
Mounting material

How supplied Flat-packed kit

w	H	D	HU d	WxL	Туре	Order no.	UP
					2-piece	05.040.096.0	1 unit



MOB00241

Cable Routing Set

- For cable routing on, for example, the T-slots of the Knürr extrusions

Supply schedule
1 spiral cable
Mounting material

How supplied Flat-packed kit

D	L	Model	Order no.	UP
40	500	gray	01.350.543.9	1 unit
20	500	gray	01.350.542.9	1 unit
40	500	black	01.350.545.9	1 unit



FI M00025

Cable Routing Ring

- For tidy and orderly cable management
- Open version, no threading
- Mounting on the T-slots of the vertical extrusions
- Installation position freely selectable

Material/finish
PA 6, GF 10, gray, UL 94-V1

Supply schedule
5 cable routing rings
Mounting material

How supplied Flat-packed kit

W	Н	D	HU	d	L	Model	Order no.	UP
						54 x 118 mm	01.312.207.9	5 unit



MEC20158

Cable Routing Set

- For tidy and orderly cable management
- Dimensions:

External - 61 mm x 42.5 mm Internal - 52 mm x 23 mm

Material/finish
PA 6, GF 30, gray

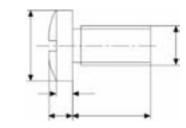


How supplied Flat-packed kit

Note

Please also order the appropriate mounting material.

W	Н	D	HU	d	L	Model	Order no.	UP
						Screw-on	05.040.113.9	10 unit
						Plug-in	05.040.112.9	10 unit



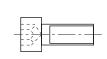
MEC00014

Oval Head Screw With Phillips head

- IEC DIN EN ISO 7045

Supply schedule 1 set of 50 units

В	Н	T	HE/U t	L	Ausführung	Bestell-Nr.	VE
				8	M 4 no washer	05.041.607.8	1 set
				8	M 5 no washer	05.041.611.8	1 set
				12	M 4 no washer	05.041.609.8	1 set
				12	M 5 + washer	05.041.613.8	1 set
				16	M 5 + washer	05.041.614.8	1 set
				16	M 6 + washer	05.041.616.8	1 set





MIR00121

Cylinder Screw M6 x 10 self-securing

- Use with spring nuts for chassis runner mounting

Supply schedule 1 set of 100 units

Model	Order no.	UP
	01.350.402.9	100 units

Phillips Head Screw With washer			
	Model	Order no.	UP
	Thread M6 x 12	01.350.401.9	100 pairs



MEC20129



MEC20130

Front panel mounting kit, T-slot, M5 wide

- For mounting 19" front panels and 19" components
- Supply schedule
 Type 1:
 50 spring nuts, M5 wide
 50 oval head screws, Z-form, M5 x 10
 Type 2:
 50 spring nuts, M5 wide
 50 countersunk screws, M5 x 12

Type 3: 50 oval head screws, Z-form, M6 x 10 Type 4: 50 spring nuts, M6 wide

50 countersunk screws, M6 x 14

50 rosettes

How supplied
Flat-packed kit

w	Н	D	HU	d	L	Model	Order no.	UP
						Type 1: Z-form screw	05.041.335.9	1 set
						Type 2: Screw + rosette	05.041.340.9	1 set
						Type 3: Z-form screw	01.350.429.9	1 set
						Type 4: Screw + rosette	01.350.430.9	1 set



MEC00060

Spring Nut

50 rosettes

- For clipping into T-slots at any position

Type 1: M5 wide

T-nut size: 10 x 13 mm

Type 2: M5 narrow

T-nut size: 8 x 13 mm

Type 3: M6

T-nut size: 10 x 13 mm

Supply schedule 50 spring nuts
How supplied Flat-packed kit

W	Н	D	HU	d	L	Model	Order no.	UP
						Type 1: M5 wide	01.350.431.9	1 set
						Type 2: M5 narrow	05.041.503.9	1 set
						Type 3: M6	01.350.405.9	1 set



MEC20140

Oval Head Screw

- IEC DIN 967

Supply schedule 50 oval head screws, Z-form

How supplied
Flat-packed kit

W	Н	D	HU	d	L	Model	Order no.	UP
						M5 x 10	05.041.330.9	1 set
						M5 x 16	05.041.331.9	1 set
						M6 x 10	05.041.332.9	1 set
						M6 x 16	05.041.333.9	1 set



MEC20141

Countersunk Screw + Rosette


- IEC DIN EN ISO 7047

Supply schedule
50 countersunk screws
50 rosettes

How supplied Flat-packed kit

W	Н	D	HU	d	L	Model	Order no.	UP
						M5 x 12	05.041.203.9	1 set
						M5 x 16	05.041.290.9	1 set

For decades now **Emerson Network Power** has been a recognized global leader in the business-critical systems segment. The most successful companies in the world build on Knürr's solutions, technologies and support **services**.



Integrated solutions. Integrated benefits.

With **Emerson Network Power** you can have all the benefits of a fully integrated and ready-to-use solution together with Knürr and the other business portfolios of this Emerson Division.

With us you get all products and services from one single source! You can be 100% assured that all components work in perfect harmony with one another. Test procedures, checks and certifications underscore this claim – as prototyping does in large projects.

Reliability – Proven because high quality technologies that minimize business-critical failure points in industrial processes guarantee the greatest possible reliability of your systems.

You can rest assured that your infrastructure is in the best of hands.

- **Everything from one single source** One central partner for the provision, configuration, installation and support of your production processes and technologies. One call is all it takes and we will advise and support you directly via our competence centers around the world or on-site as you please.
- **Integration** From individual components through to complete solutions, our products and support services form one solid holistic system. All ready-to-use products that carry our name are configured for optimum interaction.
- **Technical support** On-site support and factory-side assistance provided by application technicians and first-class engineers are offered as required. In terms of numbers alone, Emerson Network Power has the world's strongest team of customer service specialists, trained to perfection directly in the factory. These people have the knowledge and skills to guarantee the highest possible availability, and in emergencies they will ensure the fastest possible recovery. Perfect organization reveals local strengths!
- Flexible configuration options Your requirements change continuously. Our products and technologies can be adjusted so flexibly and provide you with a cost-effective option for supporting synchronized growth with a promising future.
- **Energy efficiency** This has always been one of our obligations towards our customers, which is why we provide especially energy-efficient solutions that set new standards. In the end result we contribute to your infrastructure being able to effortlessly stay abreast of current and future innovation requirements.



Headquarters Arnstorf, Germany



Münchsdorf, Germany



Lommatzsch, Germany



Volyné, Czech Republic



Fällanden, Switzerland



St. Ives, England



Every product that we provide has been tried, tested and proven by us; certification in acc. with ISO 14001.



Knürr system solutions in the world of information and network technology are part of an adaptive architecture from Emerson Network Power, which flexibly adapts to changes concerning security, high-density and all associated capacities. Companies are provided sustainable and long-term benefits from the high IT availability, operative flexibility and impressive reduction in investment and operating costs.

The Knürr Technical Furniture business unit develops, produces and distributes technical workstation systems for control consoles, operation control centers and electronics labs, as well as mobile equipment carriers for the automotive and medical technology industries.

Knürr AG is recognized around the world as one of the leading developers, manufacturers and distributors of rack and enclosure platforms in the indoor and outdoor area, including all relevant active/passive components in 19" construction and the technologies associated with it. Knürr is part of Emerson Network Power.

Knürr is certified in accordance with EN ISO 9001 and EN ISO 14001, and its quality management continuously guarantees the highest standards in all areas of the company.

Embedded Power

Knürr AG Global Headquarters

Mariakirchener Straße 38 94424 Arnstorf • Germany Tel. +49 (0) 87 23 / 27 - 0 info@knuerr.com

Knürr Technical Furniture GmbH **Business Unit**

Hauptstraße 35 Fax +49 (0) 87 23 / 28 - 138

Local contacts, please visit: www.technical-furniture.com

While every precaution has been taken to ensure accuracy and completeness in this literature, Knürr AG assumes no responsibility, and disclaims all liability for damage resulting from use of this information or for any errors or omissions.

©2010 Knürr AG. All rights reserved throughout the world Specifications subject to change without notice.

All names referred to are trademarks or registered trademarks of their respective owners.

®Knürr and the Knürr logo are registered trademarks

Emerson Network Power

The global leader in enabling business-critical continuity

AC Power Systems

DC Power Systems

Connectivity Integrated Cabinet Solutions Outside Plant Power Switching & Controls Precision Cooling Services

EmersonNetworkPower.com

Site Monitoring

Surge & Signal Protection

Rack & Enclosure Systems

Knürr logo, Emerson Network Power and the Emerson Network Power logo are trademarks and service marks of Emerson Electric Co. ©2010 Emerson Electric Co.