# \_\_\_\_\_\_ Knürr CiCon®

Modular consoles for every room conzept plan-friendly, economical und ergonomic









# Knürr CiCon<sup>®</sup> The Circular Console

With momentum into a new, modern, current requirements-oriented spatial concept: On the basis of just **three basic modules,** Knürr the CiCon® offers a perfected room layout.







# The Knürr CiCon® is

- ... planning-friendly because of its transparent number of structural elements
- ... flexible with future rearrangements through its modular design
- ... economical and costs-transparent through clearly defined modules
- ... ergonomically perfected through its optimum "see and reach" area

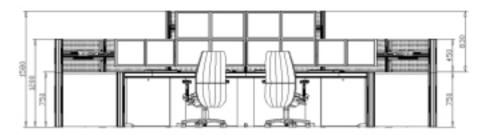
Arranged as standard individual module or as part of an "environment", the Knürr CiCon® creates the optimum preconditions for a perfect process flow, in a control/monitoring centre, for example.

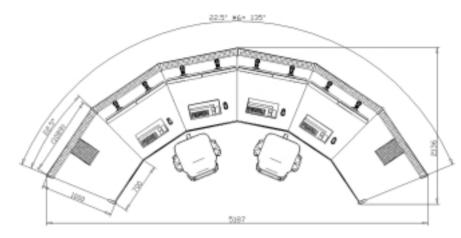






# Knürr CiCon® Strong points





CIC20059

# Ergonomics

The circular arrangement of the modules provides an optimum "see and reach" area. A workstation that is ergonomically set up with Knürr CiCon® counteracts tension in the head and neck muscles.

A comfortable, ergonomic sitting position requires sufficient leg space. Knürr CiCon® modules guarantee leg space with full stability.



1 ELI20022



2 CIC20057

# Continuous worktop surfaces In the link-up area the connector elements are hidden in the worktop, consequently providing a continuous worktop area.

# Monitor integration

Quick and easy installation of TFT monitors; all trade-standard sizes in one or two levels.

Flexible mounting of flat screen monitors using multifunctional rails.



3 CIC20060



3 CIC20031

# Knürr CiCon® Starke Argumente

4 Flexible equipment access
Knürr CiCon® enables easy installation through removable front and rear covers. It can also be "locked up" on request. The technical pedestal (D: 320 mm) offers the option of integrating computers, 19" elements and mounting panels

for non-standard components.

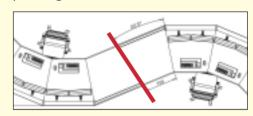
# Cable routing

Separate horizontal and vertical cable routing with cable basket trays and cable routing rings simplifies the cabling in the Knürr CiCon® modules. Easy and dust-protected cable entry with brush strips over the entire desk width.

# Note:

A special connecting element is required with S-shape configurations and configurations running in opposing directions.

**Get in touch with us** – We provide expert support with every kind of planning.







4 CIC20053








5 CIC20055





6 CIC20031





CIC20043



CIC20044



CIC20045

# **Knürr CiCon® Module 1** 22.5°

- Work level with full-cover worktop
- Knürr CiCon frame with integrated front and rear panel mounting
- Technical pedestal accessible from front and rear
- Cable routing possible from above in the cable duct across the entire desk width
- Dust protection in the cable routing area with brush strip
- The technical pedestal is open on the side with link-up for horizontal cabling
- Full front and rear cover can be removed from the technical pedestal
- Technical bottom cover with cable entry, diameter 80 mm
- Technical bottom cover prepared for 19" frame mounting
- With side panels
- Prepared for fitting a socket strip

# Load rating 1500 N (static surface load)

# Standards

- DIN 68761 for worktop
- EN 438 HGS class for coating material

# Material / Finish

- Desk legs, extruded aluminium, powdercoated texture
- Worktop: three layer particle board, FP/Y E1 version, fire protection class B2
- Worktop coating: high pressure plastic laminate
- Side panels, front and rear covers: three layer particle board, FP/Y E1 version, directly coated, fire protection class B2
- CiCon desk frame: sheet steel, zinc passivated
- Technical bottom cover, powder-coated texture

# Colour

- Legs: RAL 5008 grey blue
- Worktop, side panel, front and rear covers: light-grey
- Technical bottom cover, RAL 9011 graphite black

# Supply schedule

- 1 CiCon work level with brush strip
- 1 CiCon desk frame
- front cover
- 1 rear cover
- 1 trim panel Knürr CiCon side panels
- 1 mounting instructions

Legs

Mounting material

# How supplied

Flat packed in modules

- Please order socket strips separately
- The "push-lock" of the front and rear covers can be optionally exchanged with a lock

W	H	D	Model	Order no.	UP
700	750	1000	Module 1, left	01.315.900.1	1 unit
700	750	1000	Module 1, centre	01.315.901.1	1 unit
700	750	1000	Module 1, right	01.315.902.1	1 unit



CIC20046



CIC20047



CIC20048

# Knürr CiCon® Module 2 22.5° Designed for 1 flat screen level

- Working level with full-cover worktop
- With perforated rear panel for 1 flat screen level
- Knürr CiCon frame with integrated front and rear panel mounting
- Technical pedestal accessible from front and rear
- Cable routing possible from above in the cable duct across the entire desk width
- Dust protection in the cable routing area with brush strip
- The technical pedestal is open on the side with link-up for horizontal cabling
- Full front and rear cover can be removed from the technical pedestal
- Technical bottom cover with cable entry, diameter 80 mm
- Technical bottom cover prepared for 19" frame mounting
- With side panels
- Prepared for fitting a socket strip

# Load rating

1500 N (static surface load)

# Standards

- DIN 68761 for worktop
- EN 438 HGS class for coating material

- Material / Finish
   Desk legs, extruded aluminium, powdercoated texture
  - Worktop: three layer particle board, FP/Y E1 version, fire protection class B2
  - Perforated rear panel, sheet steel, powder-coated texture
  - Worktop coating: high pressure plastic laminate
  - Knürr CiCon desk frame: sheet steel, zinc passivated
  - Side panels, front and rear covers: three layer particle board FP/Y
  - E1 version, directly coated, fire protection class B2
  - Technical bottom cover, powder-coated texture

# Colour

- Legs: RAL 5008 grey blue
- Worktop, side panel, front and rear covers: light-grey
- Technical bottom cover, RAL 9011 graphite black
- Perforated rear panel: RAL 7035 light-grey

# Supply schedule

- 1 Knürr CiCon work level with brush strip
- 1 Knürr CiCon desk frame front cover
- 1 rear cover
- 1 trim panel
- Knürr CiCon side panels
- 1 perforated rear panel for 1 flat screen level
- 1 mounting instructions
- Legs
- Mounting material

# How supplied

Flat packed in modules

- Please order socket strips separately
- The "push-lock" of the front and rear covers can be optionally exchanged with a lock

W	Н	D	Model	Order no.	UP
700	750	1000	Module 2, left	01.315.903.1	1 unit
700	750	1000	Module 2, centre	01.315.904.1	1 unit
700	750	1000	Module 2, right	01.315.905.1	1 unit



CIC20049



CIC20050



CIC20051

# Knürr CiCon® Module 3 22.5° Designed for 2 flat screen levels

- Work level with full-cover worktop
- With perforated rear panel for 2 flat screen levels
- Knürr CiCon frame with integrated front and rear panel mounting
- Technical pedestal accessible from front and rear
- Cable routing possible from above in the cable duct across the entire desk width
- Dust protection in the cable routing area with brush strip
- The technical pedestal is open on the side with link-up for horizontal cabling
- Full front and rear cover can be removed from the technical pedestal
- Technical bottom cover with cable entry, diameter 80 mm
- Technical bottom cover prepared for 19" frame mounting
- With side panels
- Prepared for fitting a socket strip

# Load rating

1500 N (static surface load)

# Standards

- DIN 68761 for worktop
- EN 438 HGS class for coating material

# Material / Finish

- Desk legs, extruded aluminium, powdercoated texture
- Worktop: three layer particle board, FP/Y E1 version, fire protection class B2
- Perforated rear panel, sheet steel, powdercoated texture
- Worktop coating: high pressure plastic laminate
- Knürr CiCon desk frame: sheet steel, zinc passivated
- Side panels, front and rear covers: three layer particle board, FP/Y E1 version, directly coated, fire protection class B2
- Technical bottom cover, powder-coated texture

# Colour

- Legs: RAL 5008 grey blue
- Worktop, side panel, front and rear covers: light-grey
- Technical bottom cover, RAL 9011 graphite black
- Perforated rear panel: RAL 7035 light-grey

# Supply schedule

- 1 Knürr CiCon work level with brush strip
- 1 Knürr CiCon desk frame front cover
- 1 rear cover
- 1 trim panel
  - Knürr CiCon side panels
- 1 perforated rear panel for 2 flat screen levels
- 1 mounting instructions Legs
- Mounting material

# How supplied Flat packed in modules


- Please order socket strips separately
- The "push-lock" of the front and rear covers can be optionally exchanged with a lock

W	Н	D	Model	Order no.	UP
700	750	1000	Module 3, left	01.315.906.1	1 unit
700	750	1000	Module 3, centre	01.315.907.1	1 unit
700	750	1000	Module 3, right	01.315.908.1	1 unit


# **Extension Elements**



CIC20011



CIC20012



CIC20013

# Knürr CiCon® Work Level 22.5° One-piece front and rear covers

- Work level with full-cover worktop
- Knürr CiCon frame with integrated front and rear panel mounting
- Technical pedestal accessible from front and rear
- Cable routing possible from above in the cable duct across the entire desk width
- Dust protection in the cable routing area with brush strip
- The technical pedestal is open on the side with link-up for horizontal cabling
- Full front and rear cover can be removed from the technical pedestal
- Technical bottom cover with cable entry, diameter 80 mm
- Technical bottom cover prepared for 19" frame mounting
- Prepared for fitting a socket strip

# Load rating 1500 N (static surface load)

# Standards

- DIN 68761 for worktop
- EN 438 class HGS for coating material
- DIN 16926 for high pressure laminate

# Material / Finish

- Worktop: three layer particle board, FP/Y E1 version, fire protection class B2
- Worktop coating: high pressure plastic laminate
- Knürr CiCon desk frame: sheet steel, zinc passivated
- Front and rear covers: three layer particle board, FP/Y E1 version, directly coated, fire protection class B2
- Technical bottom cover, powder-coated texture

# Colour

- Worktop, front and rear covers: light-grey
- Technical bottom cover, RAL 9011 graphite black

# Supply schedule

- 1 worktop with brush strip
- 1 Knürr CiCon desk frame
- 1 front cover
- 1 rear cover
- 1 trim panel
- 1 mounting instructions Mounting material

# How supplied

Flat packed in modules

- Please order socket strips separately
- The "push-lock" of the front and rear covers can be optionally exchanged with a lock

W	H	D	kg	Model	Order no.	UP
700	750	1000		Work level, left	01.315.052.1	1 unit
700	750	1000		Work level, right	01.315.053.1	1 unit
700	750	1000		Without extrusion cutout	01.315.051.1	1 unit



CIC20037

# Knürr CiCon® Work Level 22.5° One-piece front and rear covers

- Work level with full-cover worktop
- Knürr CiCon frame with integrated front and rear panel mounting
- Technical pedestal accessible from front and rear
- Cable routing possible from above in the cable duct across the entire desk width
- Dust protection in the cable routing area with brush strip
- The technical pedestal is open on the side with link-up for horizontal cabling
- Full front and rear cover can be removed from the technical pedestal
- Technical bottom cover with cable entry, diameter 80 mm
- Technical bottom cover prepared for 19" frame mounting
- Prepared for fitting a socket strip

# Load rating

1500 N (static surface load)

# Standards

- DIN 68761 for worktop
- EN 438 class HGS for coating material
- DIN 16926 for high pressure laminate

# Material / Finish

- Worktop: three layer particle board, FP/Y E1 version, fire protection class B2
- Worktop coating: high pressure plastic laminate
- Knürr CiCon desk frame: sheet steel. zinc passivated
- Front and rear covers: three layer particle board, FP/Y E1 version, directly coated, fire protection class B2
- Technical bottom cover, powder-coated texture

# Colour

- Worktop, front and rear covers: light-grey
- Technical bottom cover, RAL 9011 graphite black

**Supply schedule** 1 worktop with brush strip

1 Knürr CiCon desk frame

1 front cover

1 rear cover

1 mounting instructions


Mounting material

# How supplied

Flat packed in modules

- Please order socket strips separately
- The "push-lock" of the front and rear covers can be optionally exchanged with a lock
- Suitable for linking control console desks

W	Н	D	kg	Model	Order no.	UP
700	750	1000		2 Without extrusion cut-out	01.315.054.1	1 unit



CIC20016

# **Knürr CiCon® End Side Panel**

- Side panel for closing off for Knürr CiCon
- Material / Finish
  - Desk leg, extruded aluminium, powdercoated texture
  - Side panel, three layer particle board, FP/Y E1 version, directly coated, fire protection class B2
  - Retaining plate, sheet steel, powdercoated texture

# Colour

- Desk leg and retaining plate: RAL 5008 grey blue
- Side panel: light-grey

# Supply schedule

2 desk legs with connection components 1 side panel

1 side panel retaining plate

# How supplied Pre-assembled

W	Н	D	kg	Model	Order no.	UP
	750	1000		_	01.315.000.1	1 unit



CIC20010

# Knürr CiCon® Link-Up Side Panel

- Side panel for linking up for Knürr CiCon
- Material / Finish
  - Desk leg, extruded aluminium, powdercoated texture
  - Foot stabilizer, support and double trim panel, powder-coated texture
- Colour
  - Desk leg and foot stabilizer: RAL 5008 grey blue
  - Support and double trim panel, RAL 7035, light-grey

Sup	nlv	sch	ed	ul	6
Jup	PIY	SCI	icu	uı	C

1 desk leg and 1 link-up adapter

1 foot stabilizer

1 support


1 double trim panel

Assembly material

How supplied

Individual parts pre-assembled





CIC20017

CIC20018

# **Knürr CiCon® Perforated Rear Panel**

- Perforated rear panel suitable for Knürr CiCon 22.5°
- Privacy screen for monitors and monitor cables
- Retaining extrusions are set up and connected on existing control console

# Material / Finish

- Perforated rear panel, sheet steel, powder-coated texture
- Retaining extrusion, extruded aluminium, powder-coated texture

# Coloui

- Perforated rear panel, RAL 7035 light-grey
- Retaining extrusion, RAL 5008 grey blue

# Supply schedule

1 perforated rear panel Retaining extrusions incl. mounting material

# How supplied

Preassembled modules

H D	Retaining extrusions	Model	Order no.	UP
830	2 units	2 retaining extrusions	01.315.724.1	1 unit
830	1 unit	1 retaining extrusion	01.315.725.1	1 unit
450	2 units	2 retaining extrusions	01.315.726.1	1 unit
450	1 unit	1 retaining extrusion	01.315.727.1	1 unit



CIC20014

# **Knürr CiCon® Functional Rails**

- Suitable for Knürr CiCon 22.5° product line

# Material / Finish

- Extruded aluminium extrusion, powder-coated, smooth, RAL 9006, white aluminium

# Supply schedule

2 functional rails 2 mounting panels Product-specific mounting material

How supplied
Flat-packed kit

For adapting flat screen holders

L	Н	D	HU/U h	d	kg	Model	Order no.	UP
1046	111						01.315.078.9	1 unit

# Flat Screen Holder, Hinged Arm

- Flat screen holder for mounting flat screens with the 75 and 100 mm VESA mounting

# Variants

CIC20031

CIC20033

- Short, type D
- Centre, type, E
- Long, type F
- Two-joint, type G

# Material / Finish

Adapter: sheet steel, powdered, smooth RAL 9006, white aluminium Flat screen holder, 9006, white aluminium

# Supply schedule

1 flat screen holder, complete

# Supply schedule

Flat-packed kit

# Note

Please note! Two identical functional rails are required for mounting flat screen holders.

Adaption on the vertical extrusion of Dacobas units.

01.316.214.9. For flat screens with a weight of up to 12 kg.

W	H	D	Model	Order no.	UP
			Short, type D	01.316.210.9	1 unit
			Centre, type E	01.316.211.9	1 unit
			Long, type F	01.316.212.9	1 unit
			Two-joint, type G	01.316.213.9	1 unit



Type D



CIC20032 Type E



Type F



Type G



CIC20015

# Knürr CiCon® Cabling System

- Cabling system suitable for Knürr CiCon 22.5° technical pedestal
- Separate cable routing for data and network lines
- Horizontal and vertical cable management
- Cable routing rings in open version, no threading

# Material / Finish


- Cable basket tray: steel, coated
- Adapter, sheet steel, powder-coated texture, RAL 7035, light-grey
- Cable routing rings, plastic, grey

# Supply schedule

2 basket trays, suitable for Knürr CiCon 2 adapters for basket tray mounting 5 cable routing rings Assembly material

How supplied Flat-packed kit

L	d	kg	Model	Order no.	UP
1014				01.315.089.9	1 unit



CIC20053

# Knürr CiCon 19" Rack

- 19" rack for mounting 19" components and mounting panels
- Mounting on the CiCon technical pedestal
- Equipment can be set at any level on the 19" extrusion with spring nuts

# Material / Finish

- 19" adapter panel and rack cover, sheet steel, powder-coated texture, RAL 9011 graphite black
- 19" extrusions, extruded aluminium, polished

Sup	nlv	sch	edul	e
Jup	PIY	3611	cuui	·

- 1 adapter panel
- 1 rack cover
- 2 19" extrusions 4 threaded inserts
- How supplied Flat packed kit

W	Н	D	HU	Model	Order no.	UP
493			12		01.315.060.9	1 unit



CIC20038



CIC20020 CIC20021

# Cirrus - Lamp®

# Technical data

- Compact fluorescent tube, 18 watt
- Coated parabolic grid in luminaire head prevents direct or reflected glare
- Supply voltage: 100/120/230 V; 50/60 Hz
- Electronic series reactor in the liminaire head
- Joints, spring relieved
- Luminaire head made of impact-resistant plastic

# Dimensions

- Lamp body: 300x148x59 mm
- Column 420 mm
- Arm 385 mm
- Mains cable: 2.7 m, Euro plug

# Colour

Final digit of order number .9:

- Rods/bars: RAL 9005 black
- Lamp body: RAL 9005 black

# Supply schedule

1 workstation lamp

1 universal mounting adapter

# Note

Adapter set for mounting lamp 00.351.031.7

Lamp adapter for mounting on functional rail 01.316.225.9

Lamp adapter for mounting on the vertical extrusion 01.300.961.1

W H D Model Order no. UP

00.350.153.x 1 unit



CIC20041

# Control Station Chair, Mr. 24

- Seat and back support upholstery generously dimensioned for high sitting comfort
- Integrated lumbar support height and depth adjustment via ergonomically well situated operating elements on the rear side of the
- Basically with slide seat with sitting depth settina
- Headrest in leather, chromium-plated support
- Seat and backrest move in complete synchrony with the body
- Adaption to different user weights enables individual spring force setting
- Backrest inclination, practically continuous
- Constant back support, including with far reclined working position
- Vision height setting protected against dirt by sleeve packet
- Extremely robust armrests for 24-hour use
- Soft castors for hard floors
- GS tested
- British Standard
- Technical data
  - Sitting depth setting from 400 to 460 mm
  - Backrest width and height, 470 x 600 mm

- Seat width and depth, 470 x 400 mm
- Headrest adjustment, 50 mm
- Headrest width and height, 360 x 150 mm
- Similar mechanism dimensioned for a body weight of up to 200 kg
- Backrest inclination up to 32
- Sitting height setting from 420 to 515 mm
- Armrest height setting from 190 to 300 mm
- Armrest width setting, 2 x 50 mm
- Armrest depth setting, 80 mm

# Material

Cover: Tec wear and tear-proof cover material

# Colour

Fabric: black Castors, five-feet: polished

# Supply schedule

1 Control Station Chair

# How supplied

Assembled

# Note

Hard castors can be ordered for soft floors.

D Order no. 00.350.073.9 1 unit



CIC20030

# Recaro Guard L Control Station Chair - 24-Hour Chair

- Tilt and height adjustable headrest for relaxed working
- Twin air chamber/pelvic support
- High durability materials, both with the frame structure and with the covering materials (meets highly demanding requirements, as based on car seat designs) - Armrests can be folded up and tilt adjusted
- Tested for the most extreme load rating
- Backrest inclination can be adjusted with hand wheel operated on both sides
- Extremely comfortable sitting provided by tightly structured upholstery
- High load rating mechanism with cantilever function
- Individual weight adjustment option, (approx. 60 - 130 kg)
- Extra-strong gas spring for height adjustment
- Well-dimensioned base for standing stability (external diameter, 720 mm)
- Adjustable thigh support
- Soft castors for hard floors
- GS tested
- British Standard

# Technical data

- Backrest width and height, 432 x 658 mm

- Seat width and depth, 427 x 430 mm
- Width and length of the armrests, 74 x 324 mm
- Headrest height adjustment range,  $0 - 80 \, mm$
- Headrest angle adjustment,  $0 - 35^{\circ}$

# Material

Cover: leather cover fabric

# Colour

Lether and fabric: black Castors, five-feet : polished

# Supply schedule

1 Recaro Guard Control Station Chair 1 protective cover for headrest

# How supplied

Assembled

Hard castors can be ordered for soft floors.

W	Н	D	Model Order no.	UP
			00.350.072.1	1 unit

# Protective Cover for Headrest, 24-Hour Control Station Chair

- Protective cover for 24-hour control station chair headrest
- Protective cover fitted with Velcro fastener on the headrest
- Material
  Bubble crepe (washable)

Colour Grey

Note

With multi-shift operation, exchangeable covers are stipulated in the provisions of some authorities!

Model	Order no.	UP
for Recaro Guard L 24	00.350.071.1	1 unit
for mr. 24	00.350.075.1	1 unit


# Organiser Shelves Compatible with functional rails

Material / Finish
Sheet steel, powdered texture,
RAL 9006 white aluminium

How supplied Flat-packed kit

Supply schedule
1 organiser accessory


W	Н	D		Model	Order no.	UP
			1	Tray shelf, DIN A4	04.300.400.9	1 unit
			2	Notepad box with block	04.303.103.9	1 unit
			3	Tray shelve, DIN A3	04.300.401.9	1 unit
			4	Console, 430 mm	04.303.106.9	1 unit
			5	CD holder	04.300.402.9	1 unit
			6	Standing holder, DIN A4	04.303.110.9	1 unit
				Console 8430 mm	04.303.107.9	1 unit








DAC20089




DAC00600



DAC20091



DAC20083



DAC20090



CIC20028

CIC20029

MOB00219



ELI00270

# **Mobile Drawer Unit**

- Bonded main unit
- All telescopic slides enclosed
- Drawer catch
- Central locking system with exchangeable cylinder
- 1 key as stability key

# Material / Finish

- Main unit and top cover: three layer particle board, FP/Y E1 version, directly coated, fire protection class B2
- Drawer trim and drawer handle: plastic (PS)
- Drawer tray: sheet steel in black
- Castor diameter, 37 mm

# Load rating

- 400 N per twin swivel castor

# Standards

- Main unit and top cover, DIN 68765
- EN 438 for high pressure plastic laminate

W	H	D	CRS	OU	ESD	Order no.	UP
435	561	600		1-3-3-3		00.320.500.x	1 unit
435	561	600		1-3-6		00.320.501.x	1 unit
435	561	800		1-3-3-3		00.320.502.x	1 unit
435	561	800		1-3-6		00.320.503.x	1 unit

Colour

in light-grey

Supply schedule

How supplied

Assembled

Final digit of order number .1: - Main unit and front trim panel, handle

1 mobile drawer unit, 10 OU

# **Inclined Shelves**

- For clear and transparent storage of forms and papers in drawers
- With 600 depth, up to 5 sections
- With 800 depth, up to 7 sections

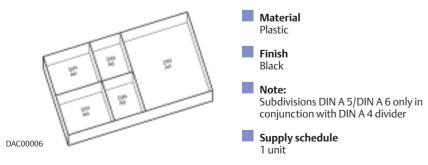
Material Plastic Colour

Black, not ESD

Supply schedule
1 tray section

Model	Order no.	UP
	00.320.539.9	1 unit

# **Subdivider for Drawers**



Model	Order no.	UP
DIN A 4	00.320.538.9	1 unit
DIN A 5	00.320.537.9	1 unit
DIN A 6	00.320.536.9	1 unit



CIC20022

# **Wall-Standing Cabinet With Double Doors**

- Bonded wooden main unit
- Can be adjusted with 4 levelling screws, with
- All cabinets can be locked with olive-shaped handle and cylinder lock
- Without plinth and levelling screws with stackable cabinets

# Colour

Final digit of order number 0.2:

- Main unit and doors: light-grey
- Shelf: RAL 7035 light-grey
- Final digit of order number .5: - Main unit and shelves:
- RAL 7021 dark-grey
- Doors: beech finish

W	Н	D	FH	Model	Order no.	UP
800	772	430	2	With plinth	00.320.001.x	1 unit
800	1352	430	3	With plinth	00.320.002.x	1 unit
800	1292	430	3	Stackable cabinet	00.320.026.x	1 unit
800	1484	430	4	With plinth	00.320.003.x	1 unit
800	2064	430	5	With plinth	00.320.004.x	1 unit
1200	772	430	2	With plinth	00.320.005.x	1 unit
1200	1352	430	3	With plinth	00.320.006.x	1 unit
1200	1292	430	3	Stackable cabinet	00.320.028.x	1 unit
1200	1484	430	4	With plinth	00.320.007.x	1 unit
1200	2064	430	5	With plinth	00.320.008.x	1 unit



CIC20023

# **Wall-Standing Cabinet With Sliding Doors**

- Bonded wooden main unit
- Height adjustable with 4 levelling screws
- All cabinets can be locked with cylinder lock
- With a centre panel



Final digit of order number 0.2:

- Main unit and sliding doors: light-grey Shelves: RAL 7035 light-grey
- Final digit of order number .5:
- Main unit and shelves: RAL 7021 dark-grey
- Sliding door: beech finish

W	Н	D	FH	Model	Order no.	UP
1200	772	430	2	With plinth	00.320.051.x	1 unit
1200	712	430	2	Stackable cabinet	00.320.061.x	1 unit
1200	1352	430	3	With plinth	00.320.052.x	1 unit
1200	1292	430	3	Stackable cabinet	00.320.062.x	1 unit



CIC20024

# **Pedestal Cabinet in Worktop Height**

- With integrated, ergonomic postformed top
- Bonded wooden main unit
- All 4 levelling screws adjustable
- All cabinets can be locked with cylinder lock
- With a centre panel
- Optionally with/without plinth

# Variants

Type 1

- With plinth

Type 2

- Without plinth

# Colour

Final digit of order number .2:

- Main unit, sliding doors and postformed top: light-grey - Shelves: RAL 7035 light-grey

Final digit of order number 0.5:

- Main unit and shelves:
- RAL 7021 dark-grey
- Postformed top and sliding doors: beech

	W	Н	D	FH	Model	Order no.	UP
Ī	1200	780	430	2	With plinth	00.320.071.x	1 unit
	1200	720	430	2	Without plinth	00.320.057.x	1 unit



# **Lockable Compartments Cabinet**

- Bonded wooden main unit
- Can be adjusted with 4 levelling screws, with
- All compartments can be individually locked with cylinder lock

# Material / Finish

Main unit, doors, side panels, bottom covers and rear panels: three-layer particle board, FP/Y E1 version, directly coated, fire protection class B2

Main unit, doors, side panels, bottom covers and rear panels: light-grey

# Standards

DIN 68761 for main unit EN 438 for coating material

# Supply schedule

1 lockable compartments cabinet, individually locking

W	Н	D	FH	Model	Order no.	UP
1200	2064	430			00.320.009.2	1 unit

CIC20039



CIC20025

# **Wall-Standing Shelf Unit**

- Bonded wooden main unit
- Can be adjusted with 4 levelling screws, with
- With plinth and adjustable feet
- Without plinth and levelling screws as stackable cabinet

# Colour

Final digit of order number 0.1:

- Main unit: light-grey
- Shelf: RAL 7035 light-grey

W	Н	D	FH	Model	Order no.	UP
800	712	430	2	Stackable cabinet	00.320.225.1	1 unit
800	1352	430	3	With plinth	00.320.202.1	1 unit
800	1292	430	3	Stackable cabinet	00.320.226.1	1 unit
800	1484	430	4	With plinth	00.320.203.1	1 unit
800	2064	430	5	With plinth	00.320.204.1	1 unit
1200	772	430	2	With plinth	00.320.205.1	1 unit
1200	712	430	2	Stackable cabinet	00.320.227.1	1 unit
1200	1352	430	3	With plinth	00.320.206.1	1 unit
1200	1292	430	3	Stackable cabinet	00.320.228.1	1 unit
1200	1484	430	4	With plinth	00.320.207.1	1 unit
1200	2064	430	5	With plinth	00.320.208.1	1 unit



CIC20026

# **Shelf Unit** At worktop height with postformed top

- With integrated, ergonomic postformed top
- Bonded wooden main unit
- Can be adjusted with 4 levelling screws,
- Without plinth and without levelling screws

# Variants

Type 1

- With plinth

Type 2

Colour

Final digit of order number .1: - Main unit and postformed top: light-grey - Shelf: RAL 7035 light-grey

· Without plinth

W	Н	D	FH	Model	Order no.	UP
800	780	430	2	With plinth	00.320.231.1	1 unit
800	720	430	2	Without plinth	00.320.241.1	1 unit
1200	780	430		With plinth	00.320.235.1	1 unit
1200	720	430		Without plinth	00.320.245.1	1 unit



CIC20035

# Standing Desk, Octagonal

- Standing console: perfect for discussions with several people on-site
- Octagonal with storage options for folders and equipment
- Bonded main unit

# Material / Finish

Worktop, main unit and shelves - three-layer particle board, FP/Y. E1 version, directly coated, fire protection class B2

Standards
EN 438 class for coating material

W	Н	D	Model	Order no.	UP
1295	1150	1295		01.315.722.1	1 unit

Colour

light-grey

Supply schedule

**How supplied** 

Assembled

1 standing console

Worktop, main unit and shelves:



CIC20036

# Printer Stand, Open Model

- Open model
- Worktop with removeable parts for exact setting of printer types
- Integrated paper guide
- With insert panels for printer adjustment
- With fixed paper storage shelf
- With removeable front panel below for access to the cable space
- Removable rear panel
- Cable entry, top and side

# Standards

DIN 68761 for worktop EN 438 class for coating material

# Material / Finish

Main unit, insert panels, rear panel and worktop: three layer particle board, FP/Y E1 version, directly coated, fire protection class B2

# Colour

Main unit, insert panels, rear panel and worktop, RAL 7035 light-grey

# Supply schedule

1 printer stand

# How supplied Assembled

W	Н	D	Model	Order no.	UP
570	750	785		01.311.324.1	1 unit

Knürr system solutions in the world of information and network technology are part of an adaptive architecture from Emerson Network Power, which flexibly adapts to changes concerning security, high-density and all associated capacities. Companies are provided sustainable and long-term benefits from the high IT availability, operative flexibility and impressive reduction in investment and operating costs.

The Knürr Technical Furniture business unit develops, produces and distributes technical workstation systems for control consoles, operation control centers and electronics labs, as well as mobile equipment carriers for the automotive and medical technology industries.

Knürr AG is recognized around the world as one of the leading developers, manufacturers and distributors of rack and enclosure platforms in the indoor and outdoor area, including all relevant active/passive components in 19" construction and the technologies associated with it. Knürr is part of Emerson Network Power.

Knürr is certified in accordance with EN ISO 9001 and EN ISO 14001 and its quality management continuously guarantees the highest standards in all areas of the company.

# Knürr AG **Global Headquarters**

Mariakirchener Straße 38 94424 Arnstorf • Germany Tel. +49 (0) 87 23 / 27 - 0 Fax +49 (0) 87 23 / 27 - 154 info@knuerr.com

# Knürr Technical Furniture GmbH **Business Unit**

www.technical-furniture.com

While every precaution has been taken to ensure accuracy and completeness in this literature. Knürr AG assumes no responsibility, and disclaims all liability for damage resulting from use of this information or for any errors or omissions.

©2008 Knürr AG. All rights reserved throughout the world. Specifications subject to change without notice.

All names referred to are trademarks or registered trademarks of their respective owners.

# **Emerson Network Power**

The global leader in enabling business-critical continuity

AC Power Systems Embedded Power

Power Switching & Controls

Site Monitoring

Connectivity Integrated Cabinet Solutions

Precision Cooling

Surge & Signal Protection

Rack & Enclosure Systems

EmersonNetworkPower.com

DC Power Systems Outside Plant

Services

Knürr logo, Emerson Network Power and the Emerson Network Power logo are trademarks and service marks of Emerson Electric Co. © 2008 Emerson Electric Co.